2001 Report on Institutions for the Aged or Infirm

Li censed by

Division of Health Facilities Licensure and Certification

August 2002

2001

Annual Report on

Institutions for the Aged or Infirm

Li censed by

Mississippi State Department of Health P. O. Box 1700 Jackson, Mississippi 39216

Published August 2002

Health Facilities Licensure and Certification Vanessa Phipps, Chief

and

Public Health Statistics Judy Moulder, Director

Preface	······
Map I:	Distribution of Nursing Facilities by County as of December 31, 20011
Table I:	Nursing Facility Bed Count, Patient Census, Patients Served, and New Admissions as of December 31, 20012
Table II:	Nursing Facility Ownership and Percentage Distribution by Number of Nursing Homes and Licensed Beds as of December 31, 2001
Table III:	Nursing Facility Employees and Percentage Distribution by Title and Whether Full-Time or Part-Time as of December 31, 20014
Table IV:	Licensed Bed Capacity and Beds Set Up and Staffed for Nursing Facilities as of December 31, 20015
Table V:	2001 Nursing Facility Licensed Beds, Occupancy Rates and Average Daily Census
Table VI:	Nursing Facility Bed Count by County and Type of Accommodation as of December 31, 200119
Table VII:	Nursing Facility Bed Count and Percentage Distribution by Type of Accommodation as of December 31, 200121
Table VIII:	Nursing Facilities by Bed Size as of December 31, 200121
Map II:	Distribution of Nursing Facilities by Bed Size and County as of December 31, 200122
Table IX:	Nursing Facilities by Bed Size and County as of December 31, 200123
Table X:	Patients Served During 2001 in Nursing Facilities by Age Group and sex25
Table XI:	Number of Nursing Facility Patients by Sex in 2001
Table XII:	Ambulation Status of Patients in Nursing Facilities as of December 31, 2001 and Total Days of Patient Care During 2001
Table XIII:	2001 Nursing Facility Admissions27

Table XIV:	2001 Nursing Facility Admissions by Fee Source27
Table XV:	Destination of Patients Discharged from Nursing Facilities During 2001
Table XVI:	2001 Selected Nursing Facility Data by County29
Map III:	Distribution of ICF/MRs by County as of December 31, 2001
Table XVII:	ICF/MR Bed Count, Patient Census, Patients Served, and New Admissions as of December 31, 200132
Table XVIII:	ICF/MR Ownership and Percentage Distribution by Number of Nursing Homes and Licensed Beds as of December 31, 2001
Table XIX	ICF/MR Employees and Percentage Distribution by Title and Whether Full-Time or Part-Time as of December 31, 2001
Table XX:	Licensed Bed Capacity and Beds Set Up and Staffed for ICF/MRs as of December 31, 2001
Table XXI:	2001 ICF/MR Licensed Beds, Occupancy Rates and Average Daily Census
Table XXII:	ICF/MR Bed Count by County and Type of Accommodation as of December 31, 2001
Table XXIII:	ICF/MR Bed Count and Percentage Distribution by Type of Accommodation as of December 31, 200137
Map IV:	Distribution of ICF/MRs by Bed Size and County as of December 31, 2001
Table XXIV:	ICF/MRs by Bed Size as of December 31, 2001
Table XXV:	ICF/MRs by Bed Size and County as of December 31, 2001
Table XXVI:	ICF/MR Patients Served During 2001 by Age Group and Sex
Table XXVII:	Number of ICF/MR Patients by Sex in 200141
Table XXVIII:	Ambulation Status of ICF/MR patients as of December 31, 2001 and Total Days of Patient Care During 2001
Table XXIX:	2001 I CF/MR Admissions
Table XXX:	2001 ICF/MR Admissions by Fee Source

Table XXXI:	Destination of Patients Discharged from ICF/MRs During 2001
Table XXXII:	Selected ICF/MR Data by County43
Map V:	Distribution of Psychiatric Residential Treatment Facilities by County as of December 31, 200144
Table XXXIII:	Psychiatric Residential Treatment Facility Bed Count, Patient Census, Patients Served, and New Admissions as of December 31, 2001
Table XXXIV:	Psychiatric Residential Treatment Facility Ownership and Percentage Distribution by Number of Nursing Homes and Licensed Beds as December 31, 200146
Tabl e XXXV:	Psychiatric Residential Treatment Facility Employees and Percentage Distribution by Title and Whether Full-Time or Part-Time as of December 31, 200147
Table XXXVI:	Licensed Bed Capacity and Beds Set Up and Staffed for Psychiatric Residential Treatment Facilities as of December 31, 2001
Table XXXVII:	2001 Psychiatric Residential Treatment Facilities Licensed Beds, Occupancy Rates and Average Daily Census
Table XXXVIII:	Psychiatric Residential Treatment Facility Bed Count by County and Type of Accommodation as of December 31, 2001
Table XXXIX:	Psychiatric Residential Treatment Facilities by Bed Size as of December 31, 2001
Table XL:	Patients Served During 2001 in Psychiatric Residential Treatment Facilities by Age Group and Sex
Table XLI:	Number of Psychiatric Residential Treatment Facility Patients by Sex in 200151
Table XLII:	Ambulation Status of Patients in Residential Treatment Facility as of December 31, 2001 and Total Days of Patient Care During 200151
Table XLIII:	2001 Psychiatric Residential Treatment Facility Admissions
Table XLIV:	2001 Psychiatric Residential Treatment Facility Admissions by Fee Source

Table XLV:	Destination of Patients Discharged from Psychiatric Residential Treatment Facilities53
Table XLVI:	Selected Psychiatric Residential Treatment Facility Data by County53
Map VI:	Distribution of Personal Care Homes by County as of December 31, 200154
Table XLVII:	Personal Care Homes, Bed Count, Patient Census, Patients Served, and New Admissions as of December 31, 200155
Table XLVIII:	Personal Care Home Ownership and Percentage Distribution by Number of Personal Care Homes and Licensed Beds as of December 31, 200156
Table XLIX:	Personal Care Home Employees and Percentage Distribution by Title and Whether Full-Time or Part-Time as of December 31, 200157
Table L:	Licensed Bed Capacity and Beds Set Up and Staffed for Personal Care Homes as of December 31, 200158
Table LI:	2001 Personal Care Home Licensed Beds, Occupancy Rates and Average Daily Census
Table LII:	Personal Care Home Bed Count by County and Type of Accommodation as of December 31, 200171
Table LIII:	Personal Care Home Bed Count and Percentage Distribution by Type of Accommodation as of December 31, 200173
Table LIV:	Personal Care Homes by Bed Size as of December 31, 200173
Map VII:	Distribution of Personal Care Homes by Bed Size and County as of December 31, 200174
Table LV:	Personal Care Homes by Bed Size and County as of December 31, 200175
Table LVI:	Patients Served During 2001 in Personal Care Homes by Age Group and Sex77
Table LVII:	Number of Personal Care Home Patients by Sex in 2001
Table LVIII:	Ambulation Status of Patients in Personal Care Homes as of December 31, 2001 and Total Days of Patient Care During 2001

Table LIX:	2001 Personal Care Home Admissions
Table LX:	2001 Personal Care Home Admissions by Fee Source79
Table LXI:	Destination of Patients Discharged from Personal Care Homes During 2001
Table LXII:	Selected Personal Care Home Data
Appendi x A:	Questionnaire and Instructions
Appendi x B:	Table I for Years 1961 - 1997
Appendi x C:	Licensed and Certified Long-Term Care Facilities as of December 31, 2001103

Preface

Skilled Nursing Facilities

Overvi ew

One-hundred ninety-three licensed skilled nursing facilities, 13 intermediate care facilities for the mentally retarded, 4 psychiatric residential treatment facilities and 190 licensed personal care homes responded to the 2001 survey. The data in this report is based upon the information supplied by these respondents.

Ten nursing facilities changed names during the reporting period.

Old Name

New Name

Conva-Rest Hattiesburg Conva-Rest of Mendenhall Conva-Rest of Newton Conva-Rest of Petal Conva-Rest Warren Hall River Oaks Convalescent Center Kemper Community Nursing Facility Laurelwood Manor The Myrtles Health Care Facility Chateau Nursing & Rehab Center Bedford Care Ctr of Hattiesburg Bedford Care Ctr of Mendenhall Bedford Care Ctr of Newton Bedford Care Ctr of Petal Bedford Care Ctr Warren Hall Clarksdale Nursing Center Kemper Homeplace Nursing Center Laurel wood Comm Living Center Myrtles Nursing Center Shelby Nursing & Rehab Center

The following nursing facilities changed licensed bed capacity during the reporting period:

Bedford Care Center Warren Hall from 220 to 120 Benchmark Health Care from 119 to 128 Beverly Health Care Eupora from 109 to 119 Beverly Healthcare Southaven from 120 to 140 Beverly Healthcare Southwest from 130 to 140 Billdora Nursing Home from 73 to 77 Brandon Court from 60 to 100 Bruce Nursing Center from 31 to 35 Walter B. Crook Nursing Facility from 47 to 52 Forrest Hill Nursing Center from 79 to 87 Haven Hall Health Care Center from 73 to 81 Hotel Reed Nursing Center from 89 to 98 Jasper County Nursing Home from 108 to 110 Lexington Manor from 66 to 68 North Miss. Medical Center Baldwyn 99 to 107 Myrtles Nursing Center from 89 to 98 Shearer Richardson Memorial Nursing Home from 66 to 73 Tishomingo Community Living Center from 66 to 73 Willow Creek Retirement Center from 60 to 80 Woodland Village Nursing Center from 60 to 99

The following facilities were licensed during 2001.

Bedford Care Center Monroe Hall Copiah Living Center Landmark of DeSoto Vaiden Community Living Center

Brandon Living Center closed.

Between May 5 and August 1, 2001 Jaquith Nursing Home - Jaquith Inn decreased from 479 beds to 87 beds. The beds were moved to the following homes:

Jaquith Nursing Home Washington Inn 74 beds May 5, 2001 Jaquith Nursing Home Monroe Inn 88 beds May 21, 2001 Jaquith Nursing Home Jefferson Inn 86 beds June 4, 2001 Jaquith Nursing Home Adams Inn 59 beds June 25, 2001 Jaquith Nursing Home Madison Inn 85 beds August 1, 2001

For this report all Jaquith Nursing Homes were left together as one facility.

Map I shows that all but one county, Issaquena, has a nursing homes. This coverage represents 98.8% of all 82 Mississippi counties.

Since 1981, personal care home data has been shown and discussed separately to give a clearer picture of nursing care homes in Mississippi. Also, the classification of nursing homes was changed in 1981 making comparisons of data collected before and after 1981 difficult. Nursing home classifications changed again in 1989. Now nursing homes are either licensed as skilled nursing facilities, intermediate/care facilities for the mentally retarded, or psychiatric residential treatment facilities.

In order to more accurately reflect data for current and subsequent years, Table I for years 1961-1998 is a separate table found in Appendix B. There were 18,566 skilled nursing facility beds. This figure represents an increase of 405 beds from the previous year.

The total patient census on December 31, 2001, was 16,720. This represents a statewide skilled nursing facility occupancy rate of 89.1%. The patient count also represents an average of 86.6 patients per nursing home.

The total number of patients served during the year, 29,131, was an increase of 747 from 2000. New admissions to nursing homes increased by 834 patients.

Ownershi p

Table II shows that 140 or 72.5% of the nursing homes had proprietary ownership and accounted for 72.1% of all licensed nursing home beds. In contrast, nonprofit nursing homes accounted for 35 or 18.1% of all nursing homes and 15.8% of the licensed nursing home beds. The remaining 18 or 9.3% of nursing homes were publicly owned and leased with 12.2% of the licensed nursing home beds.

Empl oyees

Table III shows that 19,304 people were employed in Skilled Nursing Facilities in Mississippi in 2001. Full-time employees were 15,532 or 80.5% of this number while 3,772 or 19.5% were part-time employees. Nursing service employees including R.N.s, L.P.N.s, Aides, and Orderlies accounted for 12,507 or 64.8% of the total number of employees.

Beds

Table IV lists the 193 skilled nursing facilities in alphabetical order, showing that all but 90 of the 18,566 licensed nursing home beds are set up and staffed. County of location is also shown.

Table V shows a state skilled nursing facility occupancy rate of 89.1%, and an average daily census of 16,593.8. Occupancy rates are calculated on licensed beds, therefore occupancy rates calculated on beds set up and staffed would be higher.

Tables VI gives a breakdown by county of the number of licensed nursing home beds and the type of accommodation available by number of beds set up and staffed. The county having the most Skilled Nursing Facility beds was Hinds, with 1,559 beds licensed and 1,556 set up and staffed for use.

Table VII shows that there were 18,566 licensed nursing care beds in Mississippi, an increase of 405 beds over 2000. Semi-private rooms accounted for 14,498 or 78.1% of the beds set up and staffed; private rooms accounted for 2,487 or 13.4% and wards accounted for 1,491 or 8.0%.

Table VIII shows that 100 or 51.8% of all nursing care facilities had between 60 and 119 beds, 62 facilities or 32.1% had between 120-179 beds, 20 facilities or 10.4% had less than 60 beds, 9 or 4.7% had between 180 and 239, and two facilities had more than 240 beds.

Map II gives a pictorial view of the distribution of Skilled Nursing Facilities by bed size and county and Table IX shows the bed count groups by county.

Patient Characteristics

Table X shows that there were 29,131 patients served by the 193 nursing homes in Mississippi during 2001, for an average of 151 patients served per facility. There was an increase of 747 patients reported served in 2001 than 2000. There were 21,618 patients, age 75 years and older, accounting for 74.2% of all patients served. Females comprised 20,406 or 70.0% of the patients served during 2001.

Beginning and ending patient census by sex are shown in Table XI. On December 31, 2001 there were 16,720 patients in skilled nursing facilities.

Total patient days are shown in Table XII along with the ambulation status of nursing home patients. During 2001 nursing homes reported 6,039,511 patient days, a slight increase from 6,033,737 patient days reported in 2000. Approximately 44% skilled nursing facility patients were ambulant.

New Admissions

Table XIII indicates that 12,632 new patients were admitted in 2001, for an average of 65 new admissions per facility. New admissions increased by 834. Admissions from hospitals accounted for 8,660 or 68.6%; admissions from own or relatives home accounted for 1,906 or 15.1%; admissions from another nursing home accounted for 1,580 or 12% and the remaining 486 or 3.8% were admitted from other places.

Source of Payments

Table XIV reveals the fee sources for the 12,632 new admissions in 2001. The combined 10,663 Medicare and Medicaid funded patients were 84.4% of all fee sources. One thousand three hundred fifty-six or 10.7%, of admissions were self-pay. VA sponsored admissions were 245 or 1.9% of fee sources. Other sources of pay accounted for 2.9 percent of the total.

Discharges and Deaths

Table XV shows that live discharges accounted for 68.7% of patients discharged from nursing homes. The majority of these were to hospitals 44.0%, or homes 31.5%. Approximately 19% were transferred to another nursing facility, and the remaining 5% were discharged to other locations.

Table XVI displays total patient days, total admissions and total patients served by county for skilled nursing facilities.

Intermediate Care Facilities for the Mentally Retarded

Map III shows the location of the 13 ICF/MRs. Jones County has the most ICF/MRs with 4, followed by Simpson County with 2, Coahoma County, Harrison County, Lafayette County, Lincoln County, Madison County, Oktibbeha County and Rankin County with 1 each.

ICF/MR licensed beds increased from 2,611 in 2000 to 2,639 in 2001. Approximately 26% of ICF/MR beds are located in Jones County.

Hudspeth Regional Center increased their bed size from 375 to 395.

The total patient census on December 31, 2001, was 2,581. This represents an ICF-MR occupancy rate of 97.2%. The patient count also represents an average of 198.5 patients per facility.

The total number of patients served during the year, 2,930 was an increase of 49 from 2000.

Ownershi p

Table XVIII shows that 6 or 46.2% of the ICF/MRs were publicly owned and accounted for approximately 49% of all licensed ICF/MR beds. Proprietary ownership accounted for 6 or 46.2% of the homes. The remaining 395 beds were non-profit.

Empl oyees

Employees at ICF/MRs are depicted in Table XIX. In 2001 4,373 people were employed at ICF/MR facilities. Approximately 95% of the employees are full-time. Nursing service employees including R.N.s, L.P.N.s, Aides, and Orderlies accounted for 2,484 or 56.8% of the total number of employees.

Beds

Table XX lists the 13 nursing homes in alphabetical order, showing that all but 61 of the 2,639 licensed nursing home beds are set up and staffed. County of location is also shown.

Licensed beds, occupancy rates and average daily census are shown by county in Table XXI. Occupancy rates are calculated on licensed beds, therefore occupancy rates calculated on beds set up and staffed would be higher.

The state ICF-MR occupancy was 97.2% and the average daily census was 2,565.8.

Table XXII gives a breakdown by county of the number of licensed nursing home beds and the type of accommodation available by number of beds set up and staffed. The county having the most ICF/MR beds was Jones, with 687 beds licensed, followed by Lafayette County with 430 beds, Rankin County with 395, Simpson with 323 beds, Harrison with 260, Lincoln with 140 and Coahoma, Madison and Oktibbeha with 132 each.

Table XXIII shows that there were 2,639 licensed ICF/MR beds in Mississippi. Semi-private rooms accounted for 1,524 or 57.8% of the beds set up and staffed; wards accounted for 970 or 36.8%; and private rooms accounted for 84 or 3.2%.

Map IV gives a pictorial view of the distribution of ICF/MRs by bed size and county. Table XXIV shows that 7 or 53.8% of all nursing care facilities had between 120 and 179 beds, 4 facilities had more than 240 beds, 1 or 7.7% had between 180 and 239, and 1 had between 60-119. A county listing of licensed beds by type is depicted in Table XXV.

Patient Characteristics

Table XXVI shows that there were 2,930 patients served by the 13 ICF/MRs in Mississippi during 2001, for an average of 225 patients served per facility. There was a slight decrease of patients reported served in 2001 than 2000. Approximately 65% of ICF/MR patients were under 45 years of age, 26.8% were aged 45 to 64, and 8.9% were aged 65 and older. Males made up 56.7% of the ICF/MR population.

Beginning and ending patient census by sex are shown in Table XXVII. On December 31, 2000 there were 2,550 patients in ICF/MRs, and on December 31, 2001 there were 2,581 patients in ICF/MRs.

Total patient days by classification are shown in Table XXVIII along with the ambulation status of ICF/MR patients. During 2001 ICF/MRs reported 936,510 patient days, a slight increase from 925,759 patient days reported in 2000. Approximately 78% ICF/MR patients were ambulant.

New Admissions

Table XXIX indicates that 380 new patients were admitted in 2001, for an average of 29 new admissions per facility. New admissions increased by 13. Admissions from home or relatives home accounted for 227 or 59.7% of all new admissions, 13 or 3.4% were admitted from hospitals, 91 or 24.0% were admitted from other nursing homes. The remaining 49 admissions, 12.9%, were admitted from other places.

Source of Payments

Table XXX reveals the fee sources for the 380 new admissions in 2001. Approximately 84.2% were Medicaid admissions. The remaining 15.8% came from Medicare, patients and/or relatives and other sources.

Discharges and Deaths

Live discharges and deaths increased slightly from 2000 statistics. Total number of live discharges and deaths shown in Table XXXI. ICF/MR live discharges accounted for 88%. The majority of live discharges, 47.2%, were to homes, 6.5% were discharged to hospitals, 34.5% were transferred to another nursing home, and 11.7% were discharged to other places.

Table XXXII displays total patient days, total admissions and total patients served by county for ICF/MRs.

Psychiatric Residential Treatment Facilities

Map V shows the location of the 4 psychiatric residential treatment facilities. Diamond Grove Center closed during 2001.

Total patient census on December 31, 2001 was 165. This represents a decrease over 2000.

Ownershi p

Table XXXIV shows that 82.7% of the 173 beds were proprietary and 17.3% were nonprofit.

Empl oyees

Employees at psychiatric residential treatment facilities are depicted in Table XXXV. In 2001 458 people were employed, of which 68% were full-time. Nursing service employees including R.N.s, L.P.N.s, Aides and Orderlies accounted for 278 or 60.7% of the total number of employees.

Beds

Table XXXVI shows that all 173 licensed beds are set up and staffed.

Licensed beds, occupancy rates and average daily census are shown by county in Table XXXVII. The state psychiatric residential treatment facility occupancy rate was 95.9% and average daily census was 165.9.

Table XXXVIII gives a breakdown by county of the number of licensed psychiatric residential treatment facility beds and the type of accommodation available by number of beds set up and staffed.

Table XXXIX shows that there were 173 licensed psychiatric residential treatment facility beds in Mississippi. Semi-private rooms accounted for 84 or 48.6% of the beds set up and staffed, wards accounted for 76 or 43.9%.

Patient Characteristics

Table XL shows that there were 546 patients served by the 4 facilities. All but 10 patients were under 18.

Beginning and ending patient census by sex are shown in Table XLI. On December 31, 2000 there were 164 patients in psychiatric residential treatment facilities and on December 31, 2001 there were 165 patients.

Total patient days are shown in Table XLII along with ambulation status. There were 60,549 patient days reported in 2001 and all 165 patients were ambulant.

New Admissions

Of the 382 new patients admitted during 2001, 46.1% were admitted from hospitals, 36.1% were admitted from home, and the remaining 17.8% were admitted from other places.

Source of Payments

Table XLIV reveals that 341, 89.3%, new admissions during 2001 were admitted under Medicaid. The remaining 10.7% were admitted by other sources.

Discharges and Deaths

Of the 381 discharges, 56.7% returned home, 21.5% transferred to other places, and the remaining 21.8% were discharged to hospitals.

Table XLVI displays total patient days, total admissions and total patients served by county.

Personal Care Homes

County

One hundred ninety personal care homes responded to the survey, which represents an decrease of 13 over those responding in 2000. Map VI shows the distribution by county of licensed personal care homes. The following six personal care homes opened during 2001.

3	
Monroe	Pillars of Aberdeen
Noxubee	Brooksville Assisted Living Home
Stone	The Pines in Wiggins
Ti shomi ngo	Carrington House
	Southern Magnolia Estates II
Washi ngton	Greenville Residential Care Center

Personal Care Home

Myles Retirement Home for the Golden Age was relicensed.

The following six personal care homes changed names during 2001.

New Name	Old Name
Brandon Court Dogwood Plantation of Corinth Assisted Living	Brandon Living Center Dogwood of Corinth
Homeplace of Columbus	Dale's Homeplace of Columbus
Homeplace - The Arrington	The Arrington
Newell Personal Care Wesley Meadows Retirement Comm.	Best Quality Care Wesley Meadows PCH

The following 17 personal care homes changed licensed bed capacity during the reporting period.

200	00 Beds	2001 Beds
Atwood Personal Care Home #1	8	9
Benndale Personal Care Home	10	11
Beverly Eupora Personal Care	11	1
Beverly Healthcare Southwest Personal Care	20	10
Chapman Oaks	20	15
Dogwood Plantation #3	17	24
The Gardens at Ocean Springs	36	25
Gardens Suites Assisted Living	19	22
Golden Meadow Specialty Care	23	20
H.C. Watkins Memorial Hospital PCH	5	3
Haven Hall Personal Care Home	23	15
Hermitage Gardens of Oxford	60	66
Magnolia Bend Personal Care Home	23	18
Magnolia Place	21	15
New Dawn Retirement Center	7	8

	2000 Beds	2001 Beds
Newell Personal Care	18	16
Oakhill Personal Care Home	39	46
Pine View Health Care Center	4	3
Riverbirch Residence	24	15
Shady Oaks Personal Care Home Smith Manor	13	10
Southern Magnolia Estates	34	31
Total Care of Waynesboro	8	10
Windham House of Hattiesburg	39	37

The following 29 personal care homes closed or did not respond to the survey.

Cl arke Forrest George Harri son Hi nds	Magnolia Plantation Easy Living The Arlington Pine Meadow Alzheimer Special Care Silvercrest Adult Care Connecting Hearts Alpha & Omega Personal Care Home Autumn Light Community Welfare & Health Center F & K Personal Care Home Meena's Personal Care Home Shanell's Personal Care Home T's Personal Care Home Virgie Care Assisted Living Center Willow Creek Retirement Center
Jackson	The Hardens of Hurley Home Share of Ocean Springs
Jones	Stat Manor
Kemper	Kemper Community Personal Care
Lauderdal e	Benchmark Personal Care
Lee	Sanders Personal Care Home
Madi son	Highland Home
	Towne Center Personal Care Div.
Monroe	Beverly Healthcare Amory Magnolia Plantation Pillars of Aberdeen
Okti bbeha	TLC Personal Care Home #1 TLC Personal Care Home #2
Walthall	Billdora Personal Care Home
Winston	Community Care Inn
	-

Map I Distribution of Nursing Facilities by County As of December 31, 2001

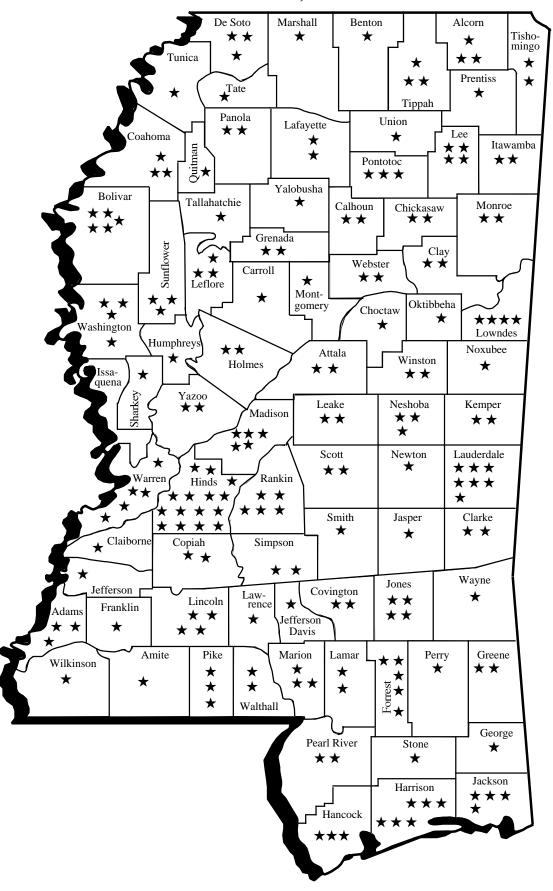


Table I

Nursing Facility Bed Count, Patient Census, Patients Served, and New Admissions as of December 31, 2001

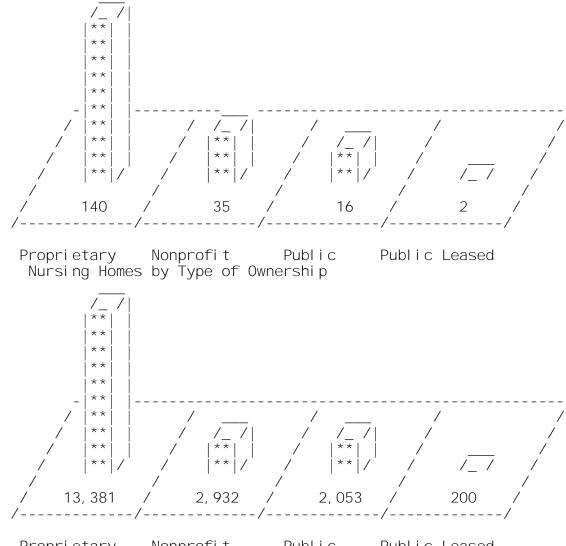
	1999	2000	2001
Counties with Nursing Facilities on December 3	1: 79	80	81
Nursing Homes on December 31:	181	189	193
Bed Count on December 31:	17, 631	18, 161	18, 566
Patients on December 31:	16, 588	16, 504	16, 720
Patients Served During the Year:	28, 003	28, 384	29, 131
New Admissions During the Year:	11, 460	11, 798	12, 632
Live Discharges During the Year:	7,729	7, 923	8, 532
Deaths During the Year:	3, 686	3, 957	3, 879
Patient Days During the Year:	6, 026, 899	6, 033, 737	6, 039, 511

Appendix B has data for 1961-1998

Table II

Nursing Facility Ownership and Percentage Distribution by Number of Nursing Homes and Licensed Beds as of December 31, 2001

		ng Homes Percent	Licensec Number	Beds Percent
Total	193	100.0	18, 566	100.0
Proprietary Nonprofit Public Public Leased	140 35 16 2	72.5 18.1 8.3 1.0	13, 381 2, 932 2, 053 200	72. 1 15. 8 11. 1 1. 1



Proprietary Nonprofit Public Public Leased Licensed Beds by Type of Ownership

Table III

Nursing Facility Employees and Percentage Distribution By Title and Whether Full-Time or Part-Time as of December 31, 2001

Employees by Type		Total Number Percent		Full-Time Number Percent		-Time <u>Percent</u>
Total	19, 304	100. 0	15, 532	100. 0	3, 772	100. 0
Administrator	228	1.2	217	1.4	11	0.3
Clerical	581	3.0	528	3.4	53	1.4
R.N.	1, 437	7.4	973	6.3	464	12.3
L.P.N.	3, 009	15.6	2, 363	15.2	646	17.1
Aide, Orderly	8, 061	41.8	6, 940	44.7	1, 121	29.7
Maid, Housekeeper	1, 343	7.0	1, 146	7.4	197	5.2
Laundry Worker	649	3.4	532	3.4	117	3.1
Dietitian (ADA)	171	0.9	13	0.1	158	4.2
Food Service Supervisor	217	1.1	205	1.3	12	0.3
Cook, Other Food Worker	1, 965	10. 2	1, 551	10. 0	414	11.0
Physical Therapist	158	0. 8	43	0. 3	115	3.0
Pharmacist	170	0. 9	15	0. 1	155	4.1
Other	1, 315	6. 8	1, 006	6. 5	309	8.2

Table IV

Nursing Facility	County	Li censed Beds	Beds Set Up <u>and Staffed</u>
Total		18, 566	18, 476
Adams County Nursing Center Adventist Health Center Al corn County Rehab & Healthcare The Arbor Arnold Avenue Nursing Home Attal a County Nursing Center Aurora Australis Lodge Autumn Leaves Nursing Center Baptist Progressive Care Center Baptist Progressive Care Center Bedford Care Center of Newton Bedford Care Center of Petal Bedford Care Center of Petal Bedford Care Center of Hattiesburg Bedford Care Center of Mendenhall Bedford Care Center of Mendenhall Bel haven Nursing Home Benchmark Health Care Beverl y Healthcare Batesville Beverl y Healthcare Broadmoor Beverl y Healthcare Broadmoor Beverl y Healthcare Centreville Beverl y Healthcare Centreville Beverl y Healthcare Centreville Beverl y Healthcare Centreville Beverl y Healthcare Corssgate Beverl y Healthcare Grenada Beverl y Healthcare Inglewood Beverl y Healthcare Inglewood Beverl y Healthcare Ripley Beverl y Healthcare Southaven Beverl y Healthcare Ripley Beverl y Healthcare Southaven	Adams Lamar Al corn Madi son Washi ngton Attal a Lowndes Washi ngton Stone DeSoto Forrest Newton Forrest Forrest Forrest Forrest Si mpson Hi nds Lauderdal e Li ncol n Wi I ki nson Bol i var Ranki n Lee Webster Grenada Hi nds Hi nds	$\begin{array}{c} 120\\ 120\\ 125\\ 60\\ 60\\ 120\\ 120\\ 120\\ 60\\ 149\\ 120\\ 100\\ 120\\ 60\\ 120\\ 192\\ 60\\ 60\\ 128\\ 130\\ 120\\ 192\\ 60\\ 128\\ 130\\ 120\\ 120\\ 120\\ 120\\ 120\\ 120\\ 119\\ 120\\ 102\\ 105\\ 180\\ 119\\ 130\\ 109\\ 140\\ 140\\ 120\\ 60\\ \end{array}$	$ \begin{array}{r} 120\\ 125\\ 60\\ 60\\ 120\\ 120\\ 60\\ 147\\ 120\\ 100\\ 120\\ 60\\ 120\\ 120\\ 192\\ 60\\ 60\\ 128\\ 130\\ 120\\ 192\\ 60\\ 60\\ 128\\ 130\\ 120\\ 58\\ 105\\ 120\\ 230\\ 120\\ 130\\ 120\\ 130\\ 120\\ 130\\ 120\\ 119\\ 120\\ 100\\ 105\\ 180\\ 119\\ 130\\ 108\\ 140\\ 140\\ 140\\ 120\\ 60 \end{array} $
Billdora Nursing Home Biloxi Community Living Center	Wal thal l Harri son	77 240	77 240

Nursing Facility	County	Li censed Beds	Beds Set Up <u>and Staffed</u>
Bolivar Health & Rehab Center Bolivar Medical Center Long Term Care The Boyington Nursing Facility Brandon Court Brandon Living Center Briar Crest Extended Care Briar Hill Rest Home Brookwood Manor Nursing Center Bruce Nursing Center Calhoun Health Services Nursing Home Camellia Estates Care Center of Aberdeen Care Center of Laurel Care Center of Laurel Care Center of Louisville Carthage Health Care Center Cedars Health Center Choctaw County Nursing Center Choctaw Residential Center Claiborne County Nursing Center Clointon Health & Rehab Columbia Health & Rehab Columbia Health & Rehab Columbia Health & Rehab Columbia Health and Rehab Center Compere's Nursing Center Corinth Health and Rehab Center Cottage Grove Nursing Facility Countrybrook Living Center Covington County Nursing Center Covington County Nursing Center Corinth Health Care, Inc. Dixie White House Nursing Home Diftwood Nursing Center Dugan Memorial Home Dunbar Village Terrace Floy Dyer Manor Forest Hill Nursing Center	Bol i var Bol i var Harri son Ranki n Ranki n Benton Ranki n Greene Cal houn Cal houn Pi ke Monroe Hi nds Jones Wi nston Leake Lee Choctaw Neshoba Cl ai borne Coahoma Hi nds Mari on Jones Hi nds Mari on Jones Hi nds Hi nds Copi ah Al corn Hi nds Li ncol n I tawamba Covi ngton I tawamba Harri son Cl ay Hancock Chi ckasaw Hi nds	$\begin{array}{c} 75\\ 35\\ 120\\ 100\\ 40\\ 60\\ 60\\ 35\\ 120\\ 30\\ 120\\ 121\\ 130\\ 60\\ 99\\ 140\\ 73\\ 120\\ 77\\ 120\\ 135\\ 119\\ 60\\ 60\\ 60\\ 60\\ 60\\ 60\\ 130\\ 60\\ 130\\ 60\\ 151\\ 60\\ 60\\ 60\\ 60\\ 60\\ 87\end{array}$	$\begin{array}{c} 75\\ 35\\ 120\\ 100\\ 0\\ 60\\ 60\\ 60\\ 35\\ 120\\ 30\\ 120\\ 121\\ 128\\ 60\\ 99\\ 140\\ 73\\ 120\\ 77\\ 120\\ 134\\ 119\\ 60\\ 60\\ 60\\ 60\\ 60\\ 60\\ 60\\ 130\\ 60\\ 151\\ 51\\ 60\\ 66\\ 87\end{array}$
Glenburney Nursing Home Glenoaks Nursing Center Golden Age	Adams George Lefl ore	96 60 180	96 60 180

Nursing Facility	County	Li censed Beds	Beds Set Up and Staffed
Nursing Facility Gracel and Care Center of Pontotoc Gracel and Care Center of New Al bany Gracel and Care Center of Oxford Greenbrough Nursing Center Greene Rural Heal th Center Greenwood Heal th & Rehab Center The Grove Nursing Home H. C. Watkins Memorial Hospital Hatti esburg Conval escent Center Haven Hall Heal thcare Center Heri tage House Nursing Center Heri tage Manor Rolling Fork Highl and Home Hill crest Nursing Center Humphreys County Nursing Home Indi anol a Heal th & Rehab Hotel Reed Nursing Center Humphreys County Nursing Home Indi anol a Heal th & Rehab JNH Jaqui th Inn JNH Adams Inn JNH Madi son Inn JNH Monroe Inn JNH Washington Inn Jasper County Nursing Home Jones County Rest Home Kemper Homepl ace Nursing Facility King's Daughters & Sons Rest Home Lackey Conval escent Home Lakesi de Living Center Lakevi ew Nursing Center Lakevi ew Nursing Center Lawrence County Nursing Center	County Pontotoc Uni on Lafayette Coahoma Greene Washi ngton Lefl ore Grenada Mari on Cl arke Forrest Li ncol n Warren Sharkey Madi son Si mpson Neshoba Marshal I Hancock Humphreys Sunfl ower Ranki n Ranki n Ranki n Ranki n Ranki n Ranki n Ranki n Ranki n Ranki n Jasper Jefferson Jones Kemper Lauderdal e Scott Cl arke Harri son DeSoto Jones Lawrence Lawrence	Beds 60 120 180 66 60 120 180 66 60 120 110 137 73 15 184 81 60 60 120 98 60 75 479 (59) (86) (85) (88) (74) 110 60 122 21 120 30 122 21 120 30 120 60 60 60 60 60 60 60 60 60 60 60 60 <td>and Staffed 60 120 180 60 60 60 120 110 137 73 15 184 81 60 60 60 60 60 60 60 60 60 60 60 60 60 75 479 (59) (86) (85) (88) (74) 110 60 122 21 120 30 120 30 120 60 60 60 60 60 60 60 60 60 60 60 <</td>	and Staffed 60 120 180 60 60 60 120 110 137 73 15 184 81 60 60 60 60 60 60 60 60 60 60 60 60 60 75 479 (59) (86) (85) (88) (74) 110 60 122 21 120 30 120 30 120 60 60 60 60 60 60 60 60 60 60 60 <
Lexington Manor Liberty Community Living Center Longwood Community Living Center	Holmes Amite Prentiss	68 80 64	68 80 64

Nursing Facility	County	Li censed Beds	Beds Set Up and Staffed
Nursing Facility Madi son County Nursing Home Magnolia Nursing Home Martha Coker Convalescent Home McComb Extended Care Meadville Convalescent Home Meridian Community Living Center Miramar Lodge Heal thcare Facility Miss Care Center of Morton Miss Care Center of DeKalb Miss Care Center of Greenville Miss State Veterans Home Collins Miss State Veterans Home Jackson Miss State Veterans Home Oxford Myrtles Nursing Center NMMC Baldwyn Nursing Facility Neshoba County Nursing Home Northwest MS Reg Medical Center Noxubee County Nursing Home Ocean Springs Nursing Center Pearl River County Nursing Home Perry County Nursing Home Pine View Health Care Center Plaza Community Living Center Plaza Community Living Center Plaza Community Living Center Plaza Community Living Center Prentiss Regional ECF Quen City Nursing Center Reginald P. White Nursing Facility Rest Haven Nursing Home Riley Nursing Center River Region SNF Rolling Acres Retirement Center	County Madi son Hi nds Yazoo Pi ke Frankl i n Lauderdal e Harri son Scott Kemper Washi ngton Covi ngton Hi nds Attal a Lafayette Mari on Lee Neshoba Coahoma Noxubee Bol i var Jackson Pearl Ri ver Lefl ore Perry Pearl Ri ver Copi ah Wayne Jackson Hi nds Pontotoc Jeff Davi s Lauderdal e Qui tman Lauderdal e Ti ppah Lauderdal e Warren Smi th		
Sardis Community Nursing Home Senatobia Convalescent Center Shady Lawn Nursing Home Shearer Richardson Memorial Nursing Home	Panol a Tate Warren Chi ckasaw	60 120 100 73	60 120 100 73

<u>Nursing Facility</u>	County	Li censed Beds	Beds Set Up <u>and Staffed</u>
Nursing Facility Shel by Nursing & Rehab Silver Cross Home Singing River Rehab & Nursing Home St. Catherine's Village Siena Starkville Manor Sunplex Subacute Center Sunshine Rest Home Tallahatchie Gen Hospital ECF Tippah County Nursing Home Tishomingo Comm Living Center Tishomingo Manor Trace Haven Health & Rehab Trinity Healthcare Center University Hospital Nursing Center Vaiden Community Living Center Vicksburg Conval escent Home Vicksburg Trace Haven Nursing Vineyard Court Nursing Center Walter B. Crook Nursing Facility Webster Health Services West Point Community Living Center Whitfield Nursing Home Willow Creek Retirement Center Windham House of Hattiesburg The Windsor Place Nursing & Rehab Center Winston County Nursing Home Winston County Nursing Home	County Bol i var Li ncol n Jackson Madi son Okti bbeha Jackson Pontotoc Tal I ahatchi e Ti ppah Ti shomi ngo Ti shomi ngo Adams Lowndes Tuni ca Hol mes Carrol I Warren Uarren Lowndes Sunfl ower Webster Cl ay Al corn Madi son Hi nds Lamar Lowndes Montgomery Wi nston Hancock	Beds 120 60 160 120 119 73 60	
Yalobusha County Nursing Home Yazoo City Health & Rehab Center	Yal obusha Yazoo	72 180	72 180

Table V

Nursing Facility	Li censed Beds	Occupancy Rate	Average Daily <u>Census</u>
State Total	18, 566	89. 12	16, 593. 76
Adams County	274	88. 16	241. 57
Adams County Nursing Center	120	89. 26	107. 12
Glenburney Nursing Home	96	83. 50	80. 16
Trace Haven Health & Rehab	58	93. 61	54. 29
Alcorn County	264	82.56	217. 94
Alcorn County Rehab & Healthcare	125	70.00	87. 44
Corinth Health and Rehab Center	95	92.65	88. 02
Whitfield Nursing Home	44	96.55	42. 48
Amite County Liberty Community Living Center	80	73.43	58.74
Attala County	270	96. 31	260. 03
Attala County Nursing Center	120	98. 40	118. 08
Miss State Veterans Home Kosciusko	150	94. 64	141. 95
Benton County Briar Crest Extended Care	60	92. 71	55.63
Bolivar County	410	79.27	324. 99
Beverly Healthcare Cleveland	120	81.94	98. 32
Bolivar Health & Rehab Center	75	81.08	60. 81
Bolivar Medical Center Long Term Care	35	96.94	33. 93
Oak Grove Retirement Home	60	80.72	48. 43
Shelby Nursing & Rehab	120	69.59	83. 51
Calhoun County	155	93.64	145. 14
Bruce Nursing Center	35	98.31	31. 76
Calhoun Health Services Nursing Home	120	94.48	113. 38
Carroll County Vaiden Community Living Center	60	12. 11	7.27
Chickasaw County	139	98. 47	130. 91
Floy Dyer Manor	66	99. 48	65. 65
Shearer Richardson Memorial Nursing Home	73	98. 00	65. 26
Choctaw County Choctaw County Nursing Center	73	93. 12	67.98

Nursing Facility	Li censed Beds	Occupancy Rate	Average Daily <u>Census</u>
CLaiborne County CLaiborne County Nursing Center	77	90. 32	69.55
Clarke County	135	98. 72	133. 28
H.C. Watkins Memorial Hospital	15	93. 06	13. 96
Lakeside Living Center	120	99. 43	119. 32
Clay County	180	84. 80	152.64
Dugan Memorial Home	60	61. 78	37.07
West Point Community Living Center	120	96. 31	115.57
Coahoma County	206	88.60	182.52
Clarksdale Nursing Center	120	90.21	108.26
Greenbrough Nursing Center	66	83.25	54.95
Northwest MS Reg Medical Center	20	96.55	19.31
Copiah County	180	62. 84	132.40
Copiah Living Center	60	30. 66	18.39
Pine Crest Guest Home	120	95. 01	114.01
Covington County	210	94. 97	199. 43
Covington County Nursing Center	60	89. 07	53. 44
Miss State Veterans Home Collins	150	97. 33	145. 99
DeSoto County	320	71.46	245.57
Baptist Progressive Care Center	120	92.50	111.00
Beverly Healthcare Southaven	140	93.00	117.25
Landmark of DeSoto	60	28.87	17.32
Forrest County	656	74.09	585.44
Bedford Care Center of Hattiesburg	192	87.95	168.87
Bedford Care Center Monroe Hall	100	7.39	7.29
Bedford Care Center of Petal	60	96.02	57.61
Bedford Care Center Warren Hall	120	80.46	170.18
Hattiesburg Convalescent Center	184	98.64	181.49
Franklin County Meadville Convalescent Home	60	98. 01	58.81
George County Glenoaks Nursing Center	60	96. 25	57.75

Nursing Facility	Li censed Beds	Occupancy Rate	Average Daily <u>Census</u>
Greene County	120	94.58	113.50
Brookwood Manor Nursing Center	60	91.73	55.04
Greene Rural Health Center	60	97.43	58.46
Grenada County	257	91. 16	234. 29
Beverly Healthcare Grenada	120	95. 22	114. 27
Grenada Health & Rehab Center	137	87. 61	120. 02
Hancock County	257	81. 79	176.63
Dunbar Village Terrace	60	93. 52	56.11
Hotel Reed Nursing Center	98	71. 12	64.14
Woodland Village Nursing Home	99	80. 73	56.38
Harrison County	811	74.96	607.89
Biloxi Community Living Center	240	59.97	143.93
The Boyington Nursing Facility	120	83.94	100.72
Dixie White House Nursing Home	60	93.49	56.10
Driftwood Nursing Center	151	81.12	122.50
Lakeview Nursing Center	60	91.16	54.70
Miramar Lodge Healthcare Facility	180	72.19	129.95
Hinds County Bel haven Nursing Home Beverly Heal thcare Inglewood Beverly Heal thcare Lakel and Beverly Heal thcare Manhattan Beverly Heal thcare Northwest Care Center of Clinton Clinton Heal th & Rehab Community Nursing Center Compere's Nursing Home Cottage Grove Nursing Facility Forest Hill Nursing Center Magnolia Nursing Home Miss State Veterans Home Jackson Pleasant Hills Community Living Willow Creek Retirement Center	$\begin{array}{c} 1,559\\ 60\\ 102\\ 105\\ 180\\ 119\\ 121\\ 135\\ 60\\ 60\\ 120\\ 87\\ 60\\ 150\\ 120\\ 80\end{array}$	90. 46 95. 38 92. 95 97. 09 97. 71 88. 06 88. 74 92. 53 88. 23 95. 10 75. 09 83. 04 96. 91 98. 25 89. 78 78. 04	$\begin{array}{c} 1,\ 411.\ 13\\ 57.\ 23\\ 94.\ 81\\ 101.\ 94\\ 175.\ 88\\ 104.\ 80\\ 107.\ 37\\ 124.\ 91\\ 52.\ 94\\ 57.\ 06\\ 90.\ 11\\ 68.\ 39\\ 58.\ 14\\ 147.\ 37\\ 107.\ 74\\ 62.\ 43\\ \end{array}$
Holmes County	148	90. 48	132.55
Lexington Manor	68	97. 83	66.04
University Hospital Nursing Center	80	83. 14	66.51

Nursing Facility	Li censed Beds	Occupancy Rate	Average Dai I y <u>Census</u>
Nursing racinity	DEUS	Nate	Census
Humphreys County Humphreys County Nursing Home	60	96. 18	57.71
Itawamba County	196	92. 23	180. 76
Courtyards Community Living Center	66	90. 25	59. 57
Daniel Health Care, Inc.	130	93. 23	121. 19
Jackson County	468	84. 95	397.55
Ocean Springs Nursing Center	115	90. 01	103.52
Plaza Community Living Center	120	96. 36	115.63
Singing River Rehab & Nurisng Home	160	71. 87	114.99
Sunplex Subacute Center	73	86. 87	63.41
Jasper County Jasper County Nursing Home	110	100.00	107.46
Jefferson County Jefferson County Nursing Home	60	93. 94	56.36
Jeff Davis County Prentiss Regional ECF	60	83. 01	49.81
Jones County	372	95.23	354.25
Care Center of Laurel	130	91.29	118.67
ComfortCare Nursing Center	60	99.37	59.62
Jones County Rest Home	122	97.72	119.22
Laurelwood Comunity Living Center	60	94.58	56.74
Kemper County	81	93. 25	75. 53
Kemper Homeplace Nursing Facilty	21	78. 70	16. 53
Miss Care Center of DeKalb	60	98. 34	59. 01
Lafayette County	330	97.53	321.85
Graceland Care Center of Oxford	180	99.57	179.22
Miss State Veterans Home Oxford	150	95.08	142.62
Lamar County	150	92. 84	139. 27
Adventist Health Center	120	96. 76	116. 12
Windham House of Hattiesburg	30	77. 16	23. 15

Nursing Facility	Li censed Beds	Occupancy Rate	Average Daily Census
Lauderdale County	820	92. 96	760. 97
Benchmark Health Care	128	95. 05	115. 36
Beverly Healthcare Broadmoor	120	98. 08	117. 70
King's Daughters & Sons Rest Home	120	89. 22	107. 06
Meridian Community Living Center	58	96. 29	55. 85
Queen City Nursing Center	84	85. 38	71. 72
Reginald P. White Nursing Facility	228	96. 02	218. 92
Riley Nursing Center	82	90. 68	74. 36
Lawrence County Lawrence County Nursing Center	60	98.37	59.02
Leake County	143	97.69	139.69
Carthage Health Care Center	99	98.20	97.22
Leake Memorial ECF	44	96.52	42.47
Lee County	487	97.43	470. 85
Beverly Healthcare Eason Blvd	120	97.43	116. 92
Beverly Healthcare Tupelo	120	96.46	115. 75
Cedars Health Center	140	98.54	137. 95
NMMC Baldwyn Nursing Facility	107	97.31	100. 24
Leflore County	410	93. 74	384. 32
Golden Age	180	99. 47	179. 04
Greenwood Health & Rehab Center	110	91. 02	100. 13
Pemberton Manor Nursing Home	120	87. 62	105. 15
Lincoln County	320	93. 71	299.86
Beverly Healthcare Brookhaven	58	98. 95	57.39
Countrybrook Living Center	121	88. 82	107.47
Haven Hall Healthcare Center	81	94. 12	76.24
Silver Cross Home	60	97. 93	58.76
Lowndes County	300	96. 33	288. 98
Aurora Australis Lodge	120	98. 34	118. 01
Trinity Healthcare Center	60	98. 21	58. 92
Vineyard Court Nursing Center	60	96. 95	58. 17
The Windsor Place Nursing & Rehab Center	60	89. 80	53. 88

Nursing Facility	Li censed Beds	Occupancy Rate	Average Daily <u>Census</u>
Madison County The Arbor Highland Home Madison County Nursing Home St. Catherine's Village Siena Willard F. Bond Home	366 60 60 66 120 60	78.69 53.09 26.65 99.49 96.74 97.35	288.00 31.85 15.99 65.66 116.08 58.41
Marion County Columbia Health & Rehab Center The Grove Nursing Home Myrtles Nursing Center	290 119 73 98	86. 34 75. 03 95. 89 88. 10	239.67 89.28 70.00 80.39
Marshall County Holly Springs Health & Rehab	120	89.60	107.52
Monroe County Beverly Healthcare Amory Care Center of Aberdeen	250 130 120	97.08 100.00 93.78	242. 53 130. 00 112. 53
Montgomery County Winona Manor Nursing Home	120	99. 26	119. 11
Neshoba County Choctaw Residential Center Hilltop Manor Neshoba County Nursing Home	298 120 60 118	98.06 98.63 93.58 99.76	292. 22 118. 35 56. 15 117. 72
Newton County Bedford Care Center of Newton	120	93. 96	112.75
Noxubee County Noxubee County Nursing Home	60	98.72	59. 23
Oktibbeha County Starkville Manor	119	96.85	115. 25
Panola County Beverly Healthcare Batesville Sardis Community Nursing Home	190 130 60	97.32 98.62 94.48	184. 90 128. 21 56. 69

Nursing Facility	Li censed Beds	Occupancy Rate	Average Daily <u>Census</u>
Pearl River County Pearl River County Nursing Home Picayune Convalescent Center	186 66 120	96.63 98.85 95.40	179.72 65.24 114.48
Perry County Perry County Nursing Home	73	98.84	72. 15
Pike County Beverly Healthcare Southwest Camellia Estates McComb Extended Care	315 140 30 145	83.57 92.49 48.27 82.27	263. 25 129. 48 14. 48 119. 28
Pontotoc County Graceland Care Center of Pontotoc Pontotoc Nursing Home Sunshine Rest Home	164 60 44 60	98.57 97.33 99.51 99.12	161. 65 58. 40 43. 78 59. 47
Prentiss County Longwood Community Living Center	64	94. 52	60.49
Quitman County Quitman County Nursing Center	60	96.34	57.81
Rankin County Beverly Healthcare Crossgate Brandon Court Brandon Living Center Briar Hill Rest Home JNH Jaquith Inn* *Includes JNH Adams Inn 59 beds, JNH Jeffer JNH Madison Inn 85 beds, JNH Monroe Inn 88			830. 32 206. 61 79. 78 25. 00 56. 85 462. 69
beds Scott County	150	98. 31	147.47
Lackey Convalescent Home Miss Care Center of Morton	30 120	95. 63 98. 98	28. 69 118. 78
Sharkey County Heritage Manor Rolling Fork	60	82.57	49.54

Nursing Facility	Li censed Beds	Occupancy Rate	Average Dai I y <u>Census</u>
Simpson County Bedford Care Center of Mendenhall Hillcrest Nursing Center	180 60 120	81. 76 90. 02 77. 63	147. 17 54. 01 93. 16
Smith County Rolling Acres Retirement Center	121	89. 24	107.99
Stone County Azalea Gardens Nursing Center	149	66. 25	98.72
Sunflower County Beverly Healthcare Ruleville Indianola Health & Rehab Walter B. Crook Nursing Facility	236 109 75 52	80. 03 60. 41 98. 15 95. 00	188. 86 65. 85 73. 61 49. 40
Tallahatchie County Tallahatchie Gen Hospital ECF	68	95.07	64.65
Tate County Senatobi a Conval escent Center	120	97. 76	117.32
Tippah County Beverly Healthcare Ripley Rest Haven Nursing Home Tippah County Nursing Home	230 130 60 40	95. 18 97. 16 88. 00 99. 53	218. 92 126. 31 52. 80 39. 81
Tishomingo County Tishomingo Comm Living Center Tishomingo Manor	193 73 120	79. 58 68. 49 90. 68	157. 62 48. 81 108. 81
Tuni ca County Tuni ca Conval escent Center	60	94.96	56. 98
Union County Graceland Care Center of New Albany	120	97.38	116.86
Walthall County Beverly Healthcare Tylertown Billdora Nursing Home	137 60 77	94. 72 98. 27 91. 16	127. 42 58. 96 68. 46

Nursing Facility	Li censed Beds	Occupancy Rate	Average Dai I y Census
Warren County	411	89.22	366.71
Heritage House Nursing Center	60	85.36	51.22
River Region SNF	31	40.19	12.46
Shady Lawn Nursing Home	100	95.81	95.81
Vicksburg Convalescent Home	100	92.54	92.54
Vicksburg Trace Haven Nursing	120	95.57	114.68
Washington County	356	92.60	329. 64
Arnold Avenue Nursing Home	60	93.08	55. 85
Autumn Leaves Nursing Home	60	93.62	56. 17
Greenville Convalescent Home	120	85.73	102. 87
Miss Care Center of Greenville	116	98.92	114. 75
Wayne County Pine View Health Care Center	90	93. 76	84.38
Webster County	155	94.28	143.60
Beverly Healthcare Eupora	119	91.69	108.73
Webster Health Services	36	96.86	34.87
Wilkinson County Beverly Healthcare Centreville	105	77.76	81.65
Winston County	180	98.46	177. 24
Care Center of Louisville	60	96.64	57. 99
Winston County Nursing Home	120	99.37	119. 25
Yalobusha County Yalobusha County Nursing Home	72	97. 75	70. 38
Yazoo County	221	93.33	206. 25
Martha Coker Convalescent Home	41	96.99	39. 77
Yazoo City Health & Rehab Center	180	92.49	166. 48

Table VI

	Li censed				
<u>County</u>	Bed Total	Total	Pri vate	Semi- Private	Ward
-					
Total	18, 566	18, 476	2, 487	14, 498	1, 491
Adams	274	274	12	232	30
Al corn	264	264	36	228	0
Ami te	80	80	0	80	0
Attala	270	270	16	242	12
Benton	60	60	4	56	0
Bolivar	410	410	48	310	52
Cal houn	155	155	31	124	0
Carrol I	60	60	0	60	0
Chi ckasaw	139	139	75	64	0
Choctaw	73	73	45	28	0
Cl ai borne	77	77	3	74	0
Clarke	135	135	21	114	0
Clay	180	171	25	146	0
Coahoma	206	200	27	170	3
Copi ah	180	180	20	160	0
Covi ngton	210	210	16	182	12
DeSoto	320	320	38	278	4
Forrest	656	656	30	566	60
Franklin	60	60	12	48	0
George	60	60	4	56	0
Greene	120	120	42	78	0
Grenada	257	257	11	186	60
Hancock	257	248	25	220	3
Harri son	811	811	62	598	151
Hinds	1, 559	1, 556	175	1, 208	173
Holmes	148	148	6	142	0
Humphreys	60 0	60 0	2	58 0	0
lssaquena Itawamba	196	196	16	180	0
Jackson	468	468	52	392	24
Jasper	110	110	58	46	6
Jefferson	60	60	10	50	0
Jeff Davi s	60	60	28	32	0
Jones	372	370	10	344	16
Kemper	81	81	25	56	0
Lafayette	330	330	28	290	12
Lamar	150	150	16	134	0
Lauderdal e	820	818	108	508	202
Lawrence	60	60	10	50	0
Leake	143	143	43	100	0

Nursing Facility Bed Count by County and Type of Accommodation as of December 31, 2001

Table VI Continued

County	Li censed Bed Total	Total	Pri vate	Semi - Private	Ward
Lee Lefl ore Li ncol n Lowndes Madi son Mari on Marshal I Monroe Montgomery Neshoba Newton Noxubee Okti bbeha Panol a Pearl Ri ver Perry Pi ke Pontotoc Prenti ss Qui tman Ranki n Scott Sharkey Si mpson Smi th Stone Sunfl ower Tal I ahatchi e Tate Ti ppah Ti shomi ngo Tuni ca Uni on Wal thal I Warren Washi ngton	Total 487 410 320 300 366 290 120 250 120 298 120 298 120 60 119 190 186 73 315 164 64 60 909 150 60 180 121 149 236 68 120 230 193 60 120 137 411 356	$\begin{array}{c} 487\\ 410\\ 320\\ 300\\ 366\\ 290\\ 120\\ 250\\ 120\\ 298\\ 120\\ 60\\ 119\\ 190\\ 186\\ 73\\ 315\\ 164\\ 64\\ 60\\ 869\\ 150\\ 60\\ 180\\ 121\\ 147\\ 235\\ 68\\ 120\\ 230\\ 193\\ 60\\ 120\\ 137\\ 396\\ 356\end{array}$	$\begin{array}{c} 48\\ 70\\ 22\\ 34\\ 128\\ 42\\ 0\\ 11\\ 38\\ 104\\ 4\\ 4\\ 5\\ 49\\ 44\\ 15\\ 43\\ 46\\ 3\\ 2\\ 88\\ 15\\ 4\\ 6\\ 7\\ 11\\ 63\\ 64\\ 6\\ 38\\ 49\\ 2\\ 4\\ 7\\ 45\\ 30\end{array}$	Pri vate 400 316 298 242 238 230 116 230 82 194 116 56 114 102 142 58 272 118 58 272 118 58 58 402 132 56 174 114 112 172 4 114 192 132 58 108 130 300 314	$ \begin{array}{c} 39\\24\\0\\24\\0\\18\\4\\9\\0\\0\\0\\0\\0\\0\\0\\0\\0\\0\\0\\0\\0\\0\\0\\0\\0\\0$
Wayne Webster Wilkinson Winston Yalobusha Yazoo	90 155 105 180 72 221	90 154 105 180 72 221	4 42 9 66 10 15	86 112 96 114 62 184	0 0 0 0 22

Nursing Facility Bed Count by County and Type of Accommodation as of December 31, 2001

Table VII

Nursing Facility Bed Count and Percentage Distribution by Type of Accommodation as of December 31, 2001

	Total	Percent
Licensed Bed Capacity	18, 566	100.0
Total Beds Set Up	18, 476	99. 5
Pri vate	2, 487	13.6
Semi-Private	14, 498	78.5
Ward	1, 491	8.0

Table VIII

Nursing Facilities by Bed Size as of December 31, 2001

Bed Size	Total	Percent
Total	193	100.00
< 60	20	10.36
60 to 119	100	51.81
120 to 179	62	32.12
180 to 239	9	4.66
>= 240	2	1.04

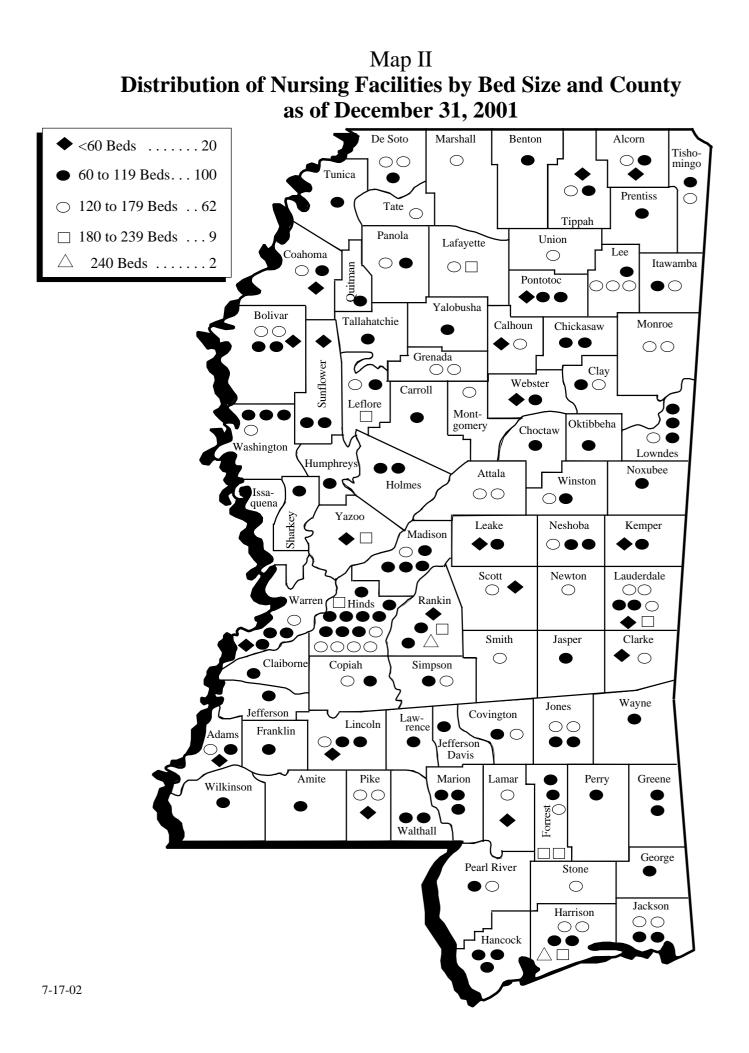


Table IX

Nursing Facilities by Bed Size and County as of December 31, 2001

Table IX Continued

Nursi ng	Facilities	s by Bed S	Size and	County
-	as of Dec	cember 31,	2001	-

	< 60	60 to 119	120 to 179	180 to 239	>= 240	Total
Lowndes	0	3	1	0	0	4
Madi son	Õ	4	1	0	Ő	5
Marion	Ō	3	0	0	Ō	3
Marshall	0	0	1	0	0	1
Monroe	0	0	2	0	0	2
Montgomery	0	0	1	0	0	1
Neshoba	0	2	1	0	0	3
Newton	0	0	1	0	0	1
Noxubee	0	1	0	0	0	1
Okti bbeha	0	1	0	0	0	1
Panol a	0	1	1	0	0	2
Pearl River	0	1	1	0	0	2
Perry	0	1	0	0	0	1
Pi ke	1	0	2	0	0	3
Pontotoc	1	2	0	0	0	3
Prentiss	0	1	0	0	0	1
Qui tman	0	1	0	0	0	1
Ranki n	1	2	0	1	1	5
Scott	I	0	1	0	0	2
Sharkey	0	1	0	0	0 0	1
Simpson Smith	0 0	1 0	1	0 0	0	2 1
Stone	0	0	1	0	0	1
Sunflower	1	2	0	0	0	3
Tal I ahatchi e	0	1	0	0	0	1
Tate	0	0	1	0	0	1
Tippah	1	1	1	0	0	3
Ti shomi ngo	0	1	1	0	0	2
Tuni ca	0	1	Ó	Ő	0	1
Uni on	Õ	Ö	1	0	Õ	1
Wal thal I	Ō	2	0	0	Ō	2
Warren	1	3	1	0	Ō	5
Washi ngton	0	3	1	0	0	4
Wayne	0	1	0	0	0	1
Webster	1	1	0	0	0	2
Wilkinson	0	1	0	0	0	1
Winston	0	1	1	0	0	2
Yal obusha	0	1	0	0	0	1
Yazoo	1	0	0	1	0	2

Table X

Age	Total	Percent
Total	29, 131	100.0
<18	9	*
18-44	361	1.2
45-64	2, 473	8.5
65-74	4,670	16.0
75-84	9, 968	34.2
>=85	11, 650	40.0
Sex	29, 131	100. 0
Male	8, 725	30.0
Femal e	20, 406	70.0

Patients Served During 2001 in Nursing Facilities by Age Group and Sex

*Less than 0.0005

Table XI

Number of Nursing Home Patients by Sex in 2001

	Total	Male	Femal e
Total Patients December 31,	16, 499	4, 447	12, 052
New Admissions 2001	12, 632	4, 278	8, 354
Live Discharges	8, 532	2, 882	5, 650
Deaths	3, 879	1, 183	2, 696
Total Patients December 31,	16, 720	4, 660	12, 060

Table XII

Ambulation Status of Patients in Nursing Facilities as of December 31, 2001 and Total Days of Patient Care During 2001

	Total	Percent
Total Patients	16, 718	100. 0
Ambulant Patients	7, 393	44.2
Non-ambul ant	9, 325	55.8
Total Patient Days	6, 039, 511	

Table XIII

2001 Nursing Facility Admissions

Total	Percent
12, 632	100.0
8,660	68.6
1, 580	12.5
1, 906	15.1
486	3.8
	12, 632 8, 660 1, 580 1, 906

	'able >		V
--	---------	--	---

2001 Nursing Home Admissions by Fee Source

	Total	Percent
Total	12, 632	100. 0
Medi care	6, 446	51.0
Medi cai d	4, 217	33.4
Patients and/or Relatives	1, 356	10. 7
VA Sponsored	245	1.9
Welfare Only	1	0.0*
Welfare and Other Sources	0	0.0
ALL Other Sources	367	2.9

Table XV

Destination of Patients Discharged from Nursing Facilities During 2001

	Total	Percent
Total	12, 411	100. 0
Deaths	3, 879	31.3
Li ve Di scharges	8, 532	68.7
Returned to Own or Relatives Home	2,690	31.5
Transferred to Hospital	3, 755	44. O
Transferred to Another Nursing Home	1, 657	19.4
All Others	430	5.0

Table XVI

	Patient Days	Total Admi ssi ons	Total Pati ents <u>Served</u>
Total	6, 039, 511	12, 632	29, 131
Adams Al corn Ami te Attal a Benton Bol i var Cal houn Carrol I Chi ckasaw Choctaw Cl ai borne Cl arke Cl ay Coahoma Copi ah Covi ngton DeSoto Forrest Frankl i n George Greene Grenada Hancock Harri son Hi nds Hol mes Humphreys I tawamba Jackson Jasper Jeff Davi s Jones Kemper Lafayette Lamar Lauderdal e Lawrence	$\begin{array}{c} 88, 172\\ 79, 551\\ 21, 442\\ 94, 912\\ 20, 304\\ 118, 624\\ 52, 976\\ 596\\ 47, 785\\ 24, 813\\ 25, 385\\ 48, 645\\ 55, 712\\ 66, 618\\ 42, 735\\ 72, 793\\ 86, 811\\ 211, 255\\ 21, 465\\ 21, 078\\ 41, 426\\ 85, 514\\ 64, 469\\ 221, 880\\ 515, 061\\ 48, 383\\ 21, 063\\ 65, 978\\ 145, 106\\ 39, 224\\ 20, 571\\ 18, 180\\ 129, 306\\ 27, 569\\ 117, 474\\ 50, 832\\ 277, 755\\ 21, 543\\ \end{array}$	12, 632 193 251 116 142 23 186 68 18 49 18 64 53 85 140 99 78 514 368 24 42 50 195 263 617 $1, 080$ 85 18 427 570 34 14 28 240 40 150 228 462 30 55	$\begin{array}{c} 445\\ 503\\ 141\\ 407\\ 82\\ 522\\ 214\\ 18\\ 181\\ 86\\ 134\\ 184\\ 240\\ 323\\ 215\\ 286\\ 737\\ 935\\ 79\\ 101\\ 167\\ 433\\ 435\\ 1, 222\\ 2, 437\\ 209\\ 76\\ 612\\ 968\\ 139\\ 70\\ 86\\ 600\\ 118\\ 475\\ 358\\ 1, 222\\ 89\end{array}$
Leake Lee Lefl ore	50, 987 171, 862 140, 276	400 198	196 861 587

2001 Selected Skilled Nursing Facility Data by County

Table XVI Continued

	Patient Days	Total Admissions	Total Pati ents <u>Served</u>
Li ncol n Lowndes Madi son Mari on Marshal I Monroe Montgomery Neshoba Newton Noxubee Okti bbeha Panol a Pearl Ri ver Perry Pi ke Pontotoc Prenti ss Qui tman Ranki n Scott Sharkey Si mpson Smi th Stone Sunfl ower Tal I ahatchi e Tate Ti ppah Ti shomi ngo Tuni ca Uni on Wal thal I Warren Washi ngton Wayne Webster Wi I ki nson Yal obusha	$\begin{array}{c} 109, 449\\ 105, 478\\ 105, 120\\ 87, 480\\ 39, 244\\ 88, 585\\ 43, 475\\ 106, 659\\ 41, 154\\ 21, 620\\ 42, 065\\ 67, 488\\ 65, 599\\ 26, 335\\ 96, 086\\ 59, 004\\ 22, 079\\ 21, 099\\ 298, 689\\ 53, 827\\ 18, 083\\ 53, 717\\ 39, 415\\ 36, 032\\ 68, 934\\ 23, 596\\ 42, 820\\ 79, 907\\ 57, 533\\ 20, 797\\ 42, 654\\ 46, 511\\ 133, 847\\ 120, 320\\ 30, 800\\ 52, 415\\ 29, 803\\ 64, 691\\ 25, 688\\ \end{array}$	$ \begin{array}{r} 199\\ 196\\ 298\\ 195\\ 83\\ 141\\ 33\\ 135\\ 77\\ 30\\ 85\\ 88\\ 94\\ 43\\ 212\\ 53\\ 38\\ 24\\ 842\\ 67\\ 32\\ 111\\ 72\\ 94\\ 100\\ 17\\ 45\\ 176\\ 105\\ 30\\ 65\\ 67\\ 545\\ 180\\ 36\\ 103\\ 51\\ 54\\ 30\\ \end{array} $	$\begin{array}{c} 499\\ 480\\ 569\\ 431\\ 192\\ 379\\ 153\\ 427\\ 191\\ 90\\ 195\\ 270\\ 277\\ 105\\ 478\\ 214\\ 101\\ 82\\ 1, 616\\ 216\\ 84\\ 277\\ 178\\ 200\\ 303\\ 83\\ 160\\ 397\\ 280\\ 89\\ 185\\ 198\\ 917\\ 512\\ 124\\ 247\\ 140\\ 230\\ 98\end{array}$
Yazoo	75, 282	71	271

2001 Selected Skilled Nursing Facility Data by County

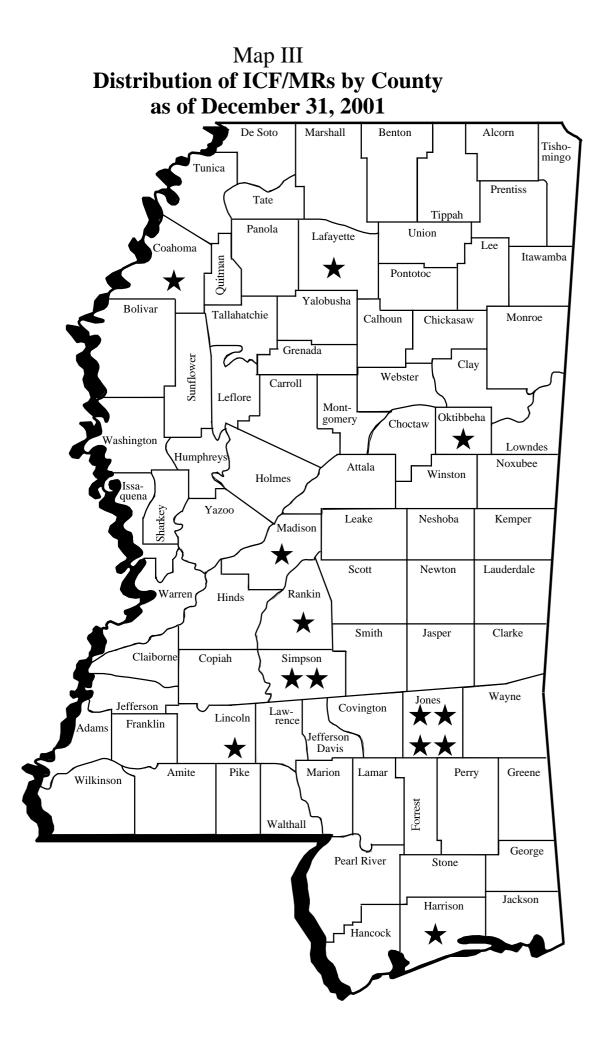


Table XVII

ICF/MR Bed Count, Patient Census, Patients Served, and New Admissions as of December 31, 2001

	1999	2000	2001
Counties with ICF/MRs on December 31:	9	9	9
ICF/MRs on December 31:	13	13	13
Bed Count on December 31:	2, 538	2, 611	2, 639
Patients on December 31:	2, 484	2,484	2, 581
Patients Served During the Year:	2, 740	2, 881	2, 930
New Admissions During the Year:	331	397	380
Live Discharges During the Year:	223	279	307
Deaths During the Year:	33	52	42
Patient Days During the Year:	893, 381	925, 759	936, 510

Appendix B has data for 1961-1998

Table XVIII

ICF/MR Ownership and Percentage Distribution by Number of Nursing Homes and Licensed Beds as of December 31, 2001

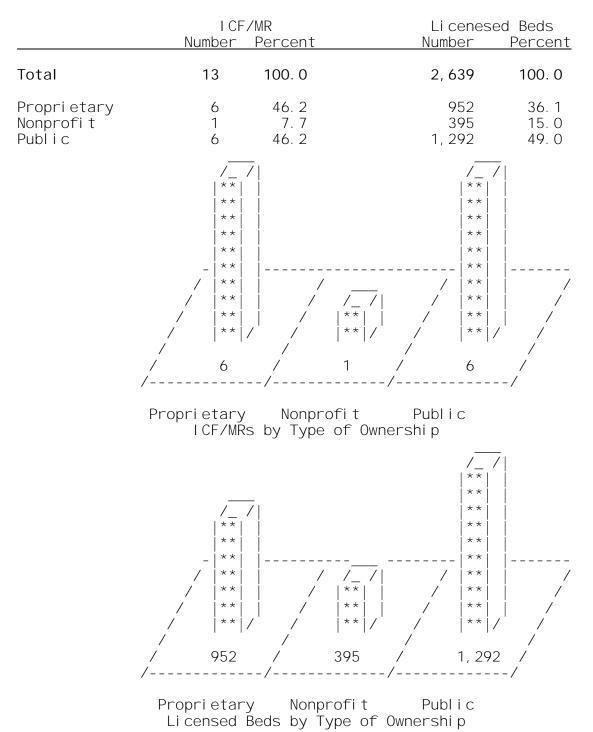


Table XIX

ICF/MR Employees and Percentage Distribution By Title and Whether Full-Time or Part-Time as of December 31, 2001

- · · -		tal		-Time		t-Time
Employees by Type	Number	Percent	Number	Percent	Number	Percent
Total	4, 373	100.0	4, 160	100. 0	213	100. 0
Admi ni strator	88	2.0	88	2.1	0	0.0
Cl eri cal	145	3.3	133	3.2	12	5.6
R. N.	104	2.4	101	2.4	3	1.4
L. P. N.	265	6. 1	241	5.8	24	11.3
Ai de, Orderl y	2, 115	48.4	2, 027	48.7	88	41.3
Maid, Housekeeper	96	2.2	86	2.1	10	4.7
Laundry Worker	36	0.8	29	0.7	7	3.3
Dietitian (ADA)	24	0.5	18	O. 4	6	2.8
Food Service Supervisor	21	0.5	21	0.5	0	0.0
Cook, Other Food Worker	154	3.5	141	3.4	13	6. 1
Physical Therapist	22	0.5	5	0. 1	17	8.0
Pharmaci st	19	O. 4	6	0. 1	13	6. 1
Other	1, 284	29.4	1, 264	30.4	20	9.4

Table XX

Licensed Bed Capacity and Beds Set Up and Staffed for ICF/MRs as of December 31, 2001

ICF/MR	County	Li censed Beds	Beds Set Up and Staffed
Total		2,639	2, 578
Canton Manor Clover Circle ICF/MR Delta Manor Hudspeth Regional Center Lakeview ICF/MR Lincoln Residential Center Meadow Manor ICF/MR Millcreek ICF/MR Pecan Grove ICF/MR Rolling Hills Developmental Center South MS Regional Center W. L. Jaquith ICF/MR Woodlane ICF/MR	Madi son Jones Coahoma Ranki n Jones Li ncol n Jones Si mpson Jones Okti bbeha Harri son Si mpson Lafayette	132 172 132 395 94 140 138 125 283 140 260 198 430	132 167 132 363 94 140 138 125 281 120 258 198 430

Table XXI

2001 ICF/MR Licensed Beds, Occupancy Rates and Average Daily Census

ICF/MR	Li censed Beds	Occupancy Rate	Average Dai I y <u>Census</u>
Total	2, 639	97.23	2, 565. 80
Coahoma County Delta Manor	132	100.00	132.00
Harrison County South MS Regional Center	260	98.45	255.96
Jones County Clover Circle ICF/MR Lakeview ICF/MR Pecan Grove ICF/MR Meadow Manor ICF/MR	687 172 94 283 138	93. 54 94. 69 83. 19 93. 98 98. 25	642.63 162.87 78.20 265.97 135.59
Lafayette County WoodIane ICF/MR	430	99.39	427.39
Lincoln County Lincoln Residential Center	140	99.88	139. 83
Madison County Canton Manor	132	99. 73	131.64
Oktibbeha County Rolling Hills Developmental Center	140	99. 93	139. 90
Rankin County Hudspeth Regional Center	395	96.40	379. 83
Simpson County W.L. Jaquith ICF/MR Millcreek ICF/MR	323 198 125	196. 73 96. 86 99. 87	316. 62 191. 78 124. 84

Table XXII

	Total Li censed Beds	Beds Set Up & Staffed	Pri vate	Semi - Private	Ward
Total	2,639	2, 578	84	1, 524	970
Coahoma Harrison Jones Lafayette Lincoln Madison Oktibbeha Rankin Simpson	132 260 687 430 140 132 140 395 323	132 258 680 430 140 132 120 363 323	5 8 20 7 7 0 3 22 12	58 250 258 420 124 66 48 116 184	69 0 402 3 9 66 69 225 127

ICF/MR Bed Count by County and Type of Accommodation as of December 31, 2001

Table XXIII

ICF/MR Bed Count and Percentage Distribution by Type of Accommodation as of December 31, 2001

	Total	Percent
Licensed Bed Capacity	2, 639	100. 0
Total Beds Set Up	2, 578	97.7
Pri vate	84	3.3
Semi-Private	1, 524	59. 1
Ward	970	37.6

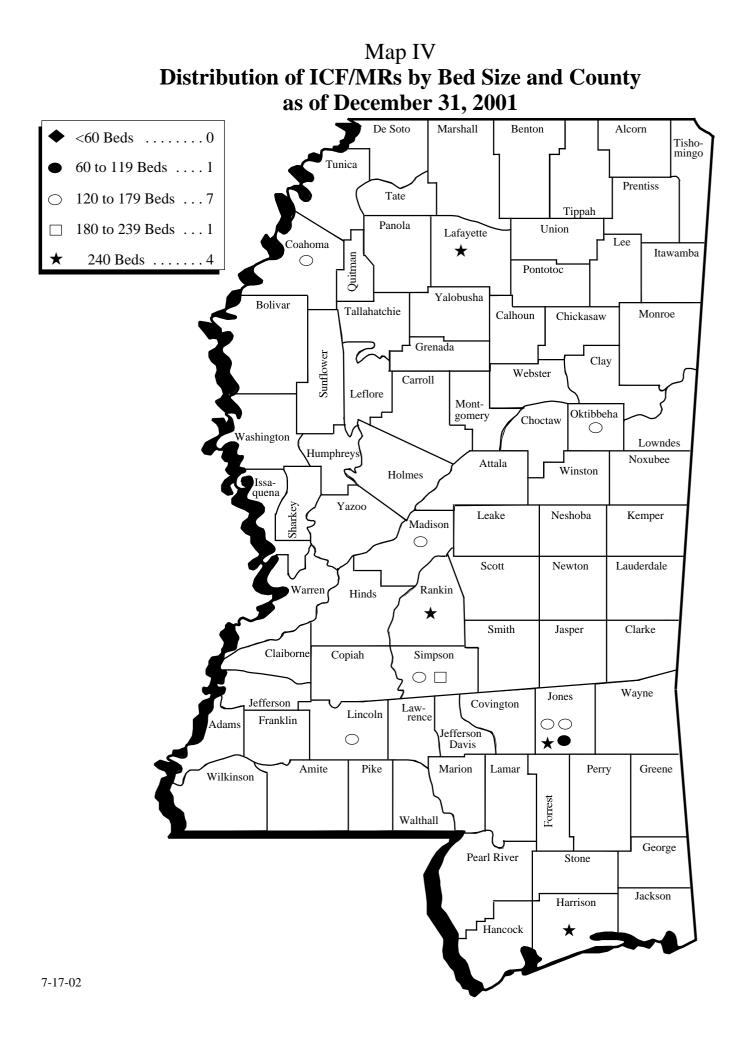


Table XXI\	V
------------	---

ICF/MRs by Bed Size as of December 31, 2001

Bed Size	Total	Percent
Total	13	100.0
<60	0	0. 0
60 to 119	1	7.7
120 to 179	7	53.8
180 to 239	1	7.7
>=240	4	30. 8

Table XXV

ICF/MRs by Bed Size and County as of December 31, 2001

	<60	60 to 119	120 to 179	180 to 239	>=240	<u>Total</u>
Total	0	1	7	1	4	13
Coahoma Harri son Jones Lafayette Li ncol n Madi son Okti bbeha Ranki n	0 0 0 0 0 0 0	0 0 1 0 0 0 0	1 0 2 0 1 1 1 0		0 1 1 0 0 0 1	1 1 1 1 1 1 1
Simpson	0	0	1	1	0	2

Table XXVI

ICF/MR Patients Served during 2001 by Age Group and Sex

Total	Percent
2,930	100.0
332	11.3
1, 551	52.9
785	26.8
207	7.1
45	1.5
10	0.3
2, 930	100. 0
1, 661	56.7
1, 269	43.3
	2, 930 332 1, 551 785 207 45 10 2, 930 1, 661

Table XXVII

Number of ICF/MR Patients by Sex in 2001

	Total	Mal e	Female
Total Patients December 31, 2000	2, 550	1, 449	1, 101
New Admissions 2001	380	212	168
Li ve Di scharges 2001	307	162	145
Deaths	42	25	17
Total Patients December 31, 2001	2, 581	1, 474	1, 107

Table XXVIII

Ambulation Status of ICF/MR Patients as of December 31, 2001 and Total Days of Patient Care During 2001

	Total	Percent
Total Patients	2, 581	100. 0
Ambulant Patients Non Ambulant Patients	2, 024 557	78.4 21.6
Total Patient Days	936, 510	

Table XIX

2001 ICF/MR Admissions

	Total	Percent
Total	380	100.0
Hospital Another Nursing Home Own or Relative's Home Other	13 91 227 49	3.4 24.0 59.7 12.9

Table XXXX

2001 ICF/MR Admissions by Fee Source

	Total	Percent
Total	380	100. 0
Medicare	16	4.2
Medicaid	320	84.2
Patients and/or Relatives	39	10. 3
VA Sponsored	2	0.5
Welfare Only	0	0.0
Welfare and Other Sources	0	0.0
ALL Other Sources	3	0.8

Table XXXI

Total	Percent
349	100.0
42	12.0
307	88.0
145	47.2
20	6.5
106	34.5
36	11.7
	349 42 307 145 20 106

Destination of ICF/MR Patients Discharged During 2001

Table XXXII

Selected ICF/MR Data by County

	Patient Days	Total Admissions	Total Pati ents <u>Served</u>
Total	936, 510	380	2, 930
Coahoma Harri son Jones Lafayette Li ncol n Madi son Okti bbeha Ranki n Si mpson	48, 180 93, 425 234, 554 155, 997 51, 039 48, 048 51, 064 138, 639 115, 564	13 18 117 86 13 17 9 47 60	145 272 758 515 153 149 149 410 379

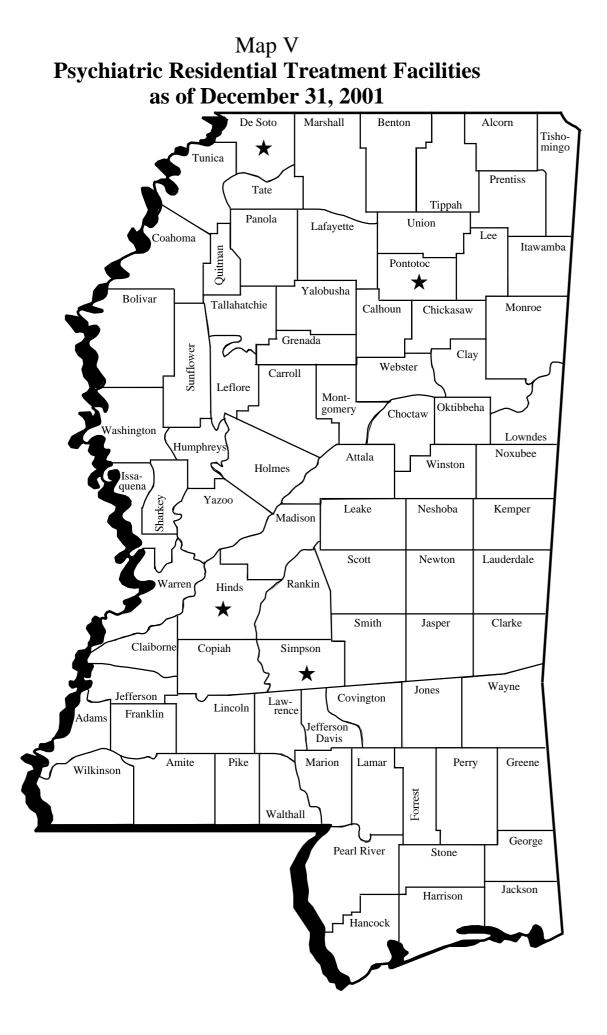


Table XXXIII

Psychiatric Residential Treatment Facility Bed Count, Patient Census, Patients Served, and New Admissions as of December 31, 2000

	1998	1999	2000	2001
Counties with Psy/Res Fac. on December 31	: 5	4	5	4
Facilities on December 31:	5	4	5	4
Bed Count on December 31:	196	166	203	173
Patients on December 31:	160	142	184	165
Patients Served During the Year:	758	476	575	546
New Admissions During the Year:	391	332	433	382
Live Discharges During the Year:	367	334	391	381
Deaths During the Year:	0	0	0	0
Patient Days During the Year:	58, 569	51, 160	61, 928	60, 549

Table XXXIV

Psychiatric Residential Treatment Facility Ownership and Percentage Distribution by Number of Facilities and Licensed Beds as of December 31, 2001

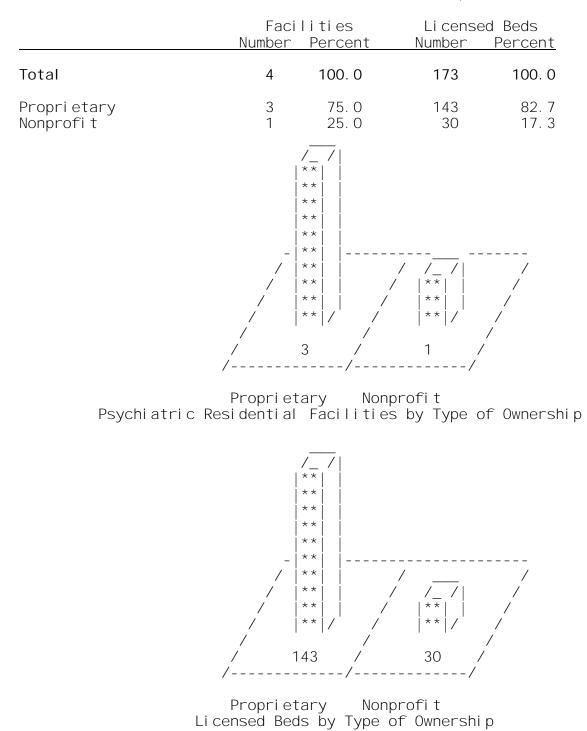


Table XXXV

Psyhiatric Residential Treatment Facility Employees and Percentage Distribution By Title and Whether Full-Time or Part-Time as of December 31, 2001

Employees by Type	To Number	tal Percent	Ful Number	I-Time Percent		t-Time <u>Percent</u>
Total	458	100. 0	313	100. 0	145	100. 0
Administrator Clerical R.N. L.P.N. Aide, Orderly Maid, Housekeeper Laundry Worker Dietitian (ADA) Food Service Supervisor Cook, Other Food Worker	5 18 30 37 211 16 4 4 4 22	1.1 3.9 6.6 8.1 46.1 3.5 0.9 0.9 0.9 0.9 4.8	4 17 18 26 119 15 1 0 3 17	1.3 5.4 5.8 8.3 38.0 4.8 0.3 0.0 1.0 5.4	1 12 11 92 1 3 4 1 5	0.7 0.7 8.3 7.6 63.4 0.7 2.1 2.8 0.7 3.4
Physical Therapist Pharmacist Other	2 4 101	0. 4 0. 9 22. 1	0 0 93	0. 0 0. 0 29. 7	2 4 8	1.4 2.8 5.5

Table XXXVI

Licensed Bed Capacity and Beds Set Up and Staffed for Psychiatric Residential Treatment Facilities as of December 31, 2001

<u>Facility</u>	County	Li censed Beds	Beds Set Up and Staffed
Total		173	173
Cares Center, Inc. Millcreek Psychiatric Resident Millcreek of Pontotoc Parkwood Behvioral Health System	Hinds Simpson Pontotoc DeSoto	30 55 48 40	30 55 48 40

Table XXXVII

2001 Psychiatric Residential Treatment Facility Licensed Beds, Occupancy Rates and Average Daily Census

County	Li censed Beds	Occupancy Rate	Average Daily Census
Total	173	95.89	165.89
DeSoto County Parkwood Behvioral Health Sytem	40	86. 81	34.72
Hinds County Cares Center, Inc.	30	94.62	28.39
Pontotoc County Millcreek of Pontotoc	48	99. 38	47.70
Simpson County Millcreek Psychiatric Resident	55	100.00	55.00

Table XXXVIII

Psychiatric Residential Treatment Facility Bed Count by County and Type of Accommodation as of December 31, 2001

County	Li censed Bed Total	Total	Pri vate	Semi - Private	Ward
Total	173	173	13	84	76
DeSoto Hinds Pontotoc Simpson	40 30 48 55	40 30 48 55	0 0 12 1	0 30 0 54	40 0 36 0

Table XXXIX

Psychiatric Residential Treatment Facility Bed Count and Percentage Distribution as of December 31, 2001

	Total	Percent
Licensed Bed Capacity	173	100.0
Total Beds Set Up	173	100.0
Pri vate	13	7.5
Semi-Private	84	48.6
Ward	76	43.9

Table XL

Patients Served During 2001 in Psychiatric Residential Treatment Facilities by Age Group and Sex

Age	Total	Percent
Total	546	100.0
<18	536	98.2
18-44	10	1.8
Sex		
Total	546	100. 0
Mal e	302	55.3
Female	244	44.7

Table XLI

Number of Psychiatric Residential Tratment Facility Patients by Sex in 2001

	Total	Mal e	Female
Total Patients December 31, 2000	164	101	63
New Admissions	382	201	181
Li ve Di scharges	381	201	180
Deaths	0	0	0
Total Patients December 31, 2001	165	101	64

Table XLII

Ambulation Status of Patients in Psychiatric Residential Treatment Facilities as of December 31, 2001 and Total Days of Patients Care During 2001

	Total	Percent
Total Patients	165	100. 0
Ambulant Patients	165	100. 0
Non Ambulant Patients	0	0.0
Total Patient Days	60, 549	

Tabl	е	XLI	T	L
raor	0	/ · Ľ ·		•

2001 Psychiatric Residential Treatment Facility Admissions

	Total	Percent
Total	382	100. 0
Hospi tal	176	46.1
Another Nursing Home	0	0.0
Own or Relative's Home	138	36. 1
Other	68	17.8

Table XLIV

2001 Psychiatric Residential Tratment Facility Admissions by Fee Source

	Total	Percent
Total	382	100.0
Medi care	0	0.0
Medi cai d	341	89. 3
Patients and/or Relatives	4	1. 1
VA Sponsored	0	0.0
Welfare Only	0	0.0
Welfare and Other Sources	0	0.0
All Other Sources	37	9.6

Table XLV

Destination of Patients Discharged from Psychiatric Residential Treatment Facilities During 2001

	Total	Percent
Total	381	100.0
Deaths	0	0.0
Li ve Di scharges	381	100.0
Returned to Own or Relatives Home	216	56.7
Transferred to Hospital	83	21.8
Transferred to Another Nursing Home	0	0.0
All Others	82	21.5

Table XLVI

Selected Psychiatric Residential Treatment Facility Data by County

	Pati ent Days	Total Admi ssi ons	Total Pati ents <u>Served</u>
Total	60, 549	382	546
DeSoto Hinds Pontotoc Simpson	12, 674 10, 361 17, 411 20, 103	101 65 105 111	133 94 153 166

Distribution of Personal Care Homes by County as of December 31, 2001 De Soto Marshall Benton Alcorn Tisho-2 mingo 2 Гипіса Personal Care Homes ... 190 1 1 4 1 Prentiss Tate 2 Tippah Panola Union Lafayette Lee Coahoma 4 Quitman Itawamba 2 1 1 Pontotoc 9 3 3 Yalobusha Bolivar Tallahatchie Calhoun Chickasaw Monroe 1 4 1 1 2 Grenada Sunflower 3 0 Clay 1 Webster Carroll 2 2 Leflore Mont-Oktibbeha 2 3 gomery Choctaw 8 Vashington 4 Lowndes Humphreys Noxubee Attala Winston Holmes Issa-2 3 2 quena Sharkey Yazoo Neshoba Leake Kemper Madison 1 1 8 Scott Newton Lauderdale 4 Warren Rankin 3 Hinds 3 23 5 Smith Clarke Jasper Claiborne Copiah Simpson 2 3 Wayne Jones Jefferson Covington Law-Lincoln rence Franklin Adams 1 8 4 Jefferson 3 1 4 Davis Amite Pike Marion Lamar Perry Greene Wilkinson 4 3 3 2 Forrest 1 Walthall George Pearl River Stone 4 1 6 Jackson Harrison 8 6 Hancock 1

Map VI

Table XLVII

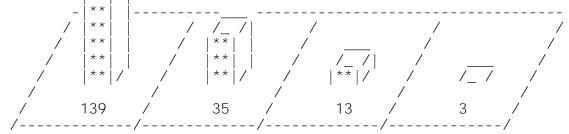
Personal Care Home Bed Count, Patient Census, Patients Served, and New Admissions as of December 31, 2001

	1999	2000	2001
Counties with Personal Care Homes on December 31	: 56	53	57
Personal Care Homes on December 31:	194	203	190
Bed Count on December 31:	4,710	5,013	4, 826
Patients on December 31:	3,074	3, 360	3, 191
Patients Served During the Year:	4, 569	5,028	5, 174
New Admissions During the Year:	2, 115	2,045	1, 983
Live Discharges During the Year:	1, 265	1, 413	1, 462
Deaths During the Year:	230	260	334
Patient Days During the Year:	713, 486	789, 382	917, 944

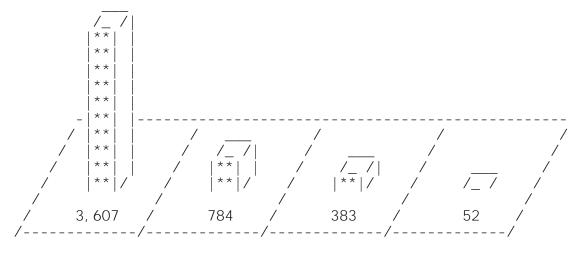
Table XLVIII

Personal Care Home Ownership and Percentage Distribution by Number of Homes and Licensed Beds as of December 31, 2001

	Personal	Care Homes	License	ed Beds
	Number	Percent	Number	<u>Percent</u>
Total	190	100. 0	4, 826	100.0
Proprietary	139	73. 2	3, 607	74. 7
Nonprofit	35	18. 4	784	16. 2
Public	13	6. 8	383	7. 9
Public Leased	3	1. 6	52	1. 1
// ** ** ** **				







Proprietary Nonprofit Public Public Leased Licensed Beds by Type of Ownership

Table XLIX

Personal Care Home Employees and Percentage Distribution By Title and Whether Full-Time or Part-Time as of December 31, 2001

Employees by Type	Tota Number	al Percent		-Time Percent		t-Time <u>Percent</u>
Total	3, 074	100.0	2, 086	100.0	988	100.0
Administrator Clerical R.N. L.P.N. Aide, Orderly Maid, Housekeeper Laundry Worker Dietitian (ADA) Food Service Supervisor Cook, Other Food Worker Physical Therapist Pharmacist Other	172 117 82 264 1, 336 267 57 30 74 452 11 11 201	5.6 3.8 2.7 8.6 43.5 8.7 1.9 1.0 2.4 14.7 0.4 0.4 6.5	161 81 39 180 930 194 36 8 66 254 1 1 135	$\begin{array}{c} 7.\ 7\\ 3.\ 9\\ 1.\ 9\\ 8.\ 6\\ 44.\ 6\\ 9.\ 3\\ 1.\ 7\\ 0.\ 4\\ 3.\ 2\\ 12.\ 2\\ 0.\ 0\\ 0.\ 0\\ 6.\ 5\end{array}$	11 36 43 84 406 73 21 22 8 198 10 10 66	$\begin{array}{c} 1. \ 1 \\ 3. \ 6 \\ 4. \ 4 \\ 8. \ 5 \\ 41. \ 1 \\ 7. \ 4 \\ 2. \ 1 \\ 2. \ 2 \\ 0. \ 8 \\ 20. \ 0 \\ 1. \ 0 \\ 1. \ 0 \\ 6. \ 7 \end{array}$

Table L

Personal Care Home	County	Li censed Beds	Beds Set Up and Staffed
Total		4, 826	4, 229
Al dersgates Personal Care Al pha Personal Care Home Al ternative Personal Care Home Ammons Personal Care Arnol d's Personal Care Home Aston Court Retirement Community Atwood Personal Care Home #1 Atwood Personal Care Home #2 Avonl ea Assisted Living & Retirement Azal ea Place Azal ea Villas Bar-Sel Personal Care Home Bel mont Gardens Bel mont Place Benchark Heal th Care Benndal e Personal Care Home Beverl y Eupora Personal Care Beverl y Heal thcare Amory Beverl y Heal thcare Ripley Beverl y Heal thcare Ruleville Beverl y Heal thcare Southwest Brandon Court Bri ar Hill Rest Home Brooksville Assisted Living Home Brockwood Villa Personal Care Home Bruce Personal Care Bryant's Residential Care Facility Burns Street Assisted Living Camellia Estates Cantrell's Personal Care Home Carrington House The Castin Home Catherine's Personal Care Home Chapman Oaks The Chateau Ray Chateau Ridgel and Retirement Cherub's Personal Care Home Christian Care Assisted Living Christopher's Personal Care Home	Lauderdal e Harri son Jackson Hi nds Adams Pi ke Attal a Lee Wayne Lafayette Mari on Warren Lauderdal e George Webster Monroe Ti ppah Sunfl ower Pi ke Ranki n Ranki n Noxubee Wayne Cal houn Si mpson Hi nds Pi ke Okti bbeha Ti shomi ngo Si mpson Hi nds Hi nds	$\begin{array}{c} 60\\ 14\\ 12\\ 8\\ 15\\ 50\\ 9\\ 22\\ 56\\ 6\\ 24\\ 11\\ 25\\ 7\\ 33\\ 11\\ 1\\ 20\\ 20\\ 11\\ 10\\ 6\\ 4\\ 10\\ 20\\ 21\\ 22\\ 48\\ 15\\ 18\\ 15\\ 18\\ 15\\ 18\\ 15\\ 6\\ 13\\ 15\\ 14\\ 45\\ 10\\ 31\\ 40\\ \end{array}$	$\begin{array}{c} 57\\14\\12\\8\\15\\24\\9\\22\\34\\6\\18\\11\\25\\7\\0\\11\\1\\20\\20\\11\\1\\22\\0\\21\\1\\22\\48\\15\\7\\15\\6\\13\\14\\13\\45\\10\\31\\40\end{array}$

<u>Personal Care Home</u>	County	Li censed Beds	Beds Set Up <u>and Staffed</u>
Church Street Personal Care Home Collegeview Personal Care Home	Pontotoc Lowndes	14 6	14 6
Community Care Inn	Winston	7	7
Cornerstone Personal Care Home	Bolivar	16	16
Cottonwood Manor	Jones	24	23
Country Cottage Assisted Living	Al corn	29	27
Countrywood Plantation	Itawamba	16	16
Covington Ridge Retirement	Covi ngton	29	19
Dogwood Plantation #1	Lee	24	21
Dogwood Plantation #2	Lee	24	22
Dogwood Plantation #3	Lee	24	20
Dogwood Plantation of Corinth	Alcorn	24	19
Dogwood Plantation of Fulton	ltawamba	24	19
Dorcester Arms, Inc.	Jackson	34	34
Dunbar Village Courtyard	Hancock	35	30
Eldercare Personal Care Home	Hinds Novuboo	11	11
Elderly Care Center Erie Personal Care Home	Noxubee Hi nds	15 5	6 5
Fairfield of Batesville	Panol a	32	32
Family Estate Personal Care Home	Lee	10	10
Flowers Glen Personal Care	Coahoma	26	24
Fondren's Personal Care Home	Clay	7	7
Friend's Personal Care Home	Perry	10	10
Garden Suites Assisted Living	Monroe	22	19
The Gardens	Jackson	36	20
The Gardens at Bay Towers	Jackson	48	48
Gautier Personal Čare Home	Jackson	39	32
Gena's Four Seasons Personal Care Home	Hi nds	8	8
George County Retirement Center	George	10	10
Golden Age Care Home	Lowndes	9	9
Gol den Meadow	Clarke	23	20
Gracel and of Grenada	Grenada	38	36
Gracel and of Grenada North	Grenada	36	33
Green Oak Manor	Uni on	12	12
Greenville Residential Care Center	Washi ngton	100	72
H.C. Watkins Memorial Hospital Hartford Place	Clarke Forrost	3 20	3 19
Haven Hall Personal Care Center	Forrest Li ncol n	20 15	19
Haven Hills Personal Care Home	Uni on	12	12
Heri tage House Assi sted Li ving	Warren	41	41
Heri tage House Wing Care	Pontotoc	10	7
Heritage House of Castlewoods	Ranki n	100	72
J			· _

<u>Personal Care Home</u>	County	Li censed Beds	Beds Set Up and Staffed
Heritage Manor Personal Care Hermitage Gardens Hermitage Gardens of Oxford	Lawrence DeSoto Lafayette	12 66 66	12 66 66
Home Place - Arrington Home Place of Columbus	Lowndes Lowndes	42 60	41 60
Indywood	Sunflower	27	24
Indywood Glen	Lefl ore	38	38
Izora's Personal Care Home	Hinds	12	12
JRS Adult Care Center Jamison Personal Care Home	Winston Forrest	9 10	9 10
K & M Sereni ty House	Winston	9	9
Lakewood Personal Care	Lowndes	7	7
The Landmark Community Personal Care Home	Prenti ss	40	40
Langford's Magnolia Personal Care Home	Chi ckasaw	20	20
Lawson Personal Care Home Lou's Personal Care Home	Bolivar Hinds	13 6	13 6
Loyal ton of Biloxi	Harri son	83	83
Loyal ton of Hatti esburg	Forrest	83	76
Madden Memories	Leake	12	12
Magnolia Bend Personal Care Home	Prenti ss	18	17
Magnolia Gardens Assisted Living Magnolia Gardens of Greenville	Jones Washi natan	12 48	12 48
Magnolia House	Washi ngton Adams	48 53	40 32
Magnolia Personal Care	Pearl River	78	40
Magnolia Place	Lamar	15	9
The Magnolia Place	Uni on	39	33
Magnolia Regional Personal Care	Newton	14	14
Magnolia South Personal Care	Newton	18 20	18 20
Majestic Personal Care Home McAllister's Personal Care Home	Jackson Hi nds	11	11
McCoy Personal Care Home	Lauderdal e	15	15
Mitchell Center Personal Care	Lee	60	51
Monroe County Rest Home	Monroe	12	12
Moore Personal Care Home	Hinds	6	6
Myles Retreat Home for the Golden Age Neshoba County Nursing Home	Hi nds Neshoba	43 2	43 2
New Country Living Personal Care Home	Pearl River	14	14
New Dawn Retirement Center	Li ncol n	8	8
Newell Personal Care Home	Lowndes	16	16
North Grove Personal Care Home	Hinds	34	34
Northview Villa Personal Care O'Brian's East Personal Care Home	Jones Okti bbeha	54 22	32 22
U DITATI S EAST PEISUIAI GALE HUIILE	UKTI UDENA		22

Personal Care Home	County	Li censed Beds	Beds Set Up and Staffed
O'Brian's Personal Care Home O'McDougle's Love & Care Home	Okti bbeha Ranki n	12 11	12 11
Oak Hill Personal Care Home	Benton	46	46
Oak Tree Plantation	Monroe	34	34
Old Ladies Home	Madi son	20	20
The Orchard Personal Care Home	Madi son	61	56
Our Place II	Pearl River	9	8
Our Place Personal Care Home	Pearl River	12	8
Parker's Personal Care Home	Hi nds	16	16
Peach Orchard	Hi nds	29	26
Peach Tree Village	Ranki n	71	71
Personal Care Retirement Home	Wayne	11	11
Phillips Personal Care Home	ltawamba	14	14
Pillars of Laurel Dina View Health Care Contor	Jones	52	30
Pine View Health Care Center The Pines in Wiggins	Wayne Stone	3 7	3 7
Pope Personal Care Home	Hinds	6	6
Prosperi ty House	Adams	12	8
Ramsey Springs Village	George	31	31
Ramsey's Personal Care Home	Hinds	12	12
Restoration Adult ECF	Jackson	11	11
Ridgeland Point Assisted Living	Madi son	100	67
Riggs Manor Retirement Community	Hi nds	32	26
Ri verbi rch Resi dence	Lee	15	15
Rosewood Residence	Lee	75	53
Samaritan Garden Personal Care Home	Lee	30	25
Sandy Hook Estate Personal Care Home	Marion	14	14
Scribners Personal Care Home	Okti bbeha	18	18
Seashore Personal Care Seasons	Harri son Madi son	50 34	50 34
Serenity Personal Care Home	Li ncol n	9	9
Settler's Point	Jackson	10	10
Shady Oaks Personal Care	Li ncol n	10	10
Shady Oaks of Carriere	Pearl River	11	9
Silverleaf Manor	Lauderdal e	80	35
Smith Manor	George	9	9
Soul angi ana PI ace	Wayne	10	9
Southern Living Specialty Care	Wayne	6	6
Southern Magnolia Estates	Ti shomi ngo	31	31
Southern Magnolia Estates, II	Ti shomi ngo	18	10
Southern Pines Assisted Care	Pearl River	20	20
Southern Plantation Personal Care Home	Wayne	8	8

Personal Care Home	County	Li censed Beds	Beds Set Up and Staffed
St. Catherine's Village Campbell Cove St. Catherine's Village Marian Hall St. David's Personal Care Home Stanford House Personal Care Star B Personal Care Home Strickland's Personal Care Home Sunshine Inn Tender Love and Care Tishomingo Community Living Center Total Care Trace Pointe Retirement & Assisted Living Trinity Personal Care Twin Oaks at Pass Christian Vicker's Personal Care Home Waverly Care Home Wellington Place of Greenville Well's Personal Care Home Wesley Meadows Retirement Community Westchester Personal Care Home Willow Creek Retirement Center Windham House Windham House of Hattiesburg Woodland Court Personal Care	Madi son Madi son Hi nds Grenada Mari on Hi nds Uni on Forrest Ti shomi ngo Wayne Hi nds Lowndes Harri son Webster Cl ay Washi ngton Hi nds DeSoto Harri son Hi nds Pontotoc Lamar Newton	$36 \\ 60 \\ 8 \\ 7 \\ 23 \\ 6 \\ 18 \\ 14 \\ 35 \\ 10 \\ 88 \\ 62 \\ 61 \\ 13 \\ 21 \\ 55 \\ 5 \\ 30 \\ 23 \\ 21 \\ 40 \\ 37 \\ 24$	36 60 8 7 23 6 18 14 35 8 8 6 49 25 13 21 52 5 22 18 21 40 37 23
Yal obusha County Assisted Living	Yal obusha	2	2

2001 Personal Care Home Licensed Beds, Occupancy Rates and Average Length of Stay

<u>Personal Care Home</u>	Li censed Beds	Occupancy Rate	Average Daily <u>Census</u>
Total	4, 826	68.27*	2, 514. 92
Adams County Arnold's Personal Care Home Magnolia House Prosperity House	80 15 53 12	56. 26 83. 84 52. 79 37. 12	45. 01 12. 58 27. 98 4. 45
Alcorn County Country Cottage Assisted Living Dogwood Plantation of Corinth	53 29 24	79.04 80.59 77.18	41.89 23.37 18.52
Attala County Atwood Personal Care Home #1 Atwood Personal Care Home #2	31 9 22	88.66 91.54 89.36	27.48 7.82 19.66
Benton County Oak Hill Personal Care Home	46	91.97	42.31
Bolivar County Cornerstone Personal Care Home Lawson Personal Care Home	29 16 13	N/A 75.55	N/A 9.82
Calhoun County Bruce Personal Care	20	56.52	11.30
Chickasaw County Langford's Magnolia Personal Care Home	20	85.97	17. 19
Clarke County Golden Meadow H.C. Watkins Memorial Hospital	26 23 3	75.43 N/A 75.43	2.26 N/A 2.26
Clay County Fondren's Personal Care Home Waverly Care Home	28 7 21	74. 55 77. 81 73. 46	20. 87 5. 45 15. 43
Coahoma Flowers Glen Personal Care	26	79.35	20. 63

*Based on 3,684 licensed beds

Personal Care Home	Li censed Beds	Occupancy Rate	Average Daily Census
Covington County Covington Ridge Retirement	29	N/A	N/A
DeSoto County	96	78. 03	23.41
Hermitage Gardens	66	N/A	N/A
Wesley Meadows Retirement Community	30	78. 03	23.41
Forrest County	127	80.49	82.90
Hartford Place	20	95.00	19.00
Jamison Personal Care Home	10	N/A	N/A
Loyalton of Hattiesburg	83	76.99	63.90
Tender Love and Care	14	N/A	N/A
George County	50	N/A	N/A
George County Retirement Center	10	N/A	N/A
Ramsey Springs Village	31	N/A	N/A
Smith Manor	9	N/A	N/A
Grenada County	81	85. 14	68. 96
Graceland of Grenada	38	89. 11	33. 86
Graceland of Grenada North	36	78. 43	28. 24
Stanford House Personal Care	7	98. 08	6. 87
Hancock County Dunbar Village Courtyard	35	65.14	22.80
Harrison County	246	70. 16	156.45
Alpha Personal Care Home	14	46. 36	6.49
Chapman Oaks	15	67. 85	11.01
Loyalton of Biloxi	83	91. 62	76.04
Seashore Personal Care	50	84. 89	42.45
Twin Oaks at Pass Christian	61	33. 55	20.46
Westchester Personal Care Home	23	N/A	N/A

Personal Care Home	Li censed Beds	Occupancy Rate	Average Daily <u>Census</u>
Hinds County Ammons Personal Care Burns Street Assisted Living Catherine's Personal Care Home Central MS Personal Care Home El dercare Personal Care Home Erie Personal Care Home Gena's Four Seasons Personal Care Home Izora's Personal Care Home McAllister's Personal Care Home Moore Personal Care Home Moore Personal Care Home Myles Retreat Home for the Golden Age North Grove Personal Care Home Parker's Personal Care Home Parker's Personal Care Home Ramsey's Personal Care Home Riggs Manor Retirement Community St. David's Personal Care Home Trace Pointe Retirement & Assisted Living Wells Personal Care Home Willow Creek Retirement Center	408 8 22 6 13 11 5 8 12 6 11 6 43 34 16 29 6 12 32 8 6 88 5 21	84.54 N/A N/A N/A N/A 69.24 N/A N/A N/A 65.80 N/A N/A 65.80 N/A N/A 99.06 N/A N/A 99.06 N/A N/A 86.19 79.71 N/A 38.86 89.61 N/A N/A	144. 46 N/A N/A N/A N/A N/A N/A N/A N/A N/A N/A
Itawamba County	54	63.82	24. 25
Countrywood Plantation	16	N/A	N/A
Dogwood Plantation of Fulton	24	77.53	18. 61
Phillips Personal Care Home	14	40.31	5. 64
Jackson County	210	74.13	147.52
Alternative Personal Care Home	12	98.58	11.83
Dorcester Arms, Inc.	34	87.04	29.59
The Gardens	36	51.33	18.48
The Gardens at Bay Towers	48	86.76	41.65
Gautier Personal Care Home	39	63.05	24.59
Majestic Personal Care Home	20	57.10	11.42
Restoration Adult ECF	11	N/A	N/A
Settler's Point	10	99.62	9.96

Personal Care Home	Li censed Beds	Occupancy Rate	Average Dai I y Census
Jones County	142	52.78	68. 62
Cottonwood Manor	24	86.89	20. 85
Magnolia Gardens Assisted Living	12	N/A	N/A
Northview Villa Personal Care	54	43.12	23. 28
Pillars of Laurel	52	47.08	24. 48
Lafayette County	90	N/A	N/A
Azalea Villas	24	N/A	N/A
Hermitage Gardens of Oxford	66	N/A	N/A
Lamar County	52	92.83	34.35
Magnolia Place	15	N/A	N/A
Windham House of Hattiesburg	37	92.83	34.35
Lauderdale County	188	58.05	110. 86
Aldersgates Personal Care	60	95.81	57. 49
Benchmark Health Care	33	19.88	6. 56
McCoy Personal Care Home	15	67.40	10. 11
Silverleaf Manor	80	45.88	36. 70
Lawrence County Heritage Manor Personal Care	12	N/A	N/A
Leake County Madden Memories	12	45.66	5.48
Lee County	318	74.26	161.88
Avonlea Assisted Living & Retirement	56	46.43	26.00
Dogwood Plantation #1	24	82.10	19.70
Dogwood Plantation #2	24	80.82	19.40
Dogwood Plantation #3	24	69.58	16.70
Family Estate Personal Care Home	10	N/A	N/A
Mitchell Center Personal Care	60	100.00	60.00
Riverbirch Residence	15	N/A	N/A
Rosewood Residence	75	N/A	N/A
Samaritan Garden Personal Care Home	30	66.93	20.08
Leflore County Indywood Glen	38	82. 61	31.39

<u>Personal Care Home</u>	Li censed Beds	Occupancy Rate	Average Dai I y <u>Census</u>
Lincoln County	42	69. 23	23.54
Haven Hall Personal Care Center	15	59. 25	8.89
New Dawn Retirement Center	8	N/A	N/A
Serenity Personal Care Home	9	77. 78	7.00
Shady Oaks Personal Care	10	76. 52	7.65
Lowndes County	212	81.03	137.75
Cherub's Personal Care Home	10	N/A	N/A
Collegeview Personal Care Home	6	99.63	5.98
Golden Age Care Home	9	N/A	N/A
Home Place - Arrington	42	78.06	32.78
Home Place of Columbus	60	83.31	49.99
Lakewood Personal Care	7	N/A	N/A
Newell Personal Care	16	N/A	N/A
Trinity Personal Care	62	79.03	49.00
Madison County	387	70.56	241. 33
Chateau Ridgeland Retirement	45	N/A	N/A
Old Ladies Home	20	95.99	19. 20
The Orchard Personal Care Home	61	68.22	41. 62
Ridgeland Point Assisted Living	100	69.55	69. 55
St. Catherine's Village Campbell Cove	36	98.01	35. 28
St. Catherine's Village Marian Hall	60	88.46	53. 08
Seasons	34	16.50	5. 61
Marion County	48	89.65	43. 03
Bar-Sel Personal Care Home	11	90.91	10. 00
Sandy Hook Estate, Personal Care Home	14	85.93	12. 03
Star B Personal Care Home	23	91.30	21. 00
Marshall County Christopher's Personal Care Home	40	N/A	N/A
Monroe County	88	83.59	28. 15
Beverly Healthcare Amory	20	N/A	N/A
Garden Suites Assisted Living	22	73.96	16. 27
Monroe County Rest Home	12	98.97	11. 88
Oak Tree Plantation	34	N/A	N/A
Neshoba County Neshoba County Nursing Home	2	100.00	2.00

<u>Personal Care Home</u>	Li censed Beds	Occupancy Rate	Average Daily <u>Census</u>
Newton County	56	75. 12	42.06
Magnolia Regional Personal Care	14	85. 52	11.97
Magnolia South Personal Care	18	64. 49	11.61
Woodland Court Personal Care	24	77. 02	18.48
Noxubee County	25	38. 00	10. 46
Brooksville Assisted Living Home	10	18. 66	1. 86
Elderly Care Center	15	57. 35	8. 60
Oktibbeha County	67	85.67	57.40
Cantrell's Personal Care Home	15	91.62	13.74
O'Brian's Personal Care Home	12	91.80	11.02
O'Brian's East Personal Care Home	22	74.07	16.30
Scribners Personal Care Home	18	90.79	16.34
Panola County Fairfield of Batesville	32	91.84	29.39
Pearl River County	144	55.93	74.39
Magnolia Personal Care	78	47.79	37.28
New Country Living Personal Care Home	14	75.97	10.64
Our Place Personal Care Home	12	50.57	6.07
Our Place II	9	46.24	4.16
Shady Oaks of Carriere	11	N/A	N/A
Southern Pines Assisted Care	20	81.19	16.24
Perry County Friend's Personal Care Home	10	N/A	N/A
Pike County	108	57.88	62.51
Aston Court Retirement Community	50	41.08	20.54
Beverly Healthcare Southwest	10	20.00	2.00
Camellia Estates	48	83.27	39.97
Pontotoc County	64	49.83	19. 93
Church Street Personal Care Home	14	N/A	N/A
Heritage House Wing Care	10	N/A	N/A
Windham House	40	49.83	19. 93
Prentiss County The Landmark Community Personal Care Home Magnolia Bend Personal Care Home	58 40 18	47.06 N/A	18.82 N/A

Personal Care Home	Li censed Beds	Occupancy Rate	Average Daily <u>Census</u>
Rankin County	192	69.41	125.63
Brandon Court	6	69.00	4.14
Briar Hill Rest Home	4	61.92	2.48
Heritage House of Castlewoods	100	72.04	72.04
O'McDougle's Love & Care Home	11	N/A	N/A
Peach Tree Village	71	66.16	46.97
Simpson County	50	87.63	43.82
Bryant's Residential Care Facility	21	94.36	19.82
The Castin Home	15	86.67	13.00
The Chateau Ray	14	78.57	11.00
Stone County The Pines in Wiggins	7	N/A	N/A
Sunflower County Beverly Healthcare Ruleville Indywood	38 11 27	N/A 89.50	N/A 24.39
Tippah County Beverly Healthcare Ripley	20	44.49	8.90
Tishomingo County	102	25.00	12.60
Carrington House	18	28.79	5.18
Southern Magnolia Estates	31	N/A	N/A
Southern Magnolia Estates, II	18	N/A	N/A
Tishomingo Community Living Center	35	21.20	7.42
Union County	81	74.85	22.46
Green Oak Manor	12	78.72	9.45
Haven Hills Personal Care Home	12	N/A	N/A
The Magnolia Place	39	N/A	N/A
Sunshine Inn	18	72.27	13.01
Warren County	73	90. 73	59.88
Belmont Gardens	25	96. 27	24.07
Belmont Place	7	N/A	N/A
Heritage House Assisted Living	41	87. 34	35.81

Personal Care Home	Li censed Beds	Occupancy Rate	Average Daily Census
Washington County Greenville Residential Care Center Magnolia Gardens of Greenville Wellington Place of Greenville	203 100 48 55	39. 22 10. 24 75. 82 64. 57	82. 14 10. 24 36. 39 35. 51
Wayne County Azalea Place Brookwood Villa Personal Care Home Personal Care Retirement Home Pine View Health Care Center Soulangiana Place Southern Living Specialty Care Southern Plantation Personal Care Home Total Care	78 6 24 11 3 10 6 8 10	N/A 77.37 N/A N/A N/A N/A N/A N/A	N/A 18.57 N/A N/A N/A N/A N/A
Webster County Beverly Eupora Personal Care Vicker's Personal Care Home	14 1 13	52.26 N/A	5.10 N/A
Winston County Community Care Inn JRS Adult Care Center K & M Serenity House	25 7 9 9	44.77 N/A N/A	3. 13 N/A N/A
Yalobusha County Yalobusha County Assisted Living	2	100.00	2.00

Table LII

Personal Care Home Bed Count by County and Type of Accommodation as of December 31, 2001

	Li censed Bed			Semi -	
<u>County</u>	Total	Total	Pri vate	Private	Ward
Total	4, 826	4, 229	2,780	1, 028	421
Adams Al corn	80 53	55 46	35 42	16 4	4 0
Ami te	0	40 0	0	0	0
Attala	31	31	25	6	0
Benton	46	46	5	6	35
Bolivar	29	29	5	0	24
Cal houn	20	20	14	6	0
Carrol I Chi akasaw	0	0	0 11	0 2	0 7
Chickasaw Choctaw	20 0	20 0	0	20	0
Cl ai borne	0	0	0	0	0
Clarke	26	23	9	14	0
Clay	28	28	20	8	0
Coaĥoma	26	24	24	0	0
Copi ah	0	0	0	0	0
Covi ngton	29	19	19	0	0
DeSoto	96	88	68	20	0
Forrest Franklin	127 0	119 0	92 0	14 0	13 0
George	61	61	26	22	13
Greene	0	0	0	0	0
Grenada	81	76	70	6	Ō
Hancock	35	30	30	0	0
Harri son	246	204	172	26	6
Hinds	408	397	146	138	113
Hol mes	0	0	0	0	0
Humphreys	0 0	0 0	0 0	0 0	0 0
lssaquena Itawamba	54	49	33	10	6
Jackson	210	187	108	46	33
Jasper	0	0	0	0	0
Jefferson	0	0	0	0	0
Jeff Davis	0	0	0	0	0
Jones	142	97	85	12	0
Kemper	0	0	0	0	0
Lafayette	90 52	84	62 40	22	0 0
Lamar Lauderdale	52 188	46 107	40 82	6 10	0 15
Lawrence	12	107	4	8	0
Leake	12	12	6	6	0
	· _	· -	5	5	5

Table LII

Personal Care Home Bed Count by County and Type of Accommodation as of December 31, 2001

Table LIII

Personal Care Home Bed Count and Percentage Distribution by Type of Accommodatioan as of December 31, 2001

	Total	Percent
Licensed Bed Capacity	4, 826	100.0
Total Beds Set Up	4, 229	87.6
Pri vate	2, 780	65.7
Semi-Private	1, 028	24.3
Ward	421	10.0
Ward	421	10.0

Table LIV

Personal Care Homes by Bed Size as of December 31, 2001

	Total	Percent
Total	190	100.00
<15	79	41.58
15 to 29	52	27.37
30 to 44	28	14.74
45 to 59	12	6. 32
>=60	19	10.00

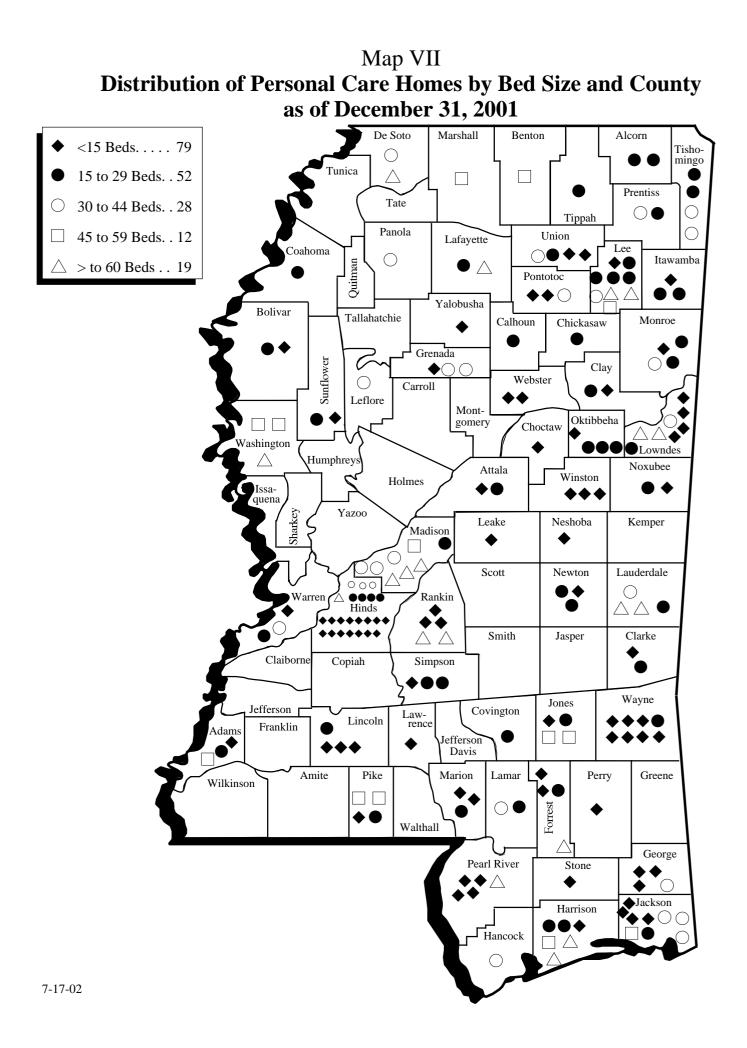


Table LV

Personal Care Homes by Bed Size and County as of December 31, 2001

	< 15	15 to 29	30 to 44	45 to 59	>=60	Total
Pontotoc Prentiss Rankin Simpson Stone	2 0 3 1	0 1 0 2	1 1 0 0	0 0 0 0 0	0 0 2 0	3 2 5 3
Stone Sunflower Tippah Tishomingo Union	1 0 0 2	0 1 1 2 1	0 0 2 1	0 0 0 0	0 0 0 0	1 2 1 4 4
Warren Washington Wayne Webster Winston Yalobusha	1 0 7 2 3 1	1 0 1 0 0 0	1 0 0 0 0	0 2 0 0 0 0	0 1 0 0 0	3 3 8 2 3 1

Personal Care Homes by Bed Size and County as of December 31, 2001

Table LVI

Patients Served during 2001 in Personal Care Homes by Age Group and Sex

Age	Total	Percent
Total	5, 174	100.0
<18	0	0.0
18 to 44	222	4.3
45 to 64	358	6.9
65 to 74	424	8.2
75 to 84	1, 977	38.2
>=85	2, 193	42.4
Sex	Total	Percent
Total	5, 174	100. 0
Male	1, 384	26.8
Femal e	3, 790	73.2

Table LVII

Number of Personal Care Home Patients by Sex in 2001

	Total	Male	Femal <u>e</u>
Total Patients December 31, 2000	3, 191	789	2, 402
New Admissions 2001	1, 983	595	1, 388
Live Discharges 2001	1, 462	414	1, 048
Deaths	334	102	232
Total Patients December 31, 2001	3, 378	868	2, 510

Table XVIII

Ambulation Status of Patients in Personal Care Homes as of December 31, 2001 and Total Days of Patient Care During 2001

	Total	Percent
Total Patients	3, 382	100.0
Ambulant Patients	3, 273	96.8
Non-ambul ant Patients	109	3. 2
Total Patient Days	917, 944	

Table LIX

2001 Personal Care Home Admissions

	Total	Percent
Total	1, 983	100.0
Hospi tal	499	25.2
Another Nursing Home	194	9.8
Own or Relative's Home	1, 028	51.8
Other	262	13. 2

Table LX

2001 Personal Care Home Admissions by Fee Source

	Total	Percent
Total	1, 983	100.0
Medi care	0	0.0
Medi cai d	0	0.0
Patients and/or Relatives	1, 904	96.0
VA Sponsored	5	0.3
Welfare only	8	0.4
Welfare and Other Sources	1	0.0*
ALL Other Sources	65	3. 3

*Less than 0.005 percent

Table LXI

Destination of Patients Discharged from Personal Care Homes During 2001

	Total	Percent
Total	1, 796	100.0
Deaths	334	18.6
Li ve Di scharges	1, 462	81.4
Returned to Own or Relatives Home	383	26. 2
Transferred to Hospital	338	23. 1
Transferred to Another Nursing Home	559	38.2
All Others	182	12.4

Table LXII

	Patient Days	Total Admi ssi ons	Total Pati ents <u>Served</u>
Total	917, 944	1, 983	5, 174
Adams Al corn Attal a Benton Bol i var Cal houn Chi ckasaw Cl arke Cl ay Coahoma Covi ngton DeSoto Forrest George Grenada Hancock Harri son Hi nds I tawamba Jackson Jones Lafayette Lamar Lauderdal e Lawrence Leake Lee Lefl ore Li ncol n Lowndes Madi son Mari on Marshal I Monroe Neshoba Newton Noxubee Okti bbeha Panol a	$\begin{array}{c} 16, 429\\ 15, 291\\ 10, 032\\ 15, 442\\ 3, 585\\ 4, 126\\ 6, 276\\ 826\\ 7, 619\\ 7, 530\\ 0\\ 8, 544\\ 30, 259\\ 0\\ 25, 172\\ 8, 321\\ 57, 107\\ 52, 767\\ 8, 852\\ 53, 845\\ 25, 045\\ 0\\ 12, 537\\ 39, 835\\ 25, 045\\ 0\\ 12, 537\\ 39, 835\\ 0\\ 2, 000\\ 59, 088\\ 11, 458\\ 8, 592\\ 50, 278\\ 88, 086\\ 15, 706\\ 0\\ 10, 373\\ 730\\ 15, 354\\ 3, 293\\ 20, 950\\ 10, 727\\ \end{array}$	$ \begin{array}{c} 39\\ 40\\ 17\\ 23\\ 2\\ 6\\ 8\\ 4\\ 18\\ 7\\ 6\\ 65\\ 53\\ 9\\ 44\\ 18\\ 91\\ 152\\ 30\\ 78\\ 63\\ 35\\ 25\\ 54\\ 6\\ 6\\ 133\\ 28\\ 28\\ 89\\ 146\\ 16\\ 25\\ 34\\ 0\\ 29\\ 5\\ 35\\ 25\\ 54\\ 54\\ 6\\ 54\\ 54\\ 54\\ 54\\ 54\\ 54\\ 55\\ 54\\ 54\\ 55\\ 54\\ 54$	$\begin{array}{c} 85\\ 71\\ 45\\ 71\\ 25\\ 19\\ 28\\ 32\\ 41\\ 31\\ 25\\ 115\\ 170\\ 54\\ 108\\ 42\\ 257\\ 439\\ 42\\ 221\\ 133\\ 84\\ 68\\ 167\\ 12\\ 14\\ 346\\ 51\\ 61\\ 254\\ 411\\ 51\\ 47\\ 94\\ 2\\ 72\\ 16\\ 100\\ 52\end{array}$
Pearl River Perry	27, 149 0	53 1	137 11

Selected Personal Care Home Facility Data

		one ruerriy	Total
	Patient	Total	Patients
	Days	Admi ssi o	
	<u>,</u>		
Pi ke	22, 816	46	103
Pontotoc	7, 275	22	63
Prenti ss	6, 871	16	50
Ranki n	45,855	85	215
Simpson	15, 993	6	55
Stone	0	3	3
Sunflower	8, 901	12	32
Ti ppah	3, 248	12	19
Ti shomi ngo	4, 133	36	86
Uni on	8, 196	35	84
Warren	21, 856	32	77
Washi ngton	29, 061	91	161
Wayne	6, 778	25	79
Webster	1, 863	8	23
Winston	1, 144	8	18
Yal obusha	730	0	2

Selected Personal Care Home Facility Data

INSTRUCTIONS FOR PREPARATION

OF

ANNUAL REPORT FOR INSTITUTION FOR THE AGED OR INFIRM

PAGE 1

The information to be entered on Page 1 is mostly self-explanatory with the possible exception of the section regarding "Number of employees as of December 31, 2001." Only those workers who are employees of the institution and are paid by the institution should be shown. A full-time employee is one who works approximately forty (40) hours per week in the institution. A consultant should be counted as part-time.

In reporting the number of employees for the distinct parts - report only those employees that staff the distinct part.

PAGE 2

SECTION A. Number of patients by race and sex.

- Line 1. Enter number of patients in the facility at midnight on date shown. Enter race and sex in appropriate column. The entries on Line 1 must correspond with Line 5 of the 2000 report.
- Line 2. Enter number of patients admitted during the year by race and sex. It is possible that a person might have been admitted more than one time during the year.
- Line 3. Enter live discharges by race and sex.
- Line 4. Enter number of patients by race and sex who died in the facility.
- Line 5. Enter the number of patients by race and sex who were in the facility at midnight on date shown. The figures shown on Line 5 must equal the total of Lines 3 and 4 subtracted from the total of Lines 1 and 2. These figures must check both horizontally and vertically.
- SECTION B. Source of fees at the time of admission for all patients admitted in 2001.

The source of fees for patients in 2001 will be the admissions in Section A, Line 2. Enter source of fees for payment at the time of admission. The total shown in Section B, Line 8, must be identical to the total shown in Section A, Line 2. Do not make any entry on Line 7 that will apply in Lines 1 through 6. Explain any entry on line 7 in "Remarks/Comments" section below. SECTION C. Place from which patients were admitted in 2001.

Enter number of patients admitted from each of the places shown. Do not make any entry on Line 4 that will apply in Lines 1 through 3. Explain any entry on Line 4 in "Remarks/Comments" section below.

SECTION D. Number of patients served by age group during 2001

Show all patients served during the calendar year of 2001 in the appropriate age and sex group. This will be the same number of patients shown in Section A, Lines 1 and 2. Line 7 must equal the total of Lines 1 and 2 in Section A.

SECTION E. Total days of patient care rendered by facility during 2001.

Each day that a patient is in the facility is considered a patient day. Section E is the total of days for all patients served during the day.

SECTION F. Ambulation status of patients in the facility on December 31, 2001.

Note that Section F asks for ambulation status on one particular day, December 31, 2001. The total on Line 3 must be the same as the total on Line 5, Section A.

SECTION G. Disposition of live discharges in 2001.

Enter number of patients who were discharged from the facility to each of the places shown. Explain any entry on Line 4 in "Remarks/Comments" section below. The total shown on Line 5 must be the same as shown on Line 3 in Section A.

Please keep a copy of the completed annual report for reference in completing next year's report.

2001 ANNUAL REPORT

NAME OF INSTITUTION:	
STREET ADDRESS:	
CI TY:ZI P COUI	NTY TELEPHONE NO
NAME OF LICENSEE:	FAX NO
NAME OF ADMINISTRATOR:	
Classification of License 12/31/01S Ownership of Fac. 12/31/01Public Medicare Cert BedsMedicaid Cen	NFICF/MRPSY/RESPersonal Care _Public Leased Non-profitProprietary rt BedsTotal Licensed Beds
Bed count-number of beds installed or se (total number of beds should not exceed	et up for patients or residents on 12-31-01 bed capacity shown on license).
Number of rooms with 3 beds on 12/31/01 Number of rooms with 4 beds on 12/31/01 Number of rooms with 5 or more beds on	1; Number of beds; ; Number of beds; ; Number of beds; 12/31/01; Number of beds; ; Number of beds; 0 in all rooms on 12/31/01;
Number of employees as of 12/31/01. Encategory in which he or she functions. Licensed practical nurse functions as an line and indicate whether an R.N. or L.I part-time.	If a registered professional nurse or a n administrator, enter on administrator
CATEGORY FULL-TIME PART-TIME	FULL-TIME PART-TIME
CLERI CAL R. N. ' S L. P. N. ' S AI DES & ORDERLI ES	DI ETI TI AN (ADA) FOOD SERVI CE SUPERVI SOR COOKS & FOOD WORKERS PHYSI CAL THERAPI ST PHARMACI ST OTHER WORKERS TOTAL EMPLOYEES
List as of 12/31/01 ALL R.N.'s by name, all L.P.N.'s by name, license number and function as a nurse.	registration number and shift worked and d shift worked. List only those who
NAME REG. NO. FOR I	R.N. LIC. NO. FOR L.P.N. SHIFT WORKED

SECTION A. NUMBER OF PATIENTS BY RACE A BLACK WHI	ND SEX TE OTHER BLACK WHI TE OTHER
MALES MAL 1. Total Patients 12/31/00 2. New admissions 2001 3. Live discharges 2001 4. Died	ES MALES FEMALES FEMALES
SECTION B. SOURCE OF FEES AT TIME OF ADMISSION FOR PATIENTS ADMITTED IN 2001	SECTION E. TOTAL days of patient care rendered by facility during 2001
 Medicaid Patients and/or relatives VA sponsored Welfare only Welfare and other sources Other (specify) TOTAL admissions in 2001 	SECTION F. AMBULATION STATUS OF PATIENTS IN HOME AS OF 12/31/01 1. Ambulant
SECTION C. PLACE FROM WHICH PATIENTS WERE ADMITTED IN 2001.	SECTION G. DISPOSITION OF LIVE DISCHARGES IN 2001.
 Hospital Another nursing home Own or relative's home Other (specify) TOTAL admissions in 2001 	 Returned to own or relative's home Transferred to a hospital Transferred to another nursing home Other (specify) TOTAL live discharges in 2001
SECTION D. NUMBER OF PATIENTS SERVED DURING 2001 BY AGE GROUP:	
1. Under 18 years 2. 18 - 44 years 3. 45 - 64 years 4. 65 - 74 years	6. 85 years and older 7. TOTAL patients served
Minimum Rate \$ per month:	maximum rate \$ per month.
Please attach current rate schedule.	
Remarks:	
I certify that the above information is Date,	correct to the best of my knowledge. Signed

Nursing Homes, Bed Count, Patient Census, Patients Served, And New Admissions by Type of Nursing Home and Year All as of December 31, 1961-1998

Item and Type of Institution	1961	1962	1963	1964	1965
Counties with Institutions on December 31	36	36	39	39	39
Institutions on December 31:	96	97	102	99	93
Intensive Nursing Care Skilled Nursing Care Intermediate Nursing Care	* *	* * *	* * *	* *	* * *
Bed Count on December 31:	2, 626	2, 699	2, 797#	2, 811#	2, 853
Intensive Nursing Care Skilled Nursing Care Intermediate Nursing Care	* *	* * *	* * *	* *	* *
Patients on December 31:	1, 958	2, 107	2,221#	2, 349	2, 382
Intensive Nursing Care Skilled Nursing Care Intermediate Nursing Care	* * *	* *	* * *	* * *	* *
Patients Served during Year:	3, 702	4,025	4,063#	4, 259#	4, 234
Intensive Nursing Care Skilled Nursing Care Intermediate Nursing Care	* * *	* * *	* * *	* * *	* *
New Admissions During Year:	2,002	2, 081	1, 977#	2,084#	1, 981
Intensive Nursing Care Skilled Nursing Care Intermediate Nursing Care	* * *	* *	* * *	* * *	* *

* Institutions were not classified by type until 1966.

Excludes beds or patients in one home for which no information was available.

1961-1998 Continued

Item and Type of Institution	1966	1967	1968	1969	1970
Counties with Institutions on December 31:	37	40	42	47	51
Institutions on December 31:	64	69	83	94	104
Intensive Nursing Care Skilled Nursing Care Intermediate Nursing Care	2 19 43	2 33 34	2 51 30	3 63 28	2 72 30
Bed Count on December 31:	2,838	3, 230	4,314	5, 334	6, 126
Intensive Nursing Care Skilled Nursing Care Intermediate Nursing Care	140 957 1, 741	141 1, 848 1, 241	171 3, 008 1, 135	275 3, 954 1, 105	167 4, 736 1, 223
Patients on December 31:	2, 202	2,809	3, 642	4,064	4, 995
Intensive Nursing Care Skilled Nursing Care Intermediate Nursing Care	47 648 1, 507	98 1, 631 1, 080	115 2, 592 935	160 2, 971 933	91 3, 861 1, 043
Patients Served during Year:	3, 846	5,610	7, 759	9, 806	11, 059
Intensive Nursing Care Skilled Nursing Care Intermediate Nursing Care	90 1, 138 2, 618	302 3, 502 1, 806	527 5, 756 1, 476	590 7, 791 1, 425	450 9, 012 1, 597
New Admissions During Year:	1, 894	3, 455	4, 956	6, 194	7,016
Intensive Nursing Care Skilled Nursing Care Intermediate Nursing Care	67 620 1, 207	249 2, 497 709	429 4, 029 498	475 5, 198 521	379 6, 089 548

1961-1998 Continued

Item and Type of Institution	1971	1972	1973	1974	1975
Counties with Institutions on December 31:	52	53	54	60	61
Institutions on December 31:	109	112	114	126	130
Intensive Nursing Care Skilled Nursing Care Intermediate Nursing Care	1 73 35	1 79 32	1 84 29	1 99 26	1 102 27
Bed Count on December 31:	6, 710	7,072	7,346	8, 159	8, 821
Intensive Nursing Care Skilled Nursing Care Intermediate Nursing Care	63 4, 925 1, 722	64 5, 426 1, 582	5,901	6, 792	7,308
Patients on December 31:	5,859	5,866	6, 980	7,737	8, 384
Intensive Nursing Care Skilled Nursing Care Intermediate Nursing Care	37 4, 263 1, 559	31 4, 953 1, 444	5,667		
Patients Served during Year:	11, 775	11, 460	12, 382	13, 572	14, 130
Intensive Nursing Care Skilled Nursing Care Intermediate Nursing Care	82 9, 348 2, 345	55 9, 222 2, 183	64 10, 441 1, 877	11, 728	
New Admissions During Year:	6, 898	5,667	5, 923	6, 345	6, 559
Intensive Nursing Care Skilled Nursing Care Intermediate Nursing Care	43 6, 020 835	18 4, 868 781			

1961-1998 Continued

Item and Type of Institution	1976	1977	1978	1979	1980
Counties with Institutions on December 31:	63	66	67	67	68
Institutions on December 31:	146	151	158	163&	165
Intensive Nursing Care Skilled Nursing Care Intermediate Nursing Care	1 110 35		0 126 32	0 130 32	
Bed Count on December 31:	10, 393	11, 220	12, 399	13, 417	14, 038
Intensive Nursing Care Skilled Nursing Care Intermediate Nursing Care	41 8, 046 2, 306	0 8, 763 2, 457	0 9, 946 2, 453	0 10, 920 2, 497	0 11, 032 3, 006
Patients on December 31:	9,740	10, 600	11, 760+	12, 812	13, 093*
Intensive Nursing Care Skilled Nursing Care Intermediate Nursing Care	7,665	0 8, 357 2, 243	0 9, 531 2, 229	0 10, 474 2, 338	10, 631
Patients Served during Year:	15, 941	17, 161	18, 881+	19, 925	19, 721*#
Intensive Nursing Care Skilled Nursing Care Intermediate Nursing Care	51 12, 790 3, 100	13, 936	0 15, 728 3, 153	16, 724	16, 319
New Admissions During Year:	7,649	7,478	8, 432+	8, 148	7, 185*#
Intensive Nursing Care Skilled Nursing Care Intermediate Nursing Care	5, 916	0 6, 156 1, 322	7,180	0 6, 970 1, 178	5,867

& - Excludes patients in three facilities for which no information was available.

+ - In the original 1979 report four facilities which closed during the year were inadvertently included.
* - Excludes patients in two facilities for which no information

was available.

- Includes patients from one facility which closed during the year.

Item and Type of Nursing Home	1981	1982	1983	1984
Counties with Nursing Homes on December 31:	72	72	72	72
Nursing Homes on December 31:	163	165	167	170
Skilled Nursing Care Intermediate Nursing Care Skilled/Intermediate	32 29 102	32 27 106	32 28 107	35 31 104
Bed Count on December 31:	13, 455	13, 793	14, 091	14, 171
Skilled Nursing Care Intermediate Nursing Care Skilled/Intermediate	2, 122 1, 730 9, 603	2, 285 1, 659 9, 849	2, 290 1, 778 10, 023	2, 021
Patients on December 31:	12, 961	13, 456	13, 807	13, 796
Skilled Nursing Care Intermediate Nursing Care Skilled/Intermediate	1, 998 1, 636 9, 327	2, 236 1, 586 9, 634		
Patients Served During the Year:	19, 753	19, 866	19, 813	20, 904
Skilled Nursing Care Intermediate Nursing Care Skilled/Intermediate	3, 401 2, 453 13, 899	3, 524 2, 387 13, 955		2, 945
New Admissions During the Year:	7, 573	6, 831	6, 351	7,214
Skilled Nursing Care Intermediate Nursing Care Skilled/Intermediate	1, 408 904 5, 261	1, 315 853 4, 663	1, 111 857 4, 383	1, 700 1, 099 4, 415

Item and Type of Nursing Home	1985	1986	1987	1988	1989
Counties with Nursing Homes on December 31:	71	72	72	73	74
Nursing Homes on December 31:	174	182	189	163	172
Skilled Nursing Care Intermediate Nursing Care Skilled/Intermediate	37 36 101	47 44 91	65 47 77	35 21 107	38 21 113
Bed Count on December 31:	14, 472	14, 613	14, 763	14, 949	15, 450
Skilled Nursing Care Intermediate Nursing Care Skilled/Intermediate		3, 281 2, 990 8, 342	4, 813 2, 736 7, 214	4, 451 2, 816 7, 682	4, 012 2, 408 9, 030
Patients on December 31:	14, 047	14, 128	14, 303	14, 524	14, 867
Skilled Nursing Care Intermediate Nursing Care Skilled/Intermediate		3, 122 2, 831 8, 175			3, 779 2, 319 8, 769
Patients Served During the Year:	21, 142	21, 680	21, 695	21, 684	22, 220
Skilled Nursing Care Intermediate Nursing Care Skilled/Intermediate	4, 423 3, 089 13, 630	5, 649 4, 295 11, 736	8, 120 3, 638 9, 937	7, 327 3, 842 10, 515	6, 518 3, 162 12, 540
New Admissions During the Year:	7, 324	7,683	7,614	7,475	7,696
Skilled Nursing Care Intermediate Nursing Care Skilled/Intermediate	1, 949 1, 126 4, 249	2, 487 1, 526 3, 670	3, 173 1, 419 3, 022		2, 806 871 4, 019

1961-1998 Continued

Item and Type of Nursing Home	1990	1991	1992	1993
Counties with Nursing Homes on December 31:	74	77	77	78
Nursing Homes on December 31:	166	170	173	173
Bed Count on December 31:	15, 322	15, 768	16, 051	16, 251
Patients on December 31:	15,000	15, 374	15, 693	15, 781
Patients Served During the Year:	21, 923	22, 126	22, 084	23, 007
New Admissions During the Year:	7,344	7, 121	6, 713	7, 361
Live Discharges During the Year:	3, 864	3, 842	3, 486	4, 140
Deaths During the Year:	3, 059	2,910	2,905	3, 086
Patient Days During the Year:	5, 397, 817	5, 512, 559	5, 682, 504	5, 703, 676
	Table I			

Item and Type of Nursing Home	1994	1995	1996	1997		
Counties with Nursing Homes on December 31:	79	79	79	79		
Nursing Homes on December 31:	174	175*	179	179		
Bed Count on December 31:	16, 371	16, 531	17, 208	17, 335		
Patients on December 31:	15, 942	15, 897	16, 326	16, 576		
Patients Served During the Year:	23, 717	24, 402	25, 352	27, 211		
New Admissions During the Year:	8,008	8, 545	9, 423	10, 957		
Live Discharges During the Year:	4, 568	5, 285	5,677	7,144		
Deaths During the Year:	3, 207	3, 220	3, 349	3, 491		
Patient Days During the Year:	5, 728, 105	5, 763, 387	5, 870, 540	5, 967, 856		
*The Myrtles in Marion County did not submit a 1995 annual report.						

1961-1998 Continued

Item and Type of Nursing Home	1998
Counties with Nursing Homes on December 31:	79
Nursing Homes on December 31:	179*
Bed Count on December 31:	17, 376
Patients on December 31:	16, 508
Patients Served During the Year:	27, 798
New Admissions During the Year:	11, 280
Live Discharges During the Year:	7,670
Deaths During the Year:	3, 620
Patient Days During the Year:	5, 991, 645

*Crawford Nursing Home in Hinds County is not included.

ICF/MR, Bed Count, Patient Census, Patients Served, And New Admissions as of December 31, 1981-1998

Item and Type of Institution	1981	1982	1983	1984
Counties with ICF/MRs on December 31:	10	10	10	10
ICF/MRs on December 31:	13	14	14	14
Bed Count on December 31:	1, 338	1, 577	1, 582	1, 582
Patients on December 31:	1, 294	1, 518	1, 553	1, 556
Patients Served During the Year:	1, 503	1, 791	1, 812	1, 771
New Admissions During the Year:	511	497	289	218

Table II

Item and Type of Institution	1985	1986	1987	1988	1989
Counties with ICF/MRs on December 31:	9	9	9	9	9
ICF/MRs on December 31:	13	13	12	12	12
Bed Count on December 31:	1, 565	1, 572	1, 622	1, 622	1, 622
Patients on December 31:	1, 526	1, 546	1, 559	1, 570	1, 587
Patients Served During the Year:	1, 759	1, 824	1, 832	1, 820	1, 850
New Admissions During the Year:	225	297	286	260	280

Item and Type of Institution	1990	1991	1992	1993		
Counties with ICF/MRs on December 31:	9	9	9	9		
ICF/MR Facilities on December 31:	12	12	12	12		
Bed Count on December 31:	1, 876	1, 856	1, 856	1, 970		
Patients on December 31:	1, 820	1, 798	1, 815	1, 931		
Patients Served During the Year:	2, 110	2,025	1, 977	2, 124		
New Admissions During the Year:	292	205	179	309		
Live Discharges During the Year:	281	215	143	176		
Deaths During the Year:	9	12	19	19		
Patient Days During the Year:	655, 672	644, 383	656, 806	690, 919		
Tabl e						
1981-	1998 Continue	ed				
	1994	1995	1996	1997		
Counties with ICF/MRs on December 31:	9	9	9	9		
ICF/MR Facilities on December 31:	12	12	12	13		
Bed Count on December 31:	2,065	2, 131	2, 225	2, 409		
Patients on December 31:	2, 020	2, 109	2, 190	2, 335		
Patients Served During the Year:	2, 202	2, 321	2, 394	2, 775		
New Admissions During the Year:	271	301	285	514		
Live Discharges During the Year:	164	186	174	406		
Deaths During the Year:	18	26	30	34		
Patient Days During the Year:						

Counties with ICF/MRs	1998
on December 31:	9
ICF/MR Facilities on December 31:	13
Bed Count on December 31:	2, 480
Patients on December 31:	2, 409
Patients Served During the Year:	2, 665
New Admissions During the Year:	329
Live Discharges During the Year:	218
Deaths During the Year:	39
Patient Days During the Year:	834, 604

Table III

Psychiatric Residential Treatment Facility Bed count, Patient Census, Patients Served, and New Admissions as of December 31, 1994-1996

	1994	1995	1996
Counties with Psy/Res Treatment Fac. on December 31:	2	4	4
Psy/Res Treatment Fac. on December 31:	2	4	4
Bed Count on December 31:	88	158	147
Patients on December 31:	107	111	98
Patients Served During the Year:	170	234	385
New Admissions During the Year:	73	147	274
Live Discharges During the Year:	63	123	287
Deaths During the Year:	0	0	0
Patient Days During the Year:	8, 038	35, 103	40, 344

Personal Care Homes, Bed Count, Patient Census, Patients Served, And New Admissions as of December 31, 1966-1998

	1966	1967	1968	1969	1970
Counties with Personal Care Hom on December 31:	es 14	13	12	12	11
Institutions on December 31:	22	18	16	15	12
Bed Count on December 31:	324	277	223	207	165
Patients on December 31:	280	235	197	175	150
Patients Served during Year:	597	510	476	248	187
New Admissions During Year:	314	294	277	74	43
Live Discharges During Year:	92	51	44	65	35
Deaths During Year:	24	28	9	8	2
Inpatient Days During Year:	103, 270	72, 283	60, 085	63, 003	52, 363
	Table I\	/			
19	66-1998 Co	ontinued			
	1971	1972	1973	1974	1975
Counties with Personal Care Hom on December 31:	les 12	12	11	N/A	N/A
Institutions on December 31:	13	13	12	8	9
Bed Count on December 31:	266	272	252	167	189
Patients on December 31:	208	201	168	105	111
Patients Served during Year:	263	243	221	130	137
New Admissions During Year:	43	36	29	19	16
Live Discharges During Year:	42	31	42	19	21
Deaths During Year:	13	11	11	6	5
Inpatient Days During Year:	74, 455	74,052	66, 930	N/A	N/A

1966-1998 Continued

	1976	1977	1978	1979	1980
Counties with Institutions on December 31:	9	7	8	N/A	8
Institutions on December 31:	9	9	9	9	11
Bed Count on December 31:	187	199	161	155	177
Patients on December 31:	110	121	107	112	139
Patients Served During Year:	135	159	135	130	188
New Admissions During Year:	24	39	22	20	54
Live Discharges During Year:	21	35	27	11	40
Deaths During Year:	4	3	1	7	9
Inpatient Days During Year:	N⁄A	N/A	40, 528	39, 064	47,006

Table IV

	1981	1982	1983	1984
Counties with Personal Care Homes on December 31:	6	7	11	15
Personal Care Homes on December 31:	14	18	33	41
Bed Count on December 31:	193	293	509	617
Patients on December 31:	168	240	421	493
Patients Served During the Year:	N/A	294	586	720
New Admissions During the Year:	N/A	152	337	296
Live Discharges During the Year:	N/A	52	155	217
Deaths During the Year:	N/A	2	12	10
Inpatient Days During Year:	N/A	60, 376	113, 243	171, 367

1966-1998 Continued

	1985	1986	1987	1988	1989
Counties with Personal Care Homes on December 31:	16	24	24	26	28
Personal Care Homes on December 31:	48	65	70	76	79
Bed Count on December 31:	782	1, 064	1, 206	1, 339	1, 476
Patients on December 31:	605	732	906	974	1, 041
Patients Served During the Year:	936	1, 173	1, 415	1, 510	1, 610
New Admissions During the Year:	452	572	733	626	713
Live Discharges During the Year:	318	425	471	504	542
Deaths During the Year:	16	17	39	32	27
Patient Days During Year:	199, 945	234, 613	291, 609	332, 713	359, 511

Table IV

	1990	1991	1992	1993
Counties with Personal Care Homes on December 31:	33	36	37	40
Personal Care Homes on December 31:	89	102	111	124
Bed Count on December 31:	1, 745	2,005	2, 302	2, 477
Patients on December 31:	1, 229	1, 420	1, 665	1, 859
Patients Served During the Year:	1, 907	2, 285	2, 567	2, 825
New Admissions During the Year:	890	1, 036	1, 123	1, 227
Live Discharges During the Year:	636	795	824	873
Deaths During the Year:	44	70	78	93
Patient Days During the Year:	401, 147	486, 542	563, 430	608, 894

1966-1998 Continued

	1994	1995	1996	1997
Counties with Personal Care Homes on December 31:	39	43	50	51
Personal Care Homes on December 31:	128	140	153	159
Bed Count on December 31:	2, 490	2, 710	2, 856	3, 392
Patients on December 31:	1, 798	1, 976	1, 821	2, 242
Patients Served During the Year:	2, 910	3, 090	2, 950	3, 439
New Admissions During the Year:	1, 273	1, 353	1, 229	1, 544
Live Discharges During the Year:	990	1,014	990	1,040
Deaths During the Year:	122	100	139	158
Patient Days During the Year:	592, 642	657, 255	620, 742	643, 081

Table IV

1966-1998 Continued

1998

Counties with Personal Care Homes on December 31:	33
Personal Care Homes on December 31:	89
Bed Count on December 31:	1, 745
Patients on December 31:	1, 229
Patients Served During the Year:	1, 907
New Admissions During the Year:	890
Live Discharges During the Year:	636
Deaths During the Year:	44
Patient Days During the Year:	401, 147

Licensed and Certified Long-Term Care Facilities

Adams County

Adams County Nursing Center 587 John R. Junkin Drive Natchez, Mississippi 39120 Phone: 601-446-8426 Fax: 601-446-8474 John Stassi, Licensee Edward E. Crow, Administrator Non-profit Medicaid/Medicare Capacity: 120

Glenburney Nursing Home 555 John R. Junkin Drive Natchez, Mississippi 39120 Phone: 601-442-4396 Fax: 601-442-0321 J. Stephen Eaton, Licensee Sammy P. Gore, Administrator Proprietary Medicaid/Medicare Capacity: 96

Trace Haven Health and Rehab 344 Arlington Avenue Natchez, Mississippi 39120 Phone: 601-442-4393 Fax: 601-446-8909 Boyd P. Gentry, Licensee Linda T. Crain, Administrator Proprietary Medicaid/Medicare Capacity: 58

Alcorn County

Al corn County Care Inn 3701 Joanne Drive Corinth, Mississippi 38834 Phone: 662-287-8071 Fax: 662-287-8073 Edward L. Kuntz, Licensee Lisa Hosford, Administrator Proprietary Medicaid/Medicare Capacity: 125 Corinth Health & Rehab. Center 302 Alcorn Drive Corinth, Mississippi 38834 Phone: 662-286-2286 Fax: 662-286-2289 Boyd P. Gentry, Licensee James T. Williams, Jr., Administrator Proprietary Medicaid/Medicare Capacity: 95

Whitfield Nursing Home Inc. 2101 East Proper Street Corinth, Mississippi 38834 Phone: 662-286-3331 Fax: 662-286-0026 Ann J. Whitfield, Licensee Sara J. Whitfield, Administrator Proprietary Medicaid Capacity: 44

Amite County

Liberty Community Living Center 323 Industrial Park Drive Liberty, Mississippi 39645 Phone: 601-657-1000 Fax: 601-657-1008 Douglas Wright, Jr., Licensee Sylvin Staples, Administrator Proprietary Capacity: 80

Attala County

Attal a County Nursing Center 326 Highway 12 West Kosciusko, Mississippi 39090 Phone: 662-289-1200 Fax: 662-289-3070 John A. Stassi, II, Licensee Gary A. Cochran, Administrator Proprietary Medicaid/Medicare Capacity: 120 Miss. State Veteran's Home 310 Autumn Ridge Drive Kosciusko, Mississippi 39090 Phone: 662-289-7809 Fax: 662-289-7824 Chales Burnham, Licensee Lewis G. Sewell, Administrator Public Non-Profit Capacity: 150

Benton County

Briarcrest Extended Care 16056 Boundary Drive P.O. Box 490 Ashland, Mississippi 38603 Phone: 662-224-6196 Fax: 662-224-6899 William D. Orand, Licensee Betty L. Bailey, Administrator Proprietary Medicaid/Medicare Capacity: 60

Bolivar County

Beverly Heal thcare Clevel and 4036 Highway 8, East P. 0. Box 1688 Clevel and, Mississippi 38732 Phone: 662-843-4014 Fax: 662-843-5401 David R. Devereaux, Licensee Jeannette McKinion, Administrator Proprietary Medicaid/Medicare Capacity: 120

Bolivar Health & Rehab. Center 200 Martin L. King Jr. Drive Cleveland, Mississippi 38732 Phone: 662-843-5347 Fax: 662-843-0751 Boyd D. Gentry, Licensee Durren Westbrooke, Administrator Public Medicaid/Medicare Capacity: 75

Bolivar Medical Center LTC 901 East Sunflower Road P. O. Box 1380 Clevel and, Mississippi 38732 Phone: 662-846-2508 Lowell S. Benton, Licensee Patricia D. Rowe, Administrator Propri etary Medi cai d Capaci ty: 35 Oak Grove Retirement Home, Inc. 209 Oak Circle P.O. Box 198 Duncan, Mississippi 38740 Phone: 662-395-2576 Fax: 662-395-2568 Charles E. Smith, Licensee & Admi ni strator Propri etary Medi cai d Capacity: 60 Shelby Nursing and Rehab Center

(Chateau Manor Nursing Center) 1108 Church Street Shel by, Mississippi 38774 Phone: 662-398-5117 Fax: 662-398-7766 Scott Bell, Licensee Sharon Sauerwein, Administrator Proprietary Medicaid Capacity: 120

Calhoun County

Bruce Nursing Center, Inc. 176 Highway 9 South Bruce, Mississippi 38915 Phone: 662-412-5100 Fax: 662-412-5122 Hugh Franklin, Licensee Maurice B. Martin, Administrator Proprietary Medicaid/Medicare Capacity 35 Increased from 31 to 35 9/04/01 Cal houn County Nursing Home 152 Burke Road Cal houn City, Mississippi 38916 Phone: 662-628-6611 Fax: 662-628-5707 James Franklin, Licensee & Administrator Non-Profit Medicaid Capacity: 120

Carroll County

Vai den Community Living Center 1300 Highway 35 North Vai den, Mississippi 39176 Phone: 662-464-7714 Fax: 662-464-7741 Douglas M. Wright, Jr., Licensee Keith E. White, Administrator Medicare/Medicaid Capacity: 60 Licensed 10/11/01

Chickasaw County

Floy Dyer Manor 1000 East Madison Houston, Mississippi 38851 Phone: 662-456-1101 Fax: 662-456-1106 Robert M. Thornton, Jr., Licensee Linda S. Boutwell, Administrator Proprietary Medicaid Capacity: 66

Shearer Richardson Mem Nursing Home 512 Rockwell Drive Okolona, Mississippi 38860 Phone: 662-447-5463 Fax: 662-447-3856 C. Herman Hester, Licensee Brenda G. Wise, Administrator Non-profit Medicaid Capacity: 73 Increased from 66 12/01/01

Choctaw County

Choctaw County Medical Center Nursing Home 148 West Cherry Street P.O. Box 1039 Ackerman, Mississippi 39735 Phone: 662-285-3258 Michael Charles Lake, Licensee Holly g. Corrett, Administrator Proprietary Medicaid Capacity: 73

Claiborne County

Claiborne County Nursing Center 2124 Old Highway 61 South Port Gibson, Mississippi 39150 Phone: 601-437-8737 Fax: 601-437-4470 Charles Bruce Kelly, Licensee Jay Massey, Administrator Proprietary Medicaid/Medicare Capacity: 77

Clarke County

H.C. Watkins Mem Hospital ECF 605 South Archusa Avenue Quitman, Mississippi 39355 Phone: 601-776-6925 Fax: 601-776-3234 O. Wayne Byrd, MD, Licensee Fred A. Truesdale, Jr., Administrator Non-Profit Medicaid/Medicare Capacity: 15

Lakesi de Living Center 191 Highway 511 East P.O. Drawer 10 Quitman, Missi ssippi 39355 Phone: 601-776-2141 Fax: 601-776-5505 Scott J. Bell, Licensee Tony Hamrick, Administrator Public Leased Medicaid Capacity: 120

Clay County

Dugan Memorial Home 804 East Main Street P.O. Box 698 West Point, Mississippi 39773 Phone: 662-494-3640 Fax: 662-494-3641 Tom N. Braddock, M.D., Licensee T. Reynolds Fortenberry, Administrator Non-profit Non-Participating Capacity: 60

West Point Community Living Center 1122 North Eshman Avenue West Point, Mississippi 39773 Phone: 662-494-6011 Fax: 662-494-6936 Douglas M. Wright, Sr., Licensee Pamela Lovelace, Administrator Proprietary Medicaid/Medicare Capacity: 120

Coahoma County

Clarksdale Nursing Center (River Oaks Convalescent Center) 1120 Ritchie Street Clarksdale, Mississippi 38614 Phone: 662-627-2591 Fax: 662-624-6233 Steven Delaney, Licensee Charles F. Vincent, II Administrator Proprietary Medicaid Capacity: 120

Greenbough Nursing Center 340 DeSoto Avenue, Extended Clarksdale, Mississippi 38614 Phone: 662-627-3486 Fax: 662-627-5654 Scott J. Bell, Licensee Amanda Kirk, Administrator Proprietary Medicaid Capacity: 66 Northwest MS Reg Medical Center ECF 1970 Hospital Drive Clarksdale, Mississippi 38614 Phone: 662-624-3563 Fax: 662-624-3299 William J. Schoen, Licensee James Frazier, Administrator Proprietary Medicaid/Medicare Capacity: 20

Copiah County

Copiah Living Center 806 West Georgetown Crystal Springs, Mississippi 39059 Phone: 601-892-1880 Fax: 601-892-1985 David Flippin, Administrator Non-profit Medicare/Medicaid Capacity: 60 Licensed 10/31/01

Pine Crest Guest Home Inc. 133 Pine Street Hazlehurst, Mississippi 39083 Phone: 601-894-1411 Fax: 601-894-3282 Paul Holmes, Licensee Ellen Harringill, Administrator Proprietary Medicaid/Medicare Capacity: 120

Covington County

Covington County Nursing Center 1207 South Fir Street Collins, Mississippi 39428 Phone: 601-765-8262 Fax: 601-765-0080 John Stassi, II, Licensee Brenda J. Leone, Administrator Proprietary Medicaid/Medicare Capacity: 60 Mississippi State Veterans Home 3261 Highway 49 Collins, Mississippi 39428 Phone: 601-765-0519 Jack R. Stephens, Licensee Eric D. Jordan, Administrator Public Non-Profit Capacity: 150

DeSoto County

Baptist Progressive Care Center - DeSoto 7805 Southcrest Parkway Southaven, Mississippi 38671 Phone: 662-349-7500 Fax: 662-349-7509 Cameron Dean, Licensee Charles G. Tirrell, Administrator Non-profit Medicaid/Medicare Capacity: 120

Beverly Heal thcare Southaven 1730 Dorchester Drive Southaven, Mississippi 38671 Phone: 662-393-0050 Fax: 662-393-5179 Dave Devereaux, Licensee Rosal M. Burden, Administrator Proprietary Medicaid/Medicare Capacity: 140 Increased from 120 beds 9/12/01

Landmarke of DeSoto 3068 Nail Road West Horn Lake, Mississippi 38637 Phone: 662-280-1219 Fax: 662-280-4668 Joe Bannon, Licensee Misty D. Linder, Administrator Proprietary Medicaid/Medicare Capacity: 60 Licensed 6/13/01

Forrest County

Bedford Care Center of Hattiesburg (Formerly Conva-Rest of Hattiesburg) #10 Medical Boulevard Hattiesburg, Mississippi 39401 Phone: 601-264-3709 Michael E. McElroy, Sr., Licensee Francis Griffin, Administrator Proprietary Medicaid/Medicare Capacity: 192

Bedford Care Center - Monroe Hall 300 Cahal Street Hattiesburg, Mississippi 39401 Phone: 601-544-5300 Fax: 601-582-1993 Michael E. McElroy, Jr., Licensee Robert M. Perry, Administrator Proprietary Medicaid/Medicare Capacity: 100 Licensed 12/01/01

Bedford Care Center of Petal (Formerly Conva-Rest of Petal) 201 West Tenth Avenue Petal, Mississippi 39465 Phone: 601-544-7441 Fax: 601-582-3217 Nicole M. Bevon, Licensee El aine F. Brannan, Administrator Proprietary Medicaid/Medicare Capacity: 60

Bedford Care Center - Warren Hall (Formerly Conva-Rest of at Northgate Warren Hall/Monroe Hall) 298 Cahal Street Hattiesburg, Mississippi 39401 Phone: 601-582-9157 601-582-2639 Fax: Michael E. McElroy, Sr., Licensee Robert Moore Perry, Administrator Propri etary Medi cai d/Medi care Capacity: 120 Decreased from 220 beds

Hatti esburg Conval escent Center 514 Bay Street Hatti esburg, Missi ssi ppi 39401 Phone: 601-544-4230 Fax: 601-582-2480 Jewell C. McMahan, Licensee & Admini strator Propri etary Medi cai d Capaci ty: 184

Franklin County

Meadville Convalescent Home Route 2, Box 66 Roxie, Mississippi 39653 Phone: 601-384-5861 Fax: 601-384-5862 Roy Guins, Licensee Carolyn H. Cole, Administrator Proprietary Medicaid/Medicare Capacity: 60

George County

Gl enoaks Nursi ng Center 55 Susanne Street Lucedal e, Mi ssi ssi ppi 39452 Phone: 601-947-2783 Fax: 601-947-6182 Harol d Beebe, Li censee Teresa Crabtree, Admi ni strator Propri etary Medi cai d/Medi care Capaci ty: 60

Greene County

Brookwood Manor Nursing Center 1300 Melody Lane Leakesville, Mississippi 39451 Phone: 601-394-2331 Fax: 601-394-2337 Steven DeLaney, Licensee Kellie Brown, Administrator Proprietary Medicaid/Medicare Capacity: 60 Greene Rural Health Center 1017 Jackson Avenue Leakesville, Mississippi 39451 Phone: 601-394-2371 Fax: 601-394-5495 Doyle James, Licensee Rebecca E. Fairley, Administrator Non-Profit Medicaid/Medicare Capacity: 60

Grenada County

Beverly Heal thcare Grenada 1950 Grandview Drive Grenada, Mississippi 38901 Phone: 662-226-9554 Fax: 662-226-5537 James Landers, Licensee James S. Williams, Administrator Proprietary Medicaid/Medicare Capacity: 120

Grenada Health & Rehab. Center 1966 Hill Drive Grenada, Mississippi 38901 Phone: 662-226-2442 Fax: 662-226-9567 Boyd P. Gentry, Licensee Dolores R. Goode, Administrator Proprietary Medicaid/Medicare Capacity: 137

Hancock County

Dunbar Village Terrace 725 Dunbar Avenue Bay St. Louis, Mississippi 39520 Phone: 228-466-3099 Fax: 228-466-3994 Chris H. Cheek, Licensee Jill Mack, Administrator Proprietary Medicaid/Medicare Capacity: 60 Hotel Reed Nursing Center 400 North Beach Boulevard Bay St. Louis, Mississippi 39520 Phone: 228-467-5462 H.T. Cain, Licensee Wanda Fay Hunt, Administrator Proprietary Medicaid/Medicare Capacity: 98 Increased from 89 beds 11/14/01

Woodland Village Nursing Center 5427 Gex Road Diamondhead, Mississippi 39525 Phone: 228-255-4832 Fax: 228-255-4833 Harold Ted Cain, Licensee Priscilla Thompson, Administrator Proprietary Medicaid/Medicare Capacity: 99 Increased from 60 beds 10/01/01

Harrison County

Biloxi Community Living Center 2279 Atkinson Road Biloxi, Mississippi 39531 Phone: 228-388-1805 Fax: 228-388-9617 William Daves, Licensee & Administrator Proprietary Medicaid/Medicare Capacity: 240

The Boyington Nursing Facility 1530 Broad Avenue Gulfport, Mississippi 39501 Phone: 228-864-6544 Fax: 228-868-8544 Scott Bell, Licensee Elizabeth Sprenger, Administrator Proprietary Medicaid/Medicare Capacity: 120 Dixie White House Nursing Home 538 Menge Avenue Pass Christian, Mississippi 39571 Phone: 228-452-4344 Fax: 228-452-2264 Scott J. Bell, Licensee William S. Trevvett, Administrator Proprietary Medicaid Capacity: 60

Driftwood Nursing Center 1500 Broad Avenue Gulfport, Mississippi 39501 Phone: 228-868-1314 Fax: 228-868-8966 R. Brent Tice, Licensee Jeanette Ishee, Administrator Proprietary Medicaid Capacity: 151

Lakevi ew Nursing Center 16411 Robinson Road Gulfport, Mississippi 39503 Phone: 228-831-3001 Fax: 228-831-0408 Brian Cain, Licensee Roxann R. Davidson, Administrator Proprietary Medicaid/Medicare Capacity: 60

Miramar Lodge Heal thcare Facility 216 West Beach Boulevard Pass Christian, Mississippi 39571 Phone: 228-452-2416 Fax: 228-452-3155 Scott J. Bell, Licensee Dennis S. Forsythe, Jr., Administrator Proprietary Medicaid/Medicare Capacity: 180

Hinds County

Bel haven Nursing Home 1004 North Street Jackson, Mississippi 39202 Phone: 601-355-0763 Fax: 601-353-2377 C. Bruce Kelly, Licensee Rose Mary Mathias, Administrator Proprietary Medicaid/Medicare Capacity: 60

Beverly Healthcare Inglewood Manor Nursing Home 1900 Chadwick Drive Jackson, Mississippi 39204 Phone: 601-372-0231 Fax: 601-372-0234 David Devereaux, Licensee Paul Eric McMillan, Administrator Proprietary Medicaid/Medicare Capacity: 102

Beverly Health Care Center Lakel and 3680 Lakel and Lane Jackson, Mississippi 39216 Phone: 601-982-5505 Fax: 601-362-1883 David Banks, Licensee Julia Edwards, Administrator Proprietary Medicaid/Medicare Capacity: 105

Beverly Heal thcare Manhatten 4540 Manhattan Road Jackson, Mississippi 39206 Phone: 601-982-7421 Fax: 601-366-7121 David Devereaux, Licensee Bobbie Blackard, Administrator Proprietary Medicaid/Medicare Capacity: 180

Beverly Healthcare Northwest 3454 Albermarle Road Jackson, Mississippi 39213 Phone: 601-362-5394 Fax: 601-366-9276 David Devereaux, Licensee Alicha Lindsey, Administrator Propri etary Medi cai d/Medi care Capacity: 119 Care Center of Clinton 1251 Pinehaven Road Clinton, Mississippi 39056 Phone: 601-924-2996 Fax: 601-924-6447 John W. Jamison, Licensee Marjorie H. Guthrie, Administrator Propri etary Medi cai d Capacity: 121 Clinton Health and Rehab. Center 101 West Northside Drive Clinton, Mississippi 39056 Phone: 601-924-7043 Fax: 601-924-8633 Boyd P. Gentry, Licensee Charles William Frances, III, Admi ni strator Propri etary Medi cai d/Medi care Capacity: 135 Community Nursing Home 1129 Langley Avenue Jackson, Mississippi 39204 Phone: 601-355-0617 Fax: 601-948-7506 Derwood Boyles, Licensee Shirley V. Graham, Administrator Non-profit Medi cai d Capaci ty: 60

Compere's Nursing Home 865 North Street Jackson, Mississippi 39202 Phone: 601-948-6531 Fax: 601-948-6166 Hugh C. Franklin, Licensee Christopher Plumlee, Administrator Proprietary Medicaid/Medicare Capacity: 60

Cottage Grove Nursing Home 1116 Forest Avenue Jackson, Mississippi 39206 Phone: 601-366-6461 Fax: 601-362-4041 Jaudi ne Clevel and, Licensee & Administrator Proprietary Medicaid Capacity: 120

Forrest Hill Nursing Center 927 Cooper Road Jackson, Mississippi 39212 Phone: 601-372-0141 Hugh Franklin, Licensee Rhonda Bounds, Administrator Proprietary Medicaid/Medicare Capacity: 87 Increased from 79 beds 8/01/01

Magnolia Nursing Home 3701 Peter Quinn Drive Jackson, Mississippi 39213 Phone: 601-366-1712 Fax: 601-366-1715 C. Bruce Kelly, Licensee Benita D. Cribb, Administrator Proprietary Medicaid Capacity: 60 Mississippi State Veterans Home 4607 Lindbergh Drive Jackson, Mississippi 39209 Phone: 601-353-6142 Fax: 601-969-1386 Charles Burnham, Licensee Ann Jackson, Administrator Public Non-Profit Capacity: 150 Pleasant Hills Community Living Center 1600 Raymond Road Jackson, Mississippi 39204 Phone: 601-371-1700 Fax: 601-371-1006 Douglas M. Wright, Jr., Licensee Jan Robertson, Administrator Propri etary Medi cai d/Medi care Capacity: 120

Willow Creek Retirement Center 49 Willow Creek Lane Jackson, Mississippi 39272 Phone: 601-863-4201 Fax: 601-863-4202 Christopher Hughes, Licensee Daniel Logan, Administrator Proprietary Medicaid Capacity: 80 Increased from 60 beds

Holmes County

Lexington Manor, Inc. 56 Rockport Road Lexington, Mississippi 39095 Phone: 662-834-3021 Fax: 662-834-4848 C. Bruce Kelly, Licensee Kimberly Ledbetter, Administrator Proprietary Medicaid/Medicare Capacity: 68 Increased from 66 beds 4/01/01 Uni versi ty Hospi tal Nursi ng Center-Durant 15481 Bowl i ng Green Road Durant, Missi ssi ppi 39063 Phone: 662-653-4106 Fax: 662-653-3940 A. Wallace Conerly, M.D., Licensee Jan Maddux, Administrator Public Leased Medi cai d/Medi care Capaci ty: 80

Humphreys County

Humphreys County Nursing Home, Inc. 500 C.C.C. Road Belzoni, Mississippi 39038 Phone: 662-247-1821 Fax: 662-247-2078 David Stallard, Licensee Linda Yarborough, Administrator Proprietary Medicaid/Medicare Capacity: 60

Itawamba County

Courtyards Community Living Center 907 East Walker Street Fulton, Mississippi 38843 Phone: 662-862-6140 Fax: 662-862-6143 Douglas M. Wright, Jr., Licensee James E. Rife, Sr., Administrator Proprietary Medicaid/Medicare Capacity: 66

Daniel Health Care, Inc. 804 South Adams Street P.O. Drawer 127 Fulton, Mississippi 38843 Phone: 662-862-2165 Fax: 662-862-2167 Eric W. Holland, Licensee & Administrator Proprietary Medicaid/Medicare Capacity: 130

Jackson County

Ocean Springs Nursing Center 1199 Ocean Springs Road Ocean Springs, Mississippi 39564 Phone: 228-875-9363 Fax: 228-872-7283 Scott J. Bell, Licensee William E. Daves, Jr., Administrator Proprietary Medicaid/Medicare Capacity: 115

Plaza Community Living Center 4403 Hospital Road Pascagoula, Mississippi 39581 Phone: 228-762-8960 Fax: 228-769-1810 Douglas M. Wright, Jr., Licensee Teri L. Reynolds, Administrator Proprietary Medicaid/Medicare Capacity: 120

Singing River Rehab & Nursing Ctr 3401 Main Street Moss Point, Mississippi 39563 Phone: 228-762-7451 Fax: 228-769-2294 Scott J. Bell, Licensee Susan Griffin, Administrator Proprietary Medicaid/Medicare Capacity: 160

Sunplex Subacute Center 6520 Sunscope Drive Ocean Springs, Mississippi 39565 Phone: 228-875-1177 Fax: 228-875-1149 Douglas M. Wright Sr., Licensee Scott Lindsey, Administrator Proprietary Medicare/Medicaid Capacity: 73

Jasper County

Jasper County Nursing Home 15 A South Sixth Street Bay Springs, Mississippi 39422 Phone: 662-764-2101 Fax: 662-764-2930 James D. Blackledge, Licensee Marshall Kenneth Posey, Administrator Public Medicaid Capacity: 110 Increased from 108 beds 9/17/01

Jefferson County

Jefferson County Nursing Home 809 South Main Street Fayette, Mississippi 39069 Phone: 601-786-3888 Fax: 601-786-9400 Jeanette Travis, Licensee Montina Fletcher-Bolton, Administrator Non-Profit Medicaid/Medicare Capacity: 60

Jefferson Davis County

Prentiss Regional Extended Care Facility 1320 Winfield Street Prentiss, Mississippi 39474 Phone: 601-792-2868 Fax: 601-792-1295 Michael Boleware, Licensee & Administrator Non-Profit Medicaid/Medicare Capacity: 60

Jones County

Care Center of Laurel 935 West Drive Laurel, Mississippi 39440 Phone: 601-649-8006 Fax: 601-426-6050 John Jamison III, Licensee John Crumpton, Administrator Proprietary Medicaid/Medicare Capacity: 130

Comfort Care Nursing Center 1100 West Drive Laurel, Mississippi 39440 Phone: 601-422-0022 Fax: 601-422-0586 Ladd R. Hatten, Licensee & Administrator Public Medicaid/Medicare Capacity: 60

Jones County Rest Home 683 County Home Road Ellisville, Mississippi 39437 Phone: 601-477-3334 Donna D. Zumwalt, Licensee & Administrator Proprietary Medicaid Capacity: 122

Laurel wood Community Living Center (Formerly Laurel wood Manor) 1036 West Drive Laurel, Mississippi 39440 Phone: 601-425-3191 Fax: 601-428-1164 Douglas M. Wright, Jr., Licensee Bronze W. Eubanks, Administrator Proprietary Medicaid Capacity: 60

Kemper County

Kemper Homeplace Nursing Facility
(Formerly Kemper Community Nursing
Facility)
Highway 39 North & 16 East
P. 0. Box 330
DeKalb, Mississippi 39328
Phone: 601-743-5851
Fax: 601-743-5818
John A. Kingery, Licensee
Penny S. Walker, Administrator
Proprietary
Medicaid/Medicare
Capacity: 21

Mississippi Care Center of DeKalb Willow Avenue P.O. Box 577 DeKalb, Mississippi 39328 Phone: 601-743-5888 Fax: 601-743-4506 Michael Overstreet, Licensee Patty C. Nester, Administrator Proprietary Medicaid/Medicare Capacity: 60

Lafayette County

Gracel and Care Center of Oxford 1301 Bel k Bl vd. Oxford, Mississippi 38655 Phone: 662-234-7821 Larry Overstreet, Licensee John B. (Ley) Falkner, Administrator Proprietary Medicaid/Medicare Capacity: 180

Mississippi State Veterans Home 120 Veterans Drive Oxford, Mississippi 38655 Phone: 662-236-1218 Jack Stephens, Licensee Carl Parrish, Administrator Public Non-Profit Capacity: 150

Lamar County

Adventist Health Center 6428 Highway 11 Lumberton, Mississippi 39455 Phone: 601-794-8566 Melvin K. Eisele, Licensee Patricia B. Lee, Administrator Non-Profit Medicaid/Medicare Capacity: 120

Windham House of Hattiesburg 37 Hillcrest Drive Hattiesburg, Mississippi 39402 Phone: 601-264-0058 Fax: 601-264-7329 Bobby L. Beebe, Jr., Licensee Gina Wright, Administrator Proprietary Capacity: 30

Lauderdal e County

Benchmark Health Care, Inc. 6434 Dale Drive Marion, Mississippi 39342 Phone: 601-482-5606 Fax: 601-482-7801 Guy J. Howard, Licensee Guy Howard, II, Administrator Proprietary Medicaid/Medicare Capacity: 128 Increased from 119 beds 9/27/01

Beverly Heal thcare Broadmoor 4728 Highway 39 North Meridian, Mississippi 39301 Phone: 601-482-8151 Fax: 601-483-6333 David Devereaux, Licensee Mardie O. Dixon, Administrator Proprietary Medicaid/Medicare Capacity: 120 Kings Daughters & Sons Rest Home 6615 Poplar Springs Drive Meridian, Mississippi 39305 Phone: 601-483-5256 Fax: 601-483-5246 Mike Hatten, Licensee & Admi ni strator Non-profit Non-Parti ci pati ng Capacity: 120 Meridian Community Living Center 517 33rd Street Meridian, Mississippi 39305 Phone: 601-483-3916 Fax: 601-483-3965 Douglas M. Wright, Jr., Licensee Pamela L. Tollisen, Administrator Propri etary Medi cai d Capacity: 58 Queen City Nursing Center 1201 28th Avenue Meridian, Mississippi 39301 Phone: 601-483-1467 Fax: 601-483-1483 Michael W. Howard, Licensee Barbara Howard Alexander, Admi ni strator Propri etary Medi cai d/Medi care Capacity: 84 Riley Nursing Center 3716 Highway 39 North Meridian, Mississippi 39301 Phone: 601-482-7164 Fax: 601-482-1703 J. Stephen Eaton, Licensee Jennifer Long, Administrator Propri etary Medi cai d/Medi care Capacity: 82

Reginal d P. White Nursing Center 4555 Highland Park Drive P. O. Box 4128, West Station Meridian, Mississippi 39304 Phone: 601-482-1236 Fax: 601-483-5543 Albert Randel Hendrix, Licensee Kerry Bynum, Administrator Public Medicaid Capacity: 228

Lawrence County

Lawrence County Nursing Center 700 Jefferson Street Monticello, Mississippi 39654 Phone: 601-587-2593 Fax: 601-587-5352 John Stassi, II, Licensee Linda S. Davis, Administrator Proprietary Medicaid/Medicare Capacity: 60

Leake County

Carthage Health Care Center, Inc. 1101 East Franklin Street Carthage, Mississippi 39051 Phone: 601-267-4551 Fax: 601-267-7242 David Devereaux, Licensee Robert Faulkner, Administrator Proprietary Medicaid/Medicare Capacity 99

Leake Memorial ECF 310 Ellis Street Carthage, Mississippi 39350 Phone: 601-267-1352 Fax: 601-267-1261 Morris Bradley, Licensee Janet C. Dickinson, RN, Administrator Public Leased Medicaid Capacity: 44

Lee County

Beverly Heal thcare Eason Boulevard 2273 South Eason Boulevard Tupelo, Mississippi 38804 Phone: 662-842-2461 Chris Landers, Licensee Deborah H. Spence, Administrator Proprietary Medicaid/Medicare Capacity: 120

Beverly Heal thcare Tupel o 1901 Briar Ridge Road Tupelo, Mississippi 38804 Phone: 601-844-0675 Fax: 662-842-6838 James Landers, Licensee Gary Stafford, Administrator Proprietary Medicaid/Medicare Capacity: 120

Cedars Health Center 2800 West Main Street Tupelo, Mississippi 38801 Phone: 662-844-1441 Fax: 662-841-8769 Stephen L. McAlilly, Licensee Jeff Smith, Administrator Non-profit Medicaid Capacity: 140

North Mississippi Medical Center Baldwyn Nursing Facility 739 4th Street South Baldwyn, Mississippi 38824 Phone: 662-365-4091 Fax: 662-365-4142 Jeff B. Barber, Licensee Mike Bass, Administrator Non-Profit Medicaid/Medicare Capacity: 107 Increased from 99 beds 7/02/01

Leflore County

Golden Age Nursing Home 2901 Highway 82 East Greenwood, Mississippi 38930 Phone: 662-453-6323 Fax: 662-455-9686 Alfio Rausa MD, Licensee Thomas E. Hill, Jr., Administrator Non-profit Medicaid Capacity: 180

Greenwood Health & Rehab. Center 907 Highway 82 West Greenwood, Mississippi 38930 Phone: 662-453-9173 Fax: 662-455-4933 Boyd P. Gentry, Licensee Van Chris Poole, Administrator Proprietary Medicaid/Medicare Capacity: 110

Pemberton Manor Nursing Home 1600 West Claiborne Extended Greenwood, Mississippi 38930 Phone: 662-453-8140 Fax: 662-455-3973 Richard T. Daspit, Sr., Licensee Charles S. Small, Administrator Non-Profit Medicaid/Medicare Capacity: 120

Lincoln County

Beverly Heal thcare Brookhaven 519 Brookman Drive Brookhaven, Mississippi 39601 Phone: 601-833-2881 Fax: 601-833-2360 Dave Devereaux, Licensee Carolyn Wilson, Administrator Proprietary Medicaid/Medicare Capacity: 58 Country Brook Living Center 525 Brookman Drive Brookhaven, Mississippi 39601 Phone: 601-833-2330 Fax: 601-835-2358 Boyd P. Gentry, Licensee Cynthia B. Kelly, Administrator Proprietary Medicaid/Medicare Capacity: 121

Haven Hall Healthcare Center 101 Mills Street Brookhaven, Mississippi 39601 Phone: 601-833-5608 Fax: 601-833-5285 Richard T. Daspit, Sr., Licensee Joseph M. Cokely, Administrator Non-Profit Medicaid/Medicare Capacity: 81 Increased from 73 beds

Silver Cross Home 503 Silver Cross Drive Brookhaven, Mississippi 39601 Phone: 601-833-2361 Fax: 601-833-3115 Lois Moore, Licensee Gussie W. Ashley, Administrator Non-profit Medicaid/Medicare Capacity: 60

Lowndes County

Aurora Australis Lodge 310 Emerald Drive Columbus, Mississippi 39702 Phone: 662-327-8021 Fax: 662-329-3088 Richard J. Wager, Licensee Bettye Meadows, Administrator Proprietary Medicaid/Medicare Capacity: 120 Trinity Healthcare Center 230 Airline Road Columbus, Mississippi 39702 Phone: 662-327-9404 Fax: 662-328-1445 Stephen L. McAlilly, Licensee Tammy S. Martin, Administrator Non-Profit Medicaid/Medicare Capacity: 60

Vi neyard Court Nursing Center 2002 5th Street North Columbus, Mississippi 39705 Phone: 662-328-1133 Larry Fortenberry, Licensee Mark S. Clay, Administrator Proprietary Medicaid/Medicare Capacity: 60

The Windsor Place Nursing and Rehab Center 81 Windsor Blvd. Columbus, Mississippi 39702 Phone: 662-241-5518 Oliver L. Phillips, Jr., Licensee Sherry E. Davis, Administrator Medicare Capacity: 60

Madi son County

The Arbor Skilled Nursing Facility 600 South Pear Orchard Road Ridgeland, Mississippi 39157 Phone: 601-856-2205 Fax: 601-898-7801 W. Thad McLaurin, Licensee Charlie R. Sinclair, Jr., Administrator Proprietary Capacity: 60 Non-participating Highland Home 638 Highland Colony Parkway Ridgel and, Mississippi 39157 Phone: 601-853-0415 Fax: 601-853-0515 Bobby L. Beebe, Jr., Licensee William David Hill, Administrator **Propri etary** Non-parti ci pati ng Capacity: 60 Madison County Nursing Home 1421 East Peace Street Canton, Mississippi 39046 Phone: 662-855-5760 Fax: 662-855-5781 Tina Pierce, Licensee & Admini strator Non-Profit Medi cai d Capaci ty: 66 St. Catherine's Village-Siena Center 200 Dominican Drive Madison, Mississippi 39110 Phone: 601-856-0100 Fax: 601-856-0109 Sister Mary Dorothea Sondgeroth, Li censee Mary Margaret Judy, Administrator Non-Profit Non-Parti ci pati ng Capaci ty: 120 Willard F. Bond Home 7521 Old Canton Road P. 0. Box 720 Madison, Mississippi 39130 Phone: 601-856-8041 Fax: 601-856-1270 Warren A. Hood, Licensee Lucille H. Nichols, Administrator Non-profit Medi cai d Capacity: 60

Marion County

Columbia Health & Rehab. Center 1506 North Main Street Columbia, Mississippi 39429 Phone: 601-736-9557 Fax: 601-736-7523 Boyd P. Gentry, Licensee Connie Eubankds, Administrator Proprietary Medicaid/Medicare Capacity: 119

The Grove Nursing Home 11 Pecan Drive Columbia, Mississippi 39429 Phone: 601-736-4747 Fax: 601-736-4073 Jack Bradshaw, Licensee & Administrator Proprietary Medicaid Capacity: 73

Myrtles Nursing Center (Formerly The Myrtles Health Care Facilities) 1018 Alberta Avenue Columbia, Mississippi 39429 Phone: 601-731-1745 Fax: 601-736-3886 Steven Delaney, Licensee Jeanette M. Crain, Administrator Proprietary Medicaid/Medicare Capacity: 98 Increased from 89 beds 10/02/01

Marshall County

Holly Springs Health & Rehab. Center 960 East Salem Avenue Holly Springs, Mississippi 38635 Phone: 662-252-1141 Fax: 662-252-4936 Boyd P. Gentry, Licensee Duane James Warren, Administrator Proprietary Medicaid/Medicare Capacity: 120

Monroe County

Beverly Healthcare Amory 1215 Earl Frye Drive Amory, Mississippi 38821 Phone: 662-256-9344 Fax: 662-256-9991 Bill Floyd, Licensee Colin K. Faulkner, Administrator Public Medicaid/Medicare Capacity: 130

Care Center of Aberdeen 505 Jackson Street Aberdeen, Mississippi 39730 Phone: 662-369-6431 John Jamison III, Licensee Ann D. Frisby, Administrator Proprietary Medicaid/Medicare Capacity: 120

Montgomery County

Wi nona Manor Nursing Home 627 Middleton Road Wi nona, Mississippi 38967 Phone: 662-283-1260 Fax: 662-283-4704 J. Stephen Eaton, Licensee Marvell Morgan, Administrator Proprietary Medicaid/Medicare Capacity: 120

Neshoba County

Choctaw Residential Center 135 Hospital Circle Philadelphia, Mississippi 39350 Phone: 601-656-2582 Fax: 601-656-0670 Phillip Martin, Licensee Judy I. Rudolph, Administrator Proprietary Medicaid Capacity: 120 Hilltop Manor, Inc. 101 Kirkland Street Union, Mississippi 39365 Phone: 601-774-8233 Fax: 601-774-5177 J. Stephen Eaton, Licensee Dewanda S. Page, Administrator Proprietary Medicaid/Medicare Capacity: 60

Neshoba County Nursing Home 1001 Holland Avenue Philadelphia, Mississippi 39350 Phone: 601-663-1200 Fax: 601-663-1497 Marvin Page, Licensee Lawrence C. Graeber, Administrator Public Medicaid/Medicare Capacity: 118

Newton County

Bedford Care Center of Newton (Formerly Conva-Rest of Newton) 1009 South Main Street Newton, Mississippi 39345 Phone: 601-634-6601 Fax: 601-683-3081 Nicole M. Bevon, Licensee Bobby Welborn, Administrator Proprietary Medicaid/Medicare Capacity: 120

Noxubee County

Noxubee County Nursing Home 606 North Jefferson Street Macon, Mississippi 39341 Phone: 662-726-2097 Fax: 662-726-5784 Richard McCann, Licensee Arthur M. Nester, Administrator Public Medicaid Capacity: 60

Oktibbeha County

Starkville Manor Nursing Home 1001 Hospital Road Starkville, Mississippi 39759 Phone: 662-323-6360 Fax: 662-323-4413 J. Stephen Eaton, Licensee John C. Thomas, Administrator Proprietary Medicaid/Medicare Capacity: 119

Panola County

Beverly Healthcare of Batesville 154 Woodland Road P.O. Box 1469 Batesville, Mississippi 38606 Phone: 662-563-5636 Fax: 662-563-5815 Dave Devereaux, Licensee Antionette Lambert, Administrator Proprietary Medicaid/Medicare Capacity: 130

Sardis Community Nursing Home 613 East Lee Street Sardis, Mississippi 38666 Phone: 662-487-2720 Fax: 662-487-0040 John Stassi, Licensee Brenda D. Riley, Administrator Non-profit Medicaid Capacity: 60

Pearl River County

Pearl River County Nursing Home 305 West Moody Street P. O. Box 392 Poplarville, Mississippi 39470 Phone: 601-795-4543 Harry S. Garrett, Licensee Dorothy C. Bilbo, Administrator Non-Profit Medicaid Capacity: 66 Picayune Convalescent Center 1620 Read Road Picayune, Mississippi 39466 Phone: 601-798-1811 Keri H. Ladner, Licensee & Administrator Proprietary Medicaid/Medicare Capacity: 120

Perry County

Perry County Hospital Nursing Center 206 Bay Avenue P. O. Box 1620 Richton, Mississippi 39476 Phone: 601-788-2490 Timothy Lewis. Licensee Verna Cook, Administrator Public Medicaid/Medicare Capacity: 73

Pike County

Beverly Healthcare Southwest 415 Marion Avenue McComb, Mississippi, 39648 Phone: 601-684-8700 Fax: 601-249-2982 James C. Landers, Licensee Johnnie Walters, Jr., Administrator Proprietary Medicaid/Medicare Capacity: 140 Increased from 130 beds

Camellia Estates 1714 White Street McComb, Mississippi 39648 Phone: 601-250-0066 Fax: 601-250-0640 Bobby L. Beebe, Jr., Licensee Jayne Robinson, Administrator Proprietary Capacity: 30 McComb Extended Care & Nursing Home 501 South Locust Street McComb, Mississippi 39648 Phone: 601-684-8111 Fax: 601-684-2881 Stephen Eaton, Licensee Stacy Morgan, Administrator Proprietary Medicaid/Medicare Capacity: 145

Pontotoc County

Gracel ands Care Center of Pontotoc 278 Eight Street West Pontotoc, Mississippi 38863 Phone: 662-489-6411 Fax: 662-489-8498 Larry Overstreet, Licensee & Administrator Proprietary Medicaid/Medicare Capacity: 60

Pontotoc Hospital 176 South Main Street P. O. Box 790 Pontotoc, Mississippi 38863 Phone: 662-488-7640 Fax: 662-488-7675 Jeff Barber, Ph. D., Licensee Fred B. Hood, Administrator Proprietary Medicaid/Medicare Capacity: 44

Sunshine Rest Home 1677 Highway 9 North Pontotoc, Mississippi 38863 Phone: 662-489-1189 Fax: 662-489-6634 James Westmorel and, Licensee & Administrator Proprietary Medicaid/Medicare Capacity: 60

Prentiss County

Longwood Community Living Center 200 Long Street P. O. Box 326 Booneville, Mississippi 38829 Phone: 662-728-6234 Fax: 662-728-6944 Douglas M. Wright, Licensee Teresa W. Davis, Administrator Proprietary Medicaid/Medicare Capacity: 64

Quitman County

Ouitman County Nursing Home 1350 Getwell Drive Marks, Mississippi 38646 Phone: 662-326-8031 Fax: 662-326-2717 Richard E. Waller, M.D., Licensee Patricia A. Yates, R.N., Administrator Proprietary Medicaid Capacity: 60

Rankin County

Beverly Heal thcare Crossgate 355 Crossgates Boulevard Brandon, Mississippi 39042 Phone: 601-825-3192 Fax: 601-825-6398 James C. Landers, Licensee Margaret Heggins, Administrator Proprietary Medicaid/Medicare Capacity: 230

Brandon Court 100 Burhman Road Brandon, Mississippi 39042 Phone: 601-664-2259 Fax: 601-664-2260 Bobby L. Beebe, Jr., Licensee Becky Huff, Administrator Proprietary Medicaid/Medicare Capacity: 100 Increased from 60 beds 7/01/01 Brandon Living Center 100 Burnham Road Brandon, Mississippi 39042 Phone: 601-664-2259 Fax: 601-664-2260 Bobby L. Beebe, Jr., Licensee Becky Huff, Administrator Propri etary Medi care Capacity: 40 Closed 7/01/01 Briar Hill Rest Home Inc. 1201 Gunter Road Florence, Mississippi 39073 Phone: 601-939-6371 Fax: 601-939-9996 Barbara M. Bridges, Licensee & Administrator Propri etary Medi cai d Capacity: 60 Jaquith Nursing Home -Jaquith Inn P.O. Box 7 Whitfield, Mississippi 39193 Phone: 601-351-8142 Fax: 601-351-8243 A. Randal Hendrix, Ph.D., Licensee James G. Chastain, Administrator Public Medi cai d Capacity: 87 Decreased from 479 between May 5, 2001 and August 1, 2001 Jaguith Nursing Home - Adams Inn Whitfield, Mississippi 39193 Phone: 601-351-8081 Fax: 601-351-8243 Albert Randel Hendrix, Ph.D., Li censee James G. Chastain, Administrator Public Medi cai d Capacity: 59 Li censed 6/25/01

Jaquith Nursing Home - Jefferson Inn Whitfield, Mississippi 39193 Phone: 601-351-8194 Fax: 601-35108243 Albert Randel Hendrix, Ph.D., Li censee James G. Chastain, Administrator Public Medi cai d Capacity: 86 Li censed 6/04/01 Jaquith Nursing Home - Madison Inn Whitfield, Mississippi 39193 Phone: 601-351-8151 Fax: 601-351-8243 Albert Randel Hendrix, Ph.D., Li censee James G. Chastain, Administrator Public Medi cai d Capacity: 85 Li censed 8/01/01 Jaguith Nursing Home - Monroe Inn Whitfield, Mississippi 39193 Phone: 601-351-8103 Fax: 601-351-8243 Albert Randel Hendrix, Ph.D., Li censee James G. Chastain, Administrator Public Medi cai d Capacity: 88 Li censed 5/21/01 Jaguith Nursing Home -Washington Inn Whitfield, Mississippi 39193 Phone: 601-351-8275 Fax: 601-35108243 Albert Randel Hendrix, Ph.D., Li censee James G. Chastain, Administrator Public Medi cai d Capacity: 74 Li censed 5/05/01

Scott County

Lackey Convalescent Home 266 First Avenue Forest, Mississippi 39074 Phone: 601-469-3951 Fax: 601-469-3681 Joe S. McNulty, III, Licensee Donna G. Riser, Administrator Public Non-Participating Capacity: 30

Miss. Care Center of Morton 96 Old Highway 80 East P.O. Box 459 Morton, Mississippi 39117 Phone: 601-732-6361 Fax: 601-732-2220 Michael Overstreet, Licensee Garry H. Pace, Administrator Proprietary Medicaid Capacity: 120

Sharkey County

Heritage Manor of Rolling Fork 431 West Race Street P. 0. Box 279 Rolling Fork, Mississippi 39159 Phone: 662-873-6218 Fax: 662-873-6050 John Stassi, Licensee Mena Duthu, Administrator Public Leased Medicaid/Medicare Capacity: 60

Simpson County

Bedford Care Center of Mendenhall (Formerly Conva-Rest of Mendenhall) 925 West Mangum Avenue Mendenhall, Mississippi 39114 Phone: 601-847-1311 Fax: 601-847-0857 Michael E. McElroy, Licensee Carolyn Davis, Administrator Proprietary Medicaid/Medicare Capacity: 60 Hillcrest Nursing Center 1401 First Avenue, N.E. Magee, Mississippi 39111 Phone: 601-849-0384 Fax: 601-849-9327 Steven Delaney, Licensee Cherry L. Jones, Administrator Proprietary Medicaid/Medicare Capacity: 120

Smith County

Rolling Acres Retirement Center 309 Magnolia Drive P.O. Box 128 Raleigh, Mississippi 39153 Phone: 601-782-4244 Fax: 601-782-9616 Cynthia B. Culliver, Licensee Cleta Mullins, Administrator Proprietary Medicaid Capacity: 121

Stone County

Azal ea Gardens Nursing Center 530 Hall Street Wiggins, Mississippi 39577 Phone: 601-928-5281 Fax: 601-928-9956 H. C. Cain, Licensee Joan E. Smith, Administrator Non-Profit Medicaid/Medicare Capacity: 149

Sunflower County

Beverly Healthcare Ruleville 800 Stansel Drive Ruleville, Mississippi 38771 Phone: 662-756-4361 Fax: 662-756-2788 Dave Devereaux, Licensee Kathy Conn, Administrator Proprietary Medicaid/Medicare Capacity: 109 Indianola Health & Rehab. Center 401 Highway 82 West Indianola, Mississippi 38751 Phone: 662-887-2682 Fax: 662-887-3817 Boyd P. Gentry, Licensee Robin C. Skelton, Administrator Proprietary Medicaid/Medicare Capacity: 75

Walter B. Crook Nursing Facility 840 North Oak Avenue Ruleville, Mississippi 38771 Phone: 662-756-2711 Fax: 662-756-4114 Joseph T. Hammond III, Licensee Sally Long, Administrator Non-Profit Medicaid/Medicare Capacity: 52 Increased from 47 beds

Tallahatchie County

Tallahatchie General Hospital Extended Care Facility 201 South Market Street P. 0. Box 230 Charleston, Mississippi 38921 Phone: 662-647-5535 Fax: 662-647-3677 Bobby J. Brunson, Jr., Licensee & Administrator Public Medicaid Capacity: 68

Tate County

Senatobia Convalescent Center 402 Getwell Drive Senatobia, Mississippi 38668 Phone: 662-562-5664 Fax: 662-562-0054 Denver Northrip, Licensee Thomas Hand, Administrator Proprietary Medicaid Capacity: 120

Tippah County

Beverly Heal thcare Ripley 101 Cunningham Drive Ripley, Mississippi 38663 Phone: 662-837-3011 Dave Devereaux, Licensee John David Seay, Administrator Proprietary Medicaid/Medicare Capacity: 130

Rest Haven Nursing Home 103 Cunningham Drive Ripley, Mississippi 38663 Phone: 662-837-3062 Fax: 662-837-1395 Bill Orand, Licensee Aileen Holt, Administrator Proprietary Medicaid/Medicare Capacity: 60

Ti ppah County Nursi ng Home 1005 Ci ty Avneue North Ri pl ey, Mi ssi ssi ppi 38663 Phone: 662-837-9221 Fax: 662-837-2110 Barry Hobson, Li censee Jerry Y. Green, Admi ni strator Non-Profi t Medi cai d/Medi care Capaci ty: 40

Ti shomi ngo County

Ti shomi ngo Communi ty Livi ng Center 1410 West Qui tman Street P. 0. Box 562 Iuka, Mississi ppi 38852 Phone: 662-423-3422 Douglas M. Wright, Sr, Licensee Debra C. Sullivan, Administrator Proprietary Medicai d/Medicare Capacity: 73 Increased from 66 beds 3/01/01 Ti shomi ngo Manor 230 Khaki Street Luka, Mi ssi ssi ppi 38852 Phone: 662-423-9112 Fax: 662-423-9121 John Stassi, II, Li censee Carol yn Wilson, Administrator Proprietary Medi cai d/Medi care Capacity: 120

Tunica County

Tuni ca Conval escent Center 1024 Highway 61 South Tuni ca, Mississippi 38676 Phone: 662-363-3164 Richard Waller, M.D., Licensee Barbara Lenard, Administrator Proprietary Medicaid Capacity: 60

Union County

Gracel and Care Center of New Albany 118 South Glenfield Road New Albany, Mississippi 38652 Phone 662-534-9506 Fax: 662-534-2407 W. Larry Overstreet, Licensee Karen L. Clayton, Administrator Proprietary Medicaid Capacity: 120

Walthall County

Beverly Heal thcare Tylertown 200 Medical Circle Tylertown, Mississippi 39667 Phone: 601-876-2107 Fax: 601-876-5990 James C. Landers, Licensee Glenn A. Canty, Administrator Proprietary Medicaid/Medicare Capacity: 60 Billdora Nursing Home 314 Enochs Street Tylertown, Mississippi 39667 Phone: 601-876-2173 Fax: 601-876-4904 C. Bruce Kelly, Licensee Sue Griffith, Administrator Proprietary Medicaid/Medicare Capacity: 77 Increased from 73 beds 8/20/01

Warren County

Heritage House Nursing Center 3103 Wisconsin Avenue P. 0. Box 820485 Vicksburg, Mississippi 39180 Phone: 601-638-1514 Joe Sadler, Licensee Robert Greer, Administrator Proprietary Non-participating Capacity: 60

River Region Skilled Nursing Facility 100 McAuley Drive Vicksburg, Mississippi 39183 Phone: 601-631-2195 Alan Daugherty, Licensee Amy U. Brown, RN, NHA, Administrator Proprietary Medicare Capacity: 31

Shady Lawn Nursing Home 60 Shady Lawn Place Vicksburg, Mississippi 39180 Phone: 601-636-1448 Fax: 601-636-8811 J. Larry Williams, Licensee Starann H. MacDonald, Administrator Proprietary Medicaid/Medicare Capacity: 100 Vicksburg Convalescent Home 1708 Cherry Street Vicksburg, Mississippi 39180 Phone: 601-638-3632 Fax: 601-638-3998 J. Larry Williams, Licensee Frank D. Lamier, Administrator Proprietary Medicaid/Medicare Capacity: 100

Vicksburg Trace Haven 2850 Porter's Chapel Road Vicksburg, Mississippi 39180 Phone: 601-638-9211 Fax: 601-636-4986 Peggy Mingee, Licensee & Administrator Proprietary Medicaid/Medicare Capacity: 120

Washington County

Arnold Avenue Nursing Home 402 Arnold Avenue Greenville, Mississippi 38701 Phone: 662-332-0318 Fax: 662-335-7892 Richard T. Daspit, Sr., Licensee Diane Oltremari, Administrator Non-Profit Medicaid/Medicare Capacity: 60

Autumn Leaves Nursing Home 570 North Solomon Street Greenville, Mississippi 38703 Phone: 662-335-5863 Richard T. Daspit, Sr., Licensee Angie Whittington, Administrator Non-profit Medicaid/Medicare Capacity: 60 Greenville Convalescent Home 1935 North Theobald Street Extended Greenville, Mississippi 38703 Phone: 662-334-4501 Nancy Pryor, Licensee Bonnie M. Hatten, Administrator Proprietary Medicaid Capacity: 120

Miss. Care Center of Greenville 1221 East Union Street Greenville, Mississippi 38701 Phone: 662-335-5811 Fax: 662-332-2551 Michael Overstreet, Licensee Tessa Cooper, Administrator Proprietary Medicaid Capacity: 116

Wayne County

Pine View Health Care Center 1304 Walnut Street Waynesboro, Mississippi 39367 Phone: 601-735-9025 Fax: 601-735-0813 Scott Bell, Licensee Joan V. Stanford, Administrator Proprietary Medicaid Capacity: 90

Webster County

Beverly Heal thcare Eupora 200 Wal nut Avenue Eupora, Mississippi 39744 Phone: 662-258-8293 Fax: 662-258-2345 James Landers, Licensee Gerald C. Gary, Administrator Proprietary Medicaid/Medicare Capacity: 119 Increased from 109 beds 11/16/01 Webster Health Services Inc. 500 Veterans Memorial Blvd. Eupora, Mississippi 39744 Phone: 662-258-6221 Fax: 662-258-9291 Jeff Barber, Ph.D., Licensee Harold H. Whitaker, Administrator Non-Profit Medicaid/Medicare Capacity: 36

Wilkinson County

Beverly Heal thcare Center Centreville 166 South Lafayette Street Centreville, Mississippi 39631 Phone: 601-645-5253 Fax: 601-645-6389 David R. Banks, Licensee Stephanie Burton, Administrator Public Medicaid/Medicare Capacity: 105

Winston County

Care Center of Louisville 543 East Main Street Louisville, Mississippi 39339 Phone: 662-773-8047 John Jamison, III, Licensee Bruce Stone, Administrator Proprietary Medicaid/Medicare Capacity: 60

Winston County Nursing Home 562 East Main Street Louisville, Mississippi 39339 Phone: 662-773-6211 Fax: 662-773-6223 Jerry Donald, Licensee W. Dale Saulters, Administrator Non-profit Medicaid/Medicare Capacity: 120

Yalobusha County

Yalobusha County Nursing Home 630 South Main Street Water Valley, Mississippi 38965 Phone: 662-473-1411 Fax: 662-473-4922 Smiley Arlington, Licensee Chris Wall, Administrator Public Medicaid Capacity: 72

Yazoo County

Martha Coker Convalescent Home 401 East Ninth Street Yazoo City, Mississippi 39194 Phone: 662-746-4621 Jean T. Baskin, Licensee Julie M. Hoffman, Administrator Non-Profit Non-Participating Capacity: 41

Yazoo City Health & Rehab. Center 925 Calhoun Avenue Yazoo City, Mississippi 39194 Phone: 662-746-6651 Fax: 662-746-6090 Boyd P. Gentry, Licensee Lisa A. Collins, Administrator Proprietary Medicaid/Medicare Capacity: 180

Licensed ICF/MRs

Coahoma County

Del ta Manor 701 Highway 322 West Clarksdale, Mississippi 38614 Phone: 662-627-2212 Fax: 662-627-1727 Thomas D. Scott, Licensee Linda M. Brady, Administrator Proprietary Medicaid Capacity: 132

Harrison County

South Mississippi Regional Center 1170 West Railroad Street Long Beach, Mississippi 39560 Phone: 228-868-2923 Fax: 228-865-9364 A. Randal Hendrix, Ph.D., Licensee Pamela C. Baker, Ph.D., Administrator Public Medicaid Capacity: 260

Jones County

Clover Circle ICF/MR Ellisville State School 1101 Highway 11 South Ellisville, Mississippi 39437 Phone: 601-477-9384, Ext. 294 Fax: 601-477-5700 A. Randal Hendrix, Ph.D., Licensee James Walters, Administrator Public Medicaid Capacity: 172 Lakeview ICF/MR Ellisville State School 1101 Highway 11 South Ellisville, Mississippi 39437 Phone: 601-477-9384 Fax: 601-477-5700 A. Randel Hendrix, Ph. D. Licensee Roger Jordan, Administrator Public Medicaid Capacity: 94

Meadow Manor ICF/MR Ellisville State School 1101 Highway 11 South Ellisville, Mississippi 39437 Phone: 601-477-9384 Fax: 601-477-5700 A. Randal Hendrix, Ph.D., Licensee Julia Sutherland, Administrator Public Medicaid Capacity: 138

Pecan Grove ICF/MR Ellisville State School 1101 Highway 11 South Ellisville, Mississippi 39437 Phone: 601-477-5865 Fax: 601-477-5700 A. Randal Hendrix, Ph.D., Licensee Willie Jefferson, Administrator Public Medicaid Capacity: 283

Lafayette County

Woodl ane ICF/MR North Mississippi Regional Center 967 Regional Center Drive Oxford, Mississippi 38655 Phone: 662-234-1476 Fax: 662-234-1699 A. Randal Hendrix, Ph.D., Licensee Carole B. Haney, Administrator Public Medicaid Capacity: 430

Lincoln County

Lincoln Residential Center 524 Brookman Drive Brookhaven, Mississippi 39601 Phone: 601-835-1884 Fax: 601-833-0430 Thomas Scott, Licensee Charlyn Stafford Beeson, Administrator Proprietary Medicaid Capacity: 140

Madison County

Canton Manor 1145 East Ti sdal e Avenue Canton, Mi ssi ssi ppi 39046 Phone: 662-859-6712 Fax: 662-859-2355 Thomas D. Scott, Li censee Margueri te Rufus, Admi ni strator Propri etary Medi cai d Capaci ty: 132

Oktibbeha County

Rolling Hills Development Center 200 Womack Road Starkville, Mississippi 39759 Phone: 662-323-9183 Fax: 662-323-1089 Thomas D. Scott, Licensee Chuck Prestwood, Administrator Proprietary Medicaid Capacity: 132

Rankin County

Hudspeth Regional Center Highway 475 South P.O. Box 127-B Whitfield, Mississippi 39193 Phone: 601-664-6000 Fax: 601-354-6945 A. Randal Hendrix, Ph.D., Licensee John P. Lipscomb, Ph.D., Administrator Non-Profit Medicaid Capacity: 395 Increased from 375 beds 1/19/01

Simpson County

Millcreek, ICF/MR 900 First Avenue, Northeast Magee, Mississippi 39111 Phone: 601-849-4221 Fax: 601-849-6427 Kevin P. Sheehan, Licensee Margaret F. Tedford, Administrator Proprietary Medicaid Capacity: 125

W. L. Jaquith ICF/MR
Boswell Regional Center
P. O. Box 128
Sanatorium, Mississippi 39112
Phone: 601-867-5000
Fax: 601-849-2586
A. Randal Hendrix, Ph. D., Licensee
Bruce W. Womack, Administrator
Public
Medicaid
Capacity: 198

Licensed Psychiatric Residential Facilities

DeSoto County

Parkwood Behavioral Health System 8135 Goodman Road Olive Branch, Mississippi 38654 Phone: 662-895-4900 M. Andrew Mayo, Ph. D., Licensee & Administrator Proprietary Medicaid Capacity: 40

Hinds County

Cares Center, Inc. 402 Wesley Avenue Jackson, Mississippi 39202 Phone: 601-360-0583 Fax: 601-360-0585 Jack Spradling, Licensee Terry L. Hight, Ph.D., Administrator Non-profit Capacity: 30

Pontotoc County

Millcreek of Pontotoc 1814 Highway 15 North Pontotoc, Mississippi 38863 Phone: 662-488-8878 Fax: 662-488-8767 Kevin P. Sheehan, Licensee Robert Smith, Administrator Capacity: 48

Simpson County

Millcreek Psychiatric Residential Treatment Facility 900 First Avenue, Northeast Magee, Mississippi 39111 Phone: 601-849-4221 Fax: 601-849-6427 Kevin P. Sheehan, Licensee Margaret F. Tedford, Administrator Proprietary Medicaid Capacity: 55

Winston County

Di amond Grove Center 2311 Highway 15 South P.O. Box 848 Louisville, Mississippi 39339 Phone: 601-779-0119 Fax: 601-779-0126 Jackie Edwards, Licensee Ken O'Rourke, Administrator Non-Profit Capacity: 30 Closed

Licensed Personal Care Homes

Adams County

Arnold's Personal Care Home 720 North Rankin Street Natchez, Mississippi 39120 Phone: 601-442-7519 Rebecca N. Foreman, Licensee & Administrator Proprietary Capacity: 15

Magnolia House Inc. 311 Highland Boulevard Natchez, Mississippi 39120 Phone: 601-446-5097 Fax: 601-442-5930 Chris Cheek, Licensee Lisa Welsh, Administrator Proprietary Capacity: 53

Prosperity House 886 Kingston Road Natchez, Mississippi 39120 Phone: 601-442-6814 Fax: 601-304-0959 Vernadine Bradford, Licensee & Administrator Proprietary Capacity: 12

Alcorn County

Country Cottage Assisted Living 3002 North Polk Corinth, Mississippi 38834 Phone: 662-287-7811 Wade C. White, Licensee Pamela Hatcher, Administrator Proprietary Capacity: 29 Dogwood Plantation of Corinth Assisted Living (Formerly Dogwood of Corinth) 1101 Levee Road Corinth, Mississippi 38834 Phone: 662-286-7021 Fax: 662-286-7074 DuJuana Frazier Thompson, Licensee & Administrator Proprietary Capacity: 24

Attala County

Atwood Personal Care Home I 406 North Jackson Street Kosci usko, Missi ssi ppi 39090 Phone: 662-289-2547 Fax: 662-289-3334 Mark P. Atwood, Licensee & Administrator Proprietary Capacity: 9 Increased from 8 beds 6/15/01

Atwood Personal Care Home II 328 Goodman Street Kosci usko, Mississippi 39090 Phone: 662-289-2547 Fax: 662-289-3334 Mark P. Atwood, Licensee & Administrator Proprietary Capacity: 22

Benton County

Oak Hill Personal Care Home 16035 Boundary Drive Ashland, Mississippi 38603 Phone: 662-224-8152 Fax: 662-224-6951 Doris Hopkins, Licensee & Administrator Proprietary Capacity: 46 Increased from 39 4/01/00

Bolivar County

Cornerstone Personal Care Home 102 East McWilliams Street P.O. Box 126 Winstonville, Mississippi 38781 Phone: 662-741-2703 Charline Brandon, R.N., Licensee & Administrator Non-profit Capacity: 16

Lawson Personal Care Home 407 Old Highway 61 Shaw, Mississippi 38773 Phone: 662-754-3278 Helen F. Lawson, Licensee & Administrator Proprietary Capacity: 13

Calhoun County

Bruce Personal Care Home 176 Highway 9 North Bruce, Mississippi 38915 Phone: 662-412-5100 Hugh C. Franklin, Licensee Maurice B. Martin, Administrator Public Leased Capacity: 20

Chickasaw County

Langford's Magnolia Personal Care Home 127 Country Road 31 Houston, Mississippi 38851 Phone: 662-456-9400 Fax: 662-628-4018 Nancy A. Langford, Licensee & Administrator Proprietary Capacity: 20

Clarke County

Gol den Meadow Special ty Care 4043 Country Road 110 Shubuta, Mississippi 36355 Phone: 601-735-2643 Fax: 601-735-5180 Keith Winters, Licensee & Administrator Proprietary Capacity: 20 Decreased from 23 beds 4/01/02

H. C. Watkins Memorial Hospital Personal Care Home
605 South Archusa Avenue
Quitman, Mississippi 39355
Phone: 601-776-6925
Fax: 601-776-3234
O. Wayne Bryd, Licensee
Fred A. Truesdale, Jr., Administrator
Non-Profit
Capacity: 3
Decreased from 5 beds

Magnolia Plantation Easy Living 115 East Donald Street Quitman, Mississippi 39355 Phone: 601-776-0008 Lesia Graham, Licensee Gaye Stokes, Administrator Proprietary Capaciaty: 13 Closed

Clay County

Fondern's Personal Care Home Route 1, Box 912 Pheba, Mississippi 39755 Phone: 662-494-7119 Betty Fondern-Phelps, Licensee & Administrator Proprietary Capacity: 7 Waverly Care Home 315 West Broad Street West Point, Mississippi 39773 Phone: 662-494-0074 Fax: 662-494-7189 Robin B. Foster, Licensee & Administrator Proprietary Capacity: 21

Coahoma County

Flowers Glen Personal Care 1251 Lee Drive Clarksdale, Mississippi 38614 Phone: 662-627-2222 Fax: 662-627-1703 Steve McAllily, Licensee Eudora Danehower, Administrator Non-profit Capacity: 26

Covington County

Covington Ridge Retirement Personal Care Home 100 Covington Ridge Place #30 Collins, Mississippi 39428 Phone: 601-765-1100 Kevin Cooksey, Licensee & Administrator Proprietary Capacity: 29

DeSoto County

Hermi tage Gardens of Southaven 108 Clarington Drive Southaven, Mississippi 38671 Phone: 662-349-9350 Fax: 662-349-7053 Les Breckenridge, Licensee Janet Cooper, Administrator Capacity: 66 Wesley Meadows Retirement Community
(Formerly Wesley Meadows Personal
 Care Home)
1325 McIngvale Road
Hernando, Mississippi 38632
Phone: 662-429-2070
Fax: 662-429-2496
Stephen L. McAlilly, Licensee
L. Joy Allen, Administrator
Non-Profit
Capacity: 30

Forrest County

The Arlington 2807 Arlington Loop Hattiesburg, Mississippi 39402 Phone: 601-288-8100 Fax: 601-288-8116 Barry P. Haywood, Licensee & Administrator Public Capacity: 34 Closed 7/03/00

Hartford Place Personal Care 705 Hall Avenue Hattiesburg, Mississippi 39401 Phone: 601-545-8333 Gary H. McMahan, Licensee & Administrator Proprietary Capacity: 20

Jamison Personal Care Home 515 James Street Petal, Mississippi 39465 Phone: 601-544-2072 Fax: 601-264-9307 Pauline Jamison, Licensee & Administrator Public Capacity: 10

Loyal ton of Hattiesburg 103 Fox Chase Drive Hattiesbsurg, Mississippi 39402 Phone: 601-271-2177 Fax: 601-271-2411 Daniel R. Baty, Licensee Debbie Herring, Administrator Proprietary Capacity: 83 Pine Meadow Al zheimer Special Care Center 107 Fox Chase Drive Hattiesburg, Mississippi 39401 Phone: 601-271-8480 Fax: 601-271-2510 Jerry Erwin, Licensee Deborah King, Administrator Proprietary Capacity: 56

TLC Personal Care Home 121 College Street Hattiesburg, Mississippi 39401 Phone: 601-582-0006 Randall Williams, Licensee & Administrator Proprietary Capacity: 14

George County

Benndal e Personal Care Home 118 gol den Years Drive Lucedal e, Mississippi 39452 Phone: 601-945-5100 Fax: 601-945-2123 Juanita Marre Casey, Licensee & Administrator Proprietary Capacity: 11 Increased from 10 beds

George County Retirement Center 578 Park Street Lucedale, Mississippi 39452 Phone: 601-947-2152 Mary E. Banks, Licensee & Administrator Public Leased Capacity: 10

Ramsey Springs Village 258 Vestry Road Perkinston, Mississippi 39573 Phone: 601-945-2862 Bronlyn Parker, Licensee & Administrator Capacity: 31 Decreased to 20 beds 4/01/02 Silvercrest Adult Care 1272 Highway 98 West Lucedale, Mississippi 39452 Phone: 601-947-9312 Proprietary Dana H. Eubanks, Licensee Rita L. Perkins, Administrator Capacity: 9

Smith Manor 15255 Highway 613 Lucedale, Mississippi 39452 Phone: 601-947-7796 Mark Smith, Licensee Sherry Smith, Administrator Proprietary Capacity: 9 Decreased from 12 beds

Grenada County

Gracel and of Grenada, Inc. 1855 Hill Drive Grenada, Mississippi 38901 Phone: 662-226-8556 Fax: 662-229-0556 Becky C. Adams, Licensee Gale Steed, Administrator Proprietary Capacity: 38

Gracel and of Grenada North 21 Rosemont Drive Grenada, Mississippi 38901 Phone: 662-226-3363 Fax: 662-226-5406 Becky C. Adams, Licensee Emily Robin Gregg, Administrator Proprietary Capacity: 36

Stanford House Personal Care, Inc.
759 Hickory Drive
Grenada, Mississippi 38901
Phone: 662-226-2493
Jane P. Stanford, Licensee &
 Administrator
Proprietary
Capacity: 7

Hancock County

Dunbar Village Courtyard Assisted Living 725 Dunbar Avenue Bay St. Louis, Mississippi 39520 Phone: 228-466-3099 Fax: 228-466-3994 Robert K. Goddard, Licensee Jill Mack, Administrator Proprietary Capacity: 35

Harrison County

Alpha Personal Care Home 2521 21st Street Gulfport, Mississippi 39501 Phone: 228-864-0580 Paul Sullivan, Licensee Kellie Compton, Administrator Proprietary Capacity: 14

Chapman Oaks, Inc. 210 Roberts Street Long Beach, Mississippi 39560 Phone: 228-868-7199 Fax: 228-868-9977 Brenda Chapman, Licensee & Administrator Non-Profit Capacity: 15 Decreased from 20 beds 4/01/01

Connecting Hearts 16116 Vick Road Gulfport, Mississippi 39503 Phone: 228-831-4242 Eric Beamon, Licensee Jeanette Davis, Administrator Proprietary Capacity: 8

Loyal ton of Biloxi 2120 Enterprise Drive Biloxi, Mississippi 39531 Phone: 228-388-0946 Fax: 228-388-8951 Daniel R. Baty, Licensee Nancy Hayden, Administrator Public Capacity: 83 Seashore Personal Care Center 1450 Beach Boulevard Biloxi, Mississippi 39530 Phone: 228-435-3860 Fax: 228-435-9957 Steve McAllily, Licensee Stanley C. Maynard, Administrator Non-profit Capacity: 50

Twin Oaks @ Pass Christian 410 St. Louis Street Pass Christian, Mississippi 39571 Phone: 228-452-1448 Fax: 228-452-1474 Felix L. Lista, Licensee Patricia Clendenin-McPeek, Administrator Proprietary Capacity: 61

Westchester Personal Care Home 305 Church Avenue Long Beach, Mississippi 39560 Phone: 228-863-4337 Fax: 228-863-5280 Emmanuel G. DeFraites, Jr., Licensee Rebecca Kay DeFraites, Administrator Public Capacity: 23

Hinds County

Alpha & Omega Personal Care Home 131 South Prentiss Street Jackson, Mississippi 39203 Phone: 601-354-2171 Rev. Myrtle McAllister, Licensee & Administrator Non-Profit Capacity: 13

Ammons Personal Care Home 538 Earl Street Jackson, Mississippi 39204 Phone: 601-960-0705 Viola F. Ammons, Licensee & Administrator Non-profit Capacity: 8 Autumn Light Inc. 1458 Moncure Marble Road Terry, Mississippi 39170 Phone: 601-878-9684 Edna Poe, Li censee Jerome Talbert, Administrator Non-Profit Capacity: 23 Burns Street Assisted Living 532 Burns Street Jackson, Mississippi 39203 Barbara Spencer, Li censee & Administrator Phone: 601-355-9709 Propri etary Capacity: 22 Catherine's Personal Care Home 852 Crawford Street P.O. Box 1723 Jackson, Mississippi 39203 Catherine Taylor, Licensee & Admini strator Phone: 601-968-9977 Propri etary Capacity: 6 Central Mississippi Personal Care Home 915 Hunt Street Jackson, Mississippi 39203 Phone: 601-355-8076 Robert E. Ward, Licensee & Admi ni strator Non-Profit Capacity: 13 Community Welfare and Health Center 1208 Wiggins Street Jackson, Mississippi 39203 Phone: 601-352-4721 Jimmie C. Robinson, Sr., Licensee Ruth Evans, Administrator Non-Profit Capacity: 14

El dercare Personal Care Home 232 Moss Avenue 39209 Jackson, Mississippi Phone: 601-969-2273 Fax: 601-969-0063 LaFrances Evans, Li censee & Administrator Non-Profit Capacity: 11 Erie Personal Care Home 606 Erie Street Jackson, Mississippi 39201 Phone: 601-948-6862 Laura Lee Henry, Licensee & Administrator Non-Profit Capacity: 5 F & K Personal Care Home 3729 Parkway Avenue Jackson, Mississippi 39213 Phone: 601-366-4334 Frankie Lee Roberts, Licensee & Administrator Non-profit Capacity: 4 Did not renew license Gena's Four Season's Personal Care Home 103 Jackson Street Edwards, Mississippi 39066 Phone: 601-852-9300 Diane Wheaton, Licensee & Admi ni strator Capacity: 8 Izora's Personal Care Home 430 Earle Street Jackson, Mississippi 39203 Phone: 601-352-6161 Eula Warner, Licensee & Administrator Non-Profit Capacity: 12

Lou's Personal Care Home 551 Earle Street Jackson, Mississippi 39203 Phone: 601-353-1144 Ester R. Stapleton, Licensee & Admi ni strator Non-Profit Capacity: 6 McAllister's Personal Care Home 425 Earle Street Jackson, Mississippi 39209 Phone: 601-354-2171 Rev. Myrtle McAllister, Licensee & Administrator Non-Profit Capaci ty: 11 Meena's Personal Care Home 2227 Old Vicksburg Road Clinton, Mississippi 39056 Phone: 601-924-4739 Muhammad A. Hari suddin, Li censee & Administrator Propri etary Capacity: 16 Moore Personal Care Home 253 Broadview Street Jackson, Mississippi 39209 Phone: 601-355-7539 Lula M. Moore, Licensee & Administrator Propri etary Capacity: 6 Closed 2002 Myles Retirement Home for the Golden Age 5911 Holmes Court Jackson, Mississippi 39213 Phone: 601-956-4185 Fax: 601-956-4314 Benni e M. Johnson, Li censee & Admi ni strator Public Capacity: 43 Relicensed 7/01/01

North Grove Personal Care Home 641 Flag Chapel Road Jackson, Mississippi 39209 Phone: 601-922-2008 Fax: 601-922-5003 Freddie Davis, Licensee Joann Robinson, Administrator Propri etary Capaci ty: 34 Parker's Personal Care Home 532 Earle Street Jackson, Mississippi 39203 Phone: 601-355-2030 Ruby T. Parker, Licensee & Admi ni strator Non-Profit Capaci ty: 16 Peach Orchard 4560 Methodist Home Road Jackson, Mississippi 39213 Phone: 601-366-2659 Barbara Spencer, Li censee & Administrator Propri etary Capacity: 29 Pope's Personal Care Home 4314 Sunset Drive Jackson, Mississippi 39213 Phone: 601-982-4012 Linda R. Pope, Licensee & Admi ni strator Non-profit Capacity: 6 Ramsey's Personal Care Home 438 Earle Street Jackson, Mississippi 39203 Phone: 601-949-3935 Fax: 601-982-3858 Richard Ramsey, Licensee & Administrator Non-Profit Capacity: 12

Riggs Manor Retirement Community 2300 Seven Springs Road Raymond, Mississippi 39154 Phone: 601-857-5011 Fax: 601-857-8131 Steven L. McAlilly, Licensee Kay Higginbotham, Administrator Non-Profit Capacity: 32 St. David's Personal Care Home 714 Rose Street Jackson, Mississippi 39203 Phone: 601-354-0690 Joyce Morgan, Licensee & Admi ni strator **Propri etary** Capacity: 8 Shanell's Personal Care Home 3227 Edward's Avenue Jackson, Mississippi 39213 Phone: 601-981-0815 Carnel I Kitchens, Licensee Patricia Riley, Administrator Propri etary Capacity: 7 Closed 2002 Strickland's Personal Care Home 516 Melba Street Jackson, Mississippi 39203 Phone: 601-944-1208 Christina Strickland, Licensee & Administrator Propri etary Capacity: 6 T's Personal Care Home 3651 Mosley Avenue Jackson, Mississippi 39206 Phone: 601-366-6484 Fax: 601-713-3353 Mary E. Tillman, Licensee & Admi ni strator

Non-profit Capacity: 10 Trace Point Assisted Living 501 East Northside Drive Clinton, Mississippi 39056 Phone: 601-926-1224 Fax: 601-926-2040 Dan Baty, Licensee Mike Davis, Administrator Propri etary Capacity: 88 Virgie Care Assisted Living Center 723 West Silas Brown Street Jackson, Mississippi 39204 Phone: 601-969-6043 Joyce D. Abston, Licensee & Adminstrator **Propri etary** Capacity: 6 Did not renew license Wells Personal Care Home 2403 Rutledge Avenue

Jackson, Mi ssi ssi ppi 39213 Phone: 601-981-3356 Eddi e Wells, Licensee & Administrator Proprietary Capacity: 5

Willow Creek Retirement Center 49 Willow Creek Lane Jackson, Mississippi 39212 Phone: 601-863-4201 Fax: 601-863-4202 Christopher Hughes, Licensee Daniel Logan, Administrator Proprietary Capacity: 21 Closed

Itawamba County

Country Wood Plantation 145 Watson Drive Mantachie, Mississippi 38855 Phone: 662-282-7808 Fax: 662-282-7738 Jimmy Young, Licensee Larry Loden, Administrator Proprietary Capacity: 16 Dogwood Plantation of Fulton 201 West Pierce Town Road Fulton, Mississippi 38843 Phone: 662-862-6120 James B. Shannon IV, Licensee Greg K. McKissick, Administrator Proprietary Capacity: 24

Phillips Personal Care Home 1207 Sandlin Road Fulton, Mississippi 38843 Phone: 662-862-2665 Dwight Phillips, Licensee Proprietary Capacity: 14

Jackson County

Alternative Personal Care Home 6816 Washington Avenue Ocean Springs, Mississippi 39564 Phone: 228-872-7022 Jackie B. Breland, Licensee Lynda G. Austin, Administrator Proprietary Capacity: 12

Dorcester Arms, Inc. 2820 Government Street Ocean Springs, Mississippi 39564 Phone: 228-875-0668 Fax: 228-875-6902 Theodore S. Johnson, Licensee Sonia R. Johnson, Administrator Proprietary Capacity: 34

The Gardens at Bay Towers 1203 Market Street Pascagoula, Mississippi 39567 Phone: 228-762-4881 Fax: 228-762-4843 Thomas Miller, Licensee & Administrator Proprietary Capacity: 48 The Gardens of Hurley 21701 County Home Road Moss Point, Mississippi 39562 Phone: 228-588-6227 Thomas Miller, Licensee & Administrator Non-Profit Capacity: 20 Closed

The Gardens at Ocean Springs 1260 Ocean Springs Road Ocean Springs, Mississippi 39564 Phone: 228-818-0650 Fax: 228-818-4856 Thomas A. Miller, Licensee Swayze Collier Administrator Proprietary Capacity: 25 Decreased from 36 4/1/02

Gautier Personal Care Home, Inc. 330 Highway 90 Gautier, Mississippi 39553 Phone: 228-497-6338 William D. Bridges, M.D., Licensee Charles D. Bridges, Administrator Proprietary Capacity: 39

HomeShare of Ocean Springs, Inc. 7400 Fountainbleau Road Ocean Springs, Mississippi 39564 Phone: 228-872-4663 Claudia I. Loving, Licensee & Administrator Proprietary Capacity: 10 Did not renew license

Maj esti c Personal Care Home, Inc. 2821 Ingalls Avenue Pascagoula, Mississippi 39567 Phone: 228-762-8866 Fax: 228-762-4499 Cynthia Long Evans, R. N., Administrator & Licensee Proprietary Capacity: 20 Restoration Adult Extended Care 2803 Criswell Avenue Pascagoula, Mississippi 39567 Phone: 228-762-7280 Nettie Johnson, Licensee & Administrator Non-profit Capacity: 11

Settlers Point 13625 Wilfred Seymour Road Ocean Springs, Mississippi 39565 Phone: 228-872-1746 Margret Kellum, Licensee & Administrator Proprietary Capacity: 10

Jones County

Cottonwood Manor, Inc. 3147 Old Amy Road Laurel, Mississippi 39443 Phone: 601-425-0095 Fax: 601-732-7065 Paulette Butler, Licensee & Administrator Proprietary Capacity: 24

Magnolia Gardens Assisted Living 91 Atwood Road Seminary, Mississippi 39479 Phone: 601-752-2729 Fax: 601-752-5192 Deborah D. Bonoit, Administrator Proprietary Capacity: 12

Northview Villa Personal Care 625 Northview Drive Laurel, Mississippi 39440 Phone: 601-426-3782 Fax: 601-426-2457 R. G. Hancock, Licensee & Administrator Proprietary Capacity: 54 Pillars of Laurel 945 West Drive Laurel, Mississippi 39440 Phone: 601-649-6660 Fax: 601-428-4685 John W. Jamison, III, Licensee Janis Cooley, Administrator Proprietary Capacity: 52

Stat Manor Personal Care 806 South 16th Avenue Laurel, Mississippi 39440 Phone: 601-649-7453 Barbara J. Hurst, Licensee & Administrator Proprietary Capacity: 9 Closed 2002

Kemper County

Kemper Community Personal Care Home Highway 16 East & 39 North DeKalb, Mississippi 39328 Phone: 601-743-5851 Royce D. Brough, III, M.D., Licensee Jerry L. Myrick, Administrator Proprietary Capacity: 6

Lafayette County

Azal ea Villas 100 Azal ea Drive Oxford, Mississippi 38655 Phone: 662-234-9600 Fax: 662-234-9670 J. Richard Doty, Licensee Anthony B. Wilson, Administrator Proprietary Capacity: 24

Hermi tage Gardens of Oxford 1488 Bel k Bl vd. Oxford, Mississippi 38655 Phone: 662-234-8244 Fax: 662-236-3043 Les Breckinridge, Licensee Teresa Hewrett, Administrator Proprietary Capacity: 66 Increased from 60 beds

Lamar County

Magnolia Place 4901 Highway 589 Sumrall, Mississippi 39482 Phone: 601-758-0600 Fax: 601-758-0610 Melinde Lott, Licensee & Administrator Profit Capacity: 15 Decreased from 21 beds

Windham House of Hattiesburg 37 Hillcrest Drive Hattiesburg, Mississippi 39402 Phone: 601-264-0058 Fax: 601-264-7329 Bobby Beebe, Licensee Gina Wright, Administrator Proprietary Capacity: 37 Decreased from 39 beds

Lauderdal e County

Al dersgate Personal Care Home 6600 Poplar Springs Drive Meridian, Mississippi 39305 Phone: 601-485-9484 Fax: 601-482-5567 Steve McAlilly, Licensee Lawona Broadfoot, Administrator Non-Profit Capacity: 60

Benchmark Personal Care, Inc. 6434 Dale Drive Marion, Mississippi 39342 Phone: 601-482-5606 Fax: 601-482-7801 Guy J. Howard I, Licensee Guy J. Howard II, Administrator Proprietary Capacity: 33 Closed 9/27/01 McCoy Personal Care Home 919 35th Avenue Meridian, Mississippi 39301 Phone: 601-693-4104 Mary Cleo McCoy, Licensee & Administrator Non-Profit Capacity: 15

Silverleaf Manor 4555 35th Avenue Meridian, Mississippi 39305 Phone: 601-483-4566 Fax: 601-483-1447 Dan Baty, Licensee Dotti Briggs, Administrator Proprietary Capacity: 80

Lawrence County

Heritage Manor Personal Care Home 2051 Ferguson Mill Road Silver Creek, Mississippi 39663 Phone: 601-886-7251 Fax: 601-886-9990 Carrol Ann Hudspeth, Licensee & Administrator Proprietary Capacity: 12

Leake County

Madden Memories Personal Care Home 240 Thaggard Road Madden, Mississippi 39109 Phone: 601-298-1000 Cindy Jones, Licensee Patsy Green, Administrator Proprietary Capacity: 12

Lee County

Avonlea Assisted Living & Retirement Community 2429 Lawndale Drive Tupelo, Mississippi 38801 Phone: 662-840-6163 Fax: 662-842-4742 Danny M. Barrows, Licensee Kenneth A. Long, Administrator Proprietary Capacity: 56

Dogwood Plantation #1 200 Knight Drive P.O. Box 1429 Saltillo, Mississippi 38866 Phone: 662-869-7009 Fax: 662-869-1016 James B. Shannon, IV, Licensee Greg K. McKissick, Administrator Proprietary Capacity: 24

Dogwood Plantation #2 196 Knight Drive Saltillo, Mississippi 38866 Phone: 662-869-7009 Fax: 662-869-1016 James B. Shannon IV, Licensee Greg K. McKissick, Administrator Proprietary Capacity: 24

Dogwood Plantation #3 196-A Knight Drive Saltillo, Mississippi 38866 Phone: 662-869-7009 Fax: 662-869-1016 James B. Shannon IV, Licensee Greg K. McKissick, Administrator Proprietary Capacity: 24 Increased from 17 beds

Family Estates Personal Care Home 2847 Highway 178 East Tupelo, Mississippi 38804 Phone: 662-841-0102 Anna L. Yancey, Licensee & Administrator Non-Profit Capacity: 10 Mitchell Center Personal Care Home 2800 West Main Street Tupelo, Mississippi 38801 Phone: 662-842-8555 Fax: 662-841-9516 Steve McAllily, Licensee Jeff Smith, Administrator Non-Profit Capacity: 60 Ri verbi rch Resi dence 2554 Main Street P.O. Box 159 Plantersville, Mississippi 38862 Phone: 662-844-3451 Fax: 662-844-3935 Robert J. Lemmons, Licensee & Admi ni strator Propri etary Capacity: 15 Decreased from 24 beds 4/01/01 Rosewood Personal Care Home 2441 McCullough Blvd. Belden, Mississippi 38826 Phone: 662-842-7343 Fax: 662-680-4700 Marilyn B. Hicks, Licensee & Administrator Propri etary Capacity: 75 Samaritan Garden Personal Care Home 2603 South Gloster Street Tupelo, Mississippi 38804 Phone: 662-566-9974 Fax: 662-566-9921 George R. Pulliman, Licensee Lisa L. Pulliman, Administrator Public Capacity: 30 Sanders Personal Care Home 2895 Highway 178 Tupelo, Mississippi 38804 Phone: 662-844-3888 Fax: 662-960-6353 Sharon Sanders, Li censee & Admini strator Propri etary Capacity: 10

Did not renew license

Leflore County

Indywood Glen 1416 Erie Street Greenwood, Mississippi 38930 Phone: 662-455-3878 Fax: 662-455-6171 Elea Grimmett, Licensee & Administrator Proprietary Capacity: 38

Lincoln County

Haven Hall Personal Care Home 101 Mills Street Brookhaven, Mississippi 39601 Phone: 601-833-5608 Fax: 601-833-5285 Richard T. Daspit, Sr., Licensee Joseph M. Cokely, Administrator Non-profit Capacity: 15 Decreased from 23 beds

New Dawn Retirement Center 3987 Silverton Trial SE Ruth, Mississippi 39662 Phone: 662-823-4020 Elaine Davis, Licensee & Administrator Proprietary Capacity: 8 Increased from 7 beds

Sereni ty Personal Care Home 1519 East Lincoln Road SE Brookhaven, Mississippi 39601 Phone: 601-833-5072 Fax: 601-833-6183 Carolyn A. Crump, Licensee & Administrator Proprietary Capacity: 9 Shady Oaks Personal Care Home 617 North Whitworth Avenue Brookhaven, Mississippi 39601 Phone: 601-835-1366 Bobbie D. Boyd, Licensee & Administrator Proprietary Capacity: 10 Decreased from 13 beds

Lowndes County

Cherubs Personal Care Home 289 Sanders Mill Road Steens, Mississippi 39766 Phone: 662-356-4227 Vera Taylor, Licensee & Administrator Public Capacity: 10

Collegeview Personal Care Home 1323 College Street Columbus, Mississippi 39701 Phone: 662-327-9463 Fax: 662-327-1419 Carolyn P. Reed, Licensee Administrator Proprietary Capacity: 6

Gol den Age Care Home 2566 Trinity Road Crawford, Mississippi 39743 Phone: 662-327-5591 Silva Graber, Licensee & Administrator Proprietary Capacity: 9

Home Place-The Arrington (Formerly The Arrington) 234 Windsor Blvd. P. 0. Box 9033 Columbus, Mississippi 39702 Phone: 662-241-0001 Denny Nooner, Licensee Ann Lawrence, Administrator Proprietary Capacity: 42 Increased to 55 beds 4/01/02 Homeplace of Columbus
(Formerly Dale's Homeplace of Columbus)
2082 Yorkville Road East
Columbus, Mississippi 39702
Phone: 662-329-2772
Fax: 662-329-2889
Denny Nooner, Jr., Licensee
Carol Banks, Administrator
Proprietary
Capacity: 60
Lakewood Personal Care
641 Pennington Lake Road
Columbus, Mississippi 39705
Phone: 662-329-5227

Harvey Dowdle, Licensee Betty Dowdle Administrator Proprietary Capacity: 7

Newell Personal Care (Formerly Best Quality Care) 200 Molly Lane Columbus, Mississippi 39701 Phone: 662-328-4214 Sharon Newell, Licensee & Administrator Proprietary Capacity: 16 Decreased from 18 beds 4/01/01

Trinity Personal Care Center 250 Airline Road Columbus, Mississippi 39702 Phone: 662-327-6795 Steve L. McAlilly, Licensee Mike Mahan, Administrator Non-Profit Capacity: 62

Madi son County

Chateau Ridgel and Retirement Residence 745 South Pear Orchard Road Ridgel and, Mississippi 39157 Phone: 601-956-1331 William E. Colson, Licensee Earl Kessler, Administrator Proprietary Capacity: 45 Christian Care Assisted Living Center 399 Cauthen Street Canton, Mississippi 39046 Phone: 601-859-8414 Fax: 601-981-4233 Mail: 4772 Village Drive Jackson, Mississippi 39201 Gladys F. Johnson, Ph. D. Licensee & Administrator Non-Profit Capacity: 31

Highland Home 638 Highland Colony Parkway Ridgeland, Mississippi 39157 Phone: 601-853-0515 Bobby L. Beebe, Licensee Robert D. Stiler, Jr, Administrator Proprietary Capacity: 32 Closed

Old Ladies Home 7521 Old Canton Road Madison, Mississippi 39110 Phone: 601-856-1085 Mrs. Charles Sours, Licensee J. Anne Thompson, Administrator Proprietary Capacity: 20

The Orchard Personal Care Home 600 South Pear Orchard Road Ridgel and, Mississippi 39157 Phone: 601-856-2205 Fax: 601-856-8905 W. Thad McLaurin, Licensee Sandra Garvin, Administrator Proprietary Capacity: 61

Ridgel and Point Assisted Living 410 Orchard Park Ridgel and, Mississippi 39157 Phone: 601-957-0727 Fax: 601-957-0756 Daniel R. Baty, Licensee Debbie Gooch, Administrator Public Capacity: 100 St. Catherine's Village/Campbell Cove 200 Dominican Drive Madison, Mississippi 39110 Phone: 601-856-0100 Fax: 601-856-0109 Sister Mary Dorothea Sondgeroth, Li censee Mary Margaret Judy, Administrator Non-Profit Capaci ty: 36 St. Catherine's Village/Marian Hall 200 Dominican Drive Madison, Mississippi 39110 Phone: 601-856-0100 Fax: 601-856-0109 Sister Mary Dorothea Sondgeroth, Li censee Mary Margaret Judy, Administrator Non-profit Capacity: 60 Seasons 1421 East Peace Street Canton, Mississippi 39046 Phone: 601-855-5760 Fax: 601-855-5781 Tina Pierce, Licensee & Admini strator Non-profit Capacity: 34 Towne Center Personal Care Div. 450 Towne Center Blvd Ridgel and, Mississippi 39157 Phone: 601-898-1052 Fax: 601-898-4320 John Fletcher, Licensee & Administrator Non-profit Capacity: 20 Closed 4/01/01 Marion County

Bar-Sel Personal Care Home 608 Branton Avenue Columbia, Mississippi 39429 Phone: 601-736-7355 Jo Selman, Licensee & Administrator Non-Profit Capacity: 11 Sandy Hook Estate, Inc. 1403 Highway 35 South Sandy Hook, Mississippi 39478 Phone: 601-731-2273 Fax 601-736-0944 Yvonne R. Fortenberry, Licensee Proprietary Capacity: 14

Star B. Rest Personal Care Home
101 Ward Loop
Col umbia, Mississippi 39429
Phone: 601-736-3262
Fax: 601-736-0407
Jimmie D. Breakfield, Licensee &
 Administrator
Proprietary
Capacity: 23

Marshall County

Christopher's Personal Care Home 885 Highway 178 East Holly Springs, Mississippi 38635 Phone: 662-551-1122 Fax: 662-551-1635 Daniel C. Houck, Licensee Gail M. Houck, Administrator Proprietary Capacity: 46

Monroe County

Beverly Heal thcare Amory 1215 Earl Frye Drive Amory, Mississippi 38821 Phone: 662-256-9344 Fax: 662-256-9991 Bill Floyd, Licensee Colin K. Faulkner, Administrator Proprietary Capacity: 20 Increased from 10 beds Closed Garden Suites Assisted Living 400 South Chestnut Street Aberdeen, Mississippi 39730 Phone: 662-369-2455 Fax: 662-369-7998 Tom Allmond, Licensee & Administrator Non-Profit Capacity: 22 Increased from 19 beds 1/02/01 Magnolia Plantation 203 South Main Street Amory, Mississippi 38821 Phone: 662-256-9573 Bonita Sue Brown, Licensee & Admi ni strator Non-profit Capacity: 10 CI osed Monroe County Rest Home 50051 County Home Road Aberdeen, Mississippi 39730 Phone: 662-369-4485 Barbara E. Mabry, Licensee & Admi ni strator Public Leased Capacity: 12 Oak Tree Plantation 60139 Cotton Gin Port Road Amory, Mississippi 38821 Phone: 662-256-8406 Ben Wright, Licensee Judith L. Sanders, Administrator Propri etary Capacity: 34 Pillars of Aberdeen 502 Jackson Street Aberdeen, Mississippi 39730 Phone: 662-369-3000 Fax: 662-369-3518 John W. Jamison, III, Licensee Carolyn Kolb, Administrator Propri etary Capacity: 73

Li censed 4/24/00

Neshoba County

Neshoba County Nursing Home Personal Care 1001 Holland Avenue Philadelphia, Mississippi 39350 Phone: 601-663-1200 Fax: 601-663-1497 Marvin Page, Licensee Lawrence C. Graeber, Administrator Public Capacity: 2

Newton County

Magnolia Regional Personal Care Home 606 East Jackson Road Union, Mississippi 39365 Phone: 601-774-9961 Hilda Brantely, Licensee & Administrator Proprietary Capacity: 14 Magnolia South Personal Care Home

19740 Hi ghway 489 Uni on, Mi ssi ssi ppi 39365 Phone: 601-774-9330 Hi I da Brantley, Li censee & Admi ni strator Propri etary Capaci ty: 18

Woodl and Court Personal Care 260 Northside Drive P. 0. Box 949 Newton, Mississippi 39345 Phone: 601-683-2330 Fax: 601-683-3043 Paulette Butler, MD, Licensee & Administrator Proprietary Capacity: 24

Noxubee County

Brooksville Assisted Living Home 355 North Pine Street Brooksville, Mississippi 39739 Phone: 662-738-4866 Fax: 662-738-4966 Roger Boehs, Licensee Earl Toews, Administrator Proprietary Capacity: 10 Licensed 10/11/01

El derl y Care Center, Inc. 1016 Magnol i a Dri ve Macon, Mississippi 39341 Phone: 662-726-2630 Fax: 662-726-2229 Carol Pruitt, Licensee & Administrator Proprietary Capacity: 15

Oktibbeha County

Cantrell's Personal Care Home 1279 Highway 12 West Starkville, Mississippi 39759 Phone: 662-323-5948 Vicki Cantrell, Licensee & Administrator Proprietary Capacity: 15

O'Brian's Personal Care Home 1357 Old West Point Road Starkville, Mississippi 39759 Phone: 662-323-1571 Fax: 662-323-6803 Betty O'Brian, Licensee & Administrator Proprietary Capacity: 12

O'Brian Personal Care Home East 1587 Old Highway 82 East Starkeville, Mississippi 39579 Phone: 662-323-5876 Fax: 662-323-6803 Betty O'Brian, Licensee George O'Brian, Sr., Administrator Proprietary Capacity: 22 Scribners Personal Care Home 114 North Montgomery Street Starkville, Mississippi 39759 Phone: 662-323-4617 Annie Laura Morgan, Licensee Betty Lyle, Administrator Proprietary Capacity: 18

TLC Personal Care Home #1 1648 Red Holly Starkville, Mississippi 39759 Phone: 662-323-1736 Gloria Marsh, Licensee & Administrator Proprietary Capacity: 10 Closed

TLC Personal Care Home #2 1648 Red Holly Street Starkville, Mississippi 39759 Phone: 662-323-1736 Gloria Marsh, Licensee & Administrator Proprietary Capacity: 8 Closed

Panola County

Fairfield of Batesville 640 Keating Road P.O. Box 1632 Batesville, Mississippi 38606 Phone: 662-563-2345 Fax: 662-563-5678 John F. Phillips, Licensee Sandra B. Cobb, Administrator Proprietary Capacity: 32

Pearl River County

Magnolia Personal Care Home 174 Cliff Mitchell Road Picayune, Mississippi 39466 Phone: 601-798-4007 Fax: 601-798-9306 James H. Alison, Licensee & Administrator Proprietary Capacity: 78 New Country Living Personal Care Home 258 George Ford Road Carriere, Mississippi 39426 Phone: 601-798-5673 Fax: 601-749-9018 Marion Carolyn Fletcher, Licensee & Administrator Propri etary Capacity: 14 Our Place Personal Care Home 27 Alsobrooks Road Pi cayune, Mi ssi ssi ppi 39466 Phone: 601-799-3303 Carolyn Blythe, Licensee & Administrator Propri etary Capacity: 12 Our Place II 2501 Highway 43S Picayune, Mississippi 39466 Phone: 601-749-9596 Edward V. Cooper, Licensee Suzanne Cooper, Administrator Propri etary Capacity: 9 Shady Oaks of Carriere 83 White Chapel Road Carriere, Mississippi 39426 Phone: 601-798-0207 Frank Duncan, Li censee & Administrator Propri etary Capacity: 11 Southern Pines Assisted Care 340 Sycamore Road Carriere, Mississippi 39426 Phone: 601-798-9969 Fax: 601-798-2259 Betty Fletcher, Administrator

Propri etary

Capacity: 20

Perry County

Friend's Personal Care Home 367 Corinth Church Road Petal, Mississippi 39465 Phone: 601-545-9545 Robert Lee Friend, Licensee & Administrator Proprietary Capacity: 10

Pike County

Aston Court Retirement Community 222 Aston Avenue McComb, Mississippi 39648 Phone: 601-249-0023 Fax: 601-249-3106 Ronald H. Lock, Licensee Staci Ann Lock Hamilton, Administrator Proprietary Capacity: 50

Beverly Heal thcare Southwest Personal Care 415 Marian Avenue McComb, Mississippi 39648 Phone: 601-684-8700 Fax: 601-249-2982 James C. Landers, Licensee Johnnie Walters, Jr., Administrator Proprietary Capacity: 10 Decreased from 20 beds

Camellia Estates 1714 White Street McComb, Mississippi 39648 Phone: 601-250-0066 Fax: 601-250-0640 Bobby L. Beebe, Jr., Licensee Jayne Robinson, Administrator Proprietary Capacity: 48

Pontotoc County

Church Street Personal Care Home 407 Church Street Pontotoc, Mississippi 38863 Phone: 662-488-0443 Beth Mapp, Licensee & Administrator Proprietary Capacity: 14

Heritage House Wing Care 127 West Oxford Street Pontotoc, Mississippi 38863 Phone: 662-489-8700 Fax: 662-489-0074 Dale Wing, Licensee Valerie Wing, Administrator Proprietary Capacity: 10

Windham House Inc. Main Unit 36 Elm Lane Ecru, Mississippi 38841 Phone 662-489-6462 Fax: 662-489-6491 Betty S. Windham, R.N., Licensee & Administrator Proprietary Capacity: 40

Prentiss County

The Landmark Community Personal Care Home 701 West Church Street Booneville, Mississippi 38829 Phone: 662-728-3539 Travis W. Childers, Licensee Proprietary Capacity: 40

Magnolia Bend Personal Care Home 1101 West Chambers Drive Booneville, Mississippi 38829 Phone: 662-728-5395 Rita Jones, Licensee & Administrator Proprietary Capacity: 18 Decreased from 23 beds

Rankin County

Brandon Court (Formerly Brandon Living Center Personal Care) 100 Burnham Road Brandon, Mississippi 39042 Phone: 601-664-2259 Fax: 601-664-2260 Bobby L. Beebe, Jr., Licensee Becky Huff, Administrator Propri etary Capacity: 6 Briar Hill Rest Home 1201 Gunter Road Florence, Mississippi 39073 Phone: 601-939-6371 Fax: 601-939-9996 Barbara M. Bridges, Licensee & Admini strator Propri etary Capaci ty: 4 Heritage House of Castlewoods

140 Castlewoods Blvd. Brandon, Mississippi 39047 Phone: 601-919-1208 Fax: 601-919-1174 L. Rodney Chamblee, Licensee Michael L. Lalo, Adminstrator Proprietary Capacity: 100

O'McDougle's Love & Care Home 319 North Avenue Pelahatachie, Mississippi 39145 Phone: 601-854-7925 Fax: 601-362-2207 Charlene M. Brown, Licensee & Administrator Proprietary Capacity: 11

Peach Tree Village 6100 Old Brandon Road Brandon, Mississippi 39042 Phone: 601-933-1100 Fax: 601-933-1113 Robert Goddard, Licensee Mary Kim Smith, Administrator Proprietary Capacity: 71

Simpson County

Bryant's Residential Care Facility 1310 Highway 541 South Magee, Mississippi 39111 Phone: 601-849-6160 Yvonne Bryant, Licensee & Administrator Non-Profit Capacity: 21

The Castin Home 219 Bass Road Florence, Mississippi 39073 Phone: 601-845-8836 Maye Necaise, Licensee & Administrator Public Capacity: 15

Chateau Ray Personal Care Home 219 Bass Road Florence, Mississippi 39073 Phone: 601-845-8836 Maye Necaise, Licensee & Administrator Proprietary Capacity: 14

Sunflower County

Beverly Healthcare Ruleville 800 Stansel Drive Ruleville, Mississippi 38771 Phone: 662-756-4361 Fax: 662-756-2788 David Devereaux, Licensee Kathy Hopkins, Administrator Proprietary Capacity: 11

Indywood Personal Care Home 541 Dorsett Drive Indianola, Mississippi 38751 Phone: 662-887-3005 Fax: 662-887-3057 Eleta Grimmett, Licensee & Administrator Proprietary Capacity: 27 Decreased from 28 beds 4/01/02

Stone County

The Pines in Wiggins 918 Parkway Drive Wiggins, Mississippi 39577 Phone: 601-928-5665 Jack D. Rice, Licensee Mark Smith, Administrator Proprietary Capacity: 7 Licensed 1/29/01

Tippah County

Beverly Heal thcare Ripley 101 Cunningham Drive Ripley, Mississippi 38863 Phone: 662-837-3011 Fax: 662-837-0230 David Devereaux, Licensee John David Seay, Jr., Administrator Proprietary Capacity: 20

Ti shomi ngo County

Carrington House 1670 White House Road Luka, Mississippi 38852 Phone: 662-423-3307 Fax: 662-423-3308 Beverly Ann Vatalaro, Licensee & Administrator Proprietary Capacity: 7 Licensed 4/01/01

Southern Magnolia Estates 1308 North Pearl Street Luka, Mississippi 38852 Phone: 662-424-0023 Fax: 662-424-0199 Trev Clark, Licensee & Administrator Proprietary Capacity: 31 Decreased from 34 beds Southern Magnolia Estates, II 1308 North Pearl Street Iuka, Mississippi 38852 Phone: 662-424-0023 Fax: 662-424-0199 Trev Clark, Licensee & Administrator Proprietary Capacity: 18 Licensed 11/2001

Ti shomi ngo Communi ty Living Center 1410 West Quitman Street P.O. Box 562 Iuka, Mississippi 38852 Phone: 662-423-3422 Fax: 662-423-5259 Douglas M. Wright, Jr., Licensee Debra C. Sullivan, Administrator Proprietary Capacity: 35

Union County

Green Oak Manor 600 Highway 30 West New Albany, Mississippi 38652 Phone: 662-534-5602 Fax: 662-534-3050 Gena Vail, Licensee & Administrator Proprietary Capacity: 12

Haven Hill 867 Country Road 115 New Albany, Mississippi 38652 Phone: 662-534-8443 Fax: 662-534-6356 Cindy Mitchell, Licensee & Administrator Proprietary Capacity: 12

The Magnolia Place, Inc. 1515 CR 337 New Albany, Mississippi 38652 Phone: 662-534-0046 Mike Powell, Licensee Brenda Powell, Administrator Proprietary Capacity: 39 Sunshine Inn 1645 Highway 178 Myrtle, Mississippi 38650 Phone: 662-988-3959 Fax: 662-988-3989 Vicki Smith, Licensee & Adminstrator Proprietary Capacity: 16

Walthall County

Billdora Personal Care Home 314 Enochs Street Tylertown, Mississippi 39667 Phone: 601-876-2173 Fax: 601-876-4904 C. Bruce Kelly, Licensee Cynthia B. Kelly, Administrator Proprietary Capacity: 4 Closed

Warren County

Bel mont Gardens 3201 Wisconsin Avenue Vicksburg, Mississippi 39180 Phone: 601-636-8006 Fax: 601-636-0953 Joe M. Ross, Jr., MD, Licensee & Administrator Proprietary Capacity: 25

Bel mont Place 1002 Bel mont Street Vicksburg, Mississippi 39180 Phone: 601-636-3004 Fax: 601-636-0953 Joe M. Ross, MD, Licensee Tracy Beers, Administrator Proprietary Capacity: 7 Heritage House Assisted Living Center 3101 Wisconsin Avenue P. 0. Box 820485 Vicksburg, Mississippi 39182 Phone: 601-638-1514 Fax: 601-638-8738 Royce Delaney, Licensee Robert Greer, Administrator Proprietary Capacity: 41

Washington County

Greenville Residential Care Center 2524 East Alexander Greenville, Mississippi 38703 Phone: 662-335-5150 Fax: 662-33506328 Jeffery Livingston, Licensee Patricia Hankins, Administrator Proprietary Capacity: 100 Licensed 4/01/01

Magnolia Gardens of Greenville 1644 South Colorado Street Greenville, Mississippi 38703 Phone: 662-335-9699 Fax: 662-335-9693 Bobby BeeBe, Jr., Licensee Hardy Mitchell, Administrator Proprietary Capacity: 48

Wellington Place of Greenville 1880 Fairgrounds Road Greenville, Mississippi 38703 Phone: 662-334-4646 Fax: 662-334-4691 William J. Stout, Jr., Licensee Shelia Wilson, Administrator Proprietary Capacity: 55

Wayne County

Azalea Place 915 Azalea Drive Waynesboro, Mississippi 39367 Phone: 601-735-4806 Fax: 601-735-5180 Stan Trigg, Licensee & Administrator Proprietary Capacity: 6 Brookwood Villa Personal Care Home 915 Wayne Street

915 Wayne Street Waynesboro, Mississippi 39367 Phone: 601-735-0264 Sherry Busby, Licensee & Administrator Proprietary Capacity: 24

Personal Care Retirement Home 1034 Azalea Drive Waynesboro, Mississippi 39367 Phone: 601-735-9245 Audra Newburn, Licensee & Administrator Proprietary Capacity: 11

Pine View Health Care Center 1304 Walnut Street Waynesboro, Mississippi 39367 Phone: 601-735-9025 Fax: 601-735-0813 Scott Bell, Licensee Joan V. Stanford, Administrator Proprietary Capacity: 3 Decreased from 4 beds

Soul angi ana Pl ace 1503 Azal ea Dri ve Waynesboro, Mi ssi ssi ppi 39367 Phone: 601-735-4806 Fax: 601-735-5180 Robert Stan Tri gg, Li censee & Admi ni strator Propri etary Capaci ty: 10 Southern Living Special Care 1504 Azalea Drive Waynesboro, Mississippi 39367 Phone: 601-735-4806 Fax: 601-735-5180 Stan Trigg, Licensee & Admi ni strator Propri etary Capacity: 6 Southern Plantation Personal Care Home 225 Carrson Road Buckatunna, Mississippi 39322 Phone: 601-648-9248 Fax: 601-648-2824 Fred Carr, Administrator Propri etary Capacity: 8 Total Care of Waynesboro 1502 Azalea Drive Waynesboro, Mississippi 39367 Phone: 601-735-4806 Fax: 601-735-5180 Stan Trigg, Licensee & Admi ni strator Propri etary Capacity: 10 Increased from 8 beds 4/01/01

Webster County

Beverly Eupora Personal Care 200 Walnut Avenue Eupora, Mississippi 39744 Phone: 662-258-8293 Fax: 662-258-2345 James Landers, Licensee Gerald Gary, Administrator Proprietary Capacity: 1 Decreased from 11 beds

Vicker's Personal Care Home Route 2, Box 695A Mathiston, Mississippi 39753 Phone: 662-263-4685 Dawn Vickers, Licensee & Administrator Proprietary Capacity: 13

Winston County

Community Care Inn 569 East Main Street Louisville, Mississippi 39339 Phone: 662-773-8672 Frank S. Parker, Licensee Frankie Johns, Administrator Proprietary Capacity: 7 Closed 12/31/01

JRS Senior Adult Care Center 803 West Main Street Louisville, Mississippi 39339 Phone: 662-773-8750 James R. Wilson, Licensee & Administrator Proprietary Capacity: 9

K & M Serenity House 302 South Jones Avenue Louisville, Mississippi 39339 Phone: 662-773-6107 Safronia Knowles, Licensee & Administrator Non-Profit Capacity 9

Yalobusha County

Yalobusha County Assisted Living Center 630 South Main Street Water Valley, Mississippi 38965 Phone: 662-473-1411 Fax: 662-473-4922 Smiley Arrington, Licensee Chris Wall, Administrator Public Capacity: 2